# HOW TO LEARN ALMOST ANYTHING 18 HOURS

Shortcuts and strategies for learning new skills fast

## TANSEL ALI

#### CHAPTER (

## INTRODUCTION

"Nothing is impossible—the word itself says "I'm possible"! —Audrey Hepburn

TIME IS PERHAPS the most precious thing we possess. We only have it once, it's not renewable and we could all use it better. We can be so entrenched in our daily lives that, in spite of our desires, we can't seem to find the time to better ourselves, pursue our hobbies and participate in activities we love. I frequently hear people say they wish they could learn a language, play a musical instrument or even hang out with their family more----if only they had the time. But then time passes, and nothing changes. We need to remind ourselves, as many philosophies and religions espouse, that all we have is *now. How to Learn (Almost) Anything in 48 Hours* gives you new skills to learn things that you never thought possible, and to make sure your time is used effectively.

Today at the touch of a few buttons we have access to far more information than we could ever need. We're not just bombarded with information from online but from schools,

1

universities, short courses, seminars, workshops and conferences. Unfortunately, our brains are often unable to cope with the relentless volume of data from multiple sources day after day. Information overload is a real problem and can cause anxiety and stress. The knock-on effects of stress may mean increased forgetfulness, and reduced confidence, self-esteem and productivity. Learning should be exciting and fun and *never* frightening. With that in mind, this book is a deliberate, conscious disruption to traditional learning methods, especially that of rote learning.

Studying memory has made me appreciate that the brain is far more amazing than most of us realise. The idea for *How* to Learn (Almost) Anything in 48 Hours came about after I memorised two Yellow Pages phone books in only twenty-four days. I reasoned that the techniques and strategies that helped me do that could be used by everyone to learn faster and better, and the memory techniques explained here apply to all forms of information-based learning.

No matter what your school grades, class, culture or environment indicate, I believe you can learn anything you want to. Nothing is too difficult. People who have learned these memory techniques have gone on to learn languages in record time, memorise books, shine as elite athletes, dazzle as public speakers, and become outstanding leaders and people of influence such as inventor and entrepreneur Elon Musk and basketball star LeBron James. You do not require a degree or need to have blitzed special exams to have this knowledge. You just need your imagination and the will to try.

#### INTRODUCTION

## KEY POINTS

- Make the most of now. Don't delay starting something. There is only now.
- Think about your personal goals and how you would like to lead your life.
- Your mind is amazing, therefore you have the ability to be amazing.
- Do not be afraid to fail. I'm writing this book *because* I've failed countless times.
- Don't give up. Muhammad Ali was once asked how many sit-ups he could do. He replied that he only started counting once he started to hurt. Pushing through that difficult part will lead to success.

## .

## HOW IT WORKS

'The secret of getting ahead is getting started.' —Mark Twain

#### DID AON KUOMS

New brain connections are created every time you form a memory.



#### CHAPTER 2

## MEMORY PRINCIPLES

IN RECENT YEARS there has been an explosion of interest in all matters to do with the brain, as seen in the popularity of brain apps, books and games, and topics such as plasticity and general brain health gaining greater currency. This book helps you adopt newer, faster, more effective forms of learning, which also means training your brain to think and act in new ways.

#### Imagination is the key

For generations rote learning has been our principal way of remembering things, with repetition the sole focus of our memorisation. A more effective way of remembering, though, is to use our imagination. Rather than repeat information over and over again we can create highly imaginative visual stories to connect with what is to be remembered. Aside from being fun, remembering made-up stories engages our brain in many more ways than traditional memorisation. Words

7

are processed on one side of the brain, images on the other. Repeating words is ineffective, but creating images from those words is incredibly strong.

Consider how often people go back to reread sentences in books because they felt they missed something or could have understood something better. It happens a lot. Contrast that with people watching a movie and how many would rewind every few minutes to make sure they don't miss anything. I'm guessing there would be none. This is because the movie visually engages us; we see body language, environments, we feel emotion, we experience being in the moment, we are one with the movie. Reading text is different. There needs to be an 'encoding' process that transforms the text into images for us to truly understand-we need to create the experience. This doesn't mean that watching something is better than reading. It just means that using visual processes to trigger your imagination helps us remember better. Reading text can also trigger the imagination far beyond what we see on a movie screen. It is the use of imagination that will give you a better mind and memory to learn faster and better.

Memory foundation: the building blocks to a better memory

Before learning memory techniques, it is essential to build a foundation for your memory. Having a foundation gives you the basics to remember and learn anything. Without it you will not learn as effectively and will need to keep going back to review your work. Interestingly, the two major principles discussed in this chapter build both memory foundation skills and creativity; they work hand in hand, complementing each other in the memory process.

#### **SMASHIN SCOPE**

One of the greatest learning methods I've come across in my many years as a memory trainer is called SMASHIN SCOPE. It was devised by British learning entrepreneur Tony Buzan, who also created mind mapping (more of that later), and his colleague Vanda North. It's an acronym that details how we can use our brain to greatly enhance our visual perception. These twelve principles not only help us remember better, they help us become a more creative and lateral thinker.

Synaesthesia/Senses. This interesting word refers to our senses and sensations. Generally when we picture something it is a static image. If I said 'whiteboard', most people will see in their mind's eye a whiteboard—either mounted on a wall or on castors. Rather than just 'seeing' the image, if we use our other senses we can become further engaged and involved with our subject—think of smell, touch, taste and sound. If you went up to the whiteboard and licked it, what would it taste like? Next time you see static images, use your senses to exercise your mind.

Movement. Movement makes a static image dynamic. Using the whiteboard example, we can now visualise it spinning around, moving from side to side, or even growing legs and walking out of the room. The subject could even be you moving around the object—maybe you're flying around it or vice versa. Movement creates traction in the brain that connects its subject, making it more memorable.

Association. Without association there is no connection. If there is no connection then there is no memory. Visualise a

9

pen next to paper—this is a weak association because there is no physical connection, but if the pen writes on the paper there is a connection. But to make this more exciting and memorable, what if the pen scribbles on the paper, ripping it to shreds? Writing on paper is a very logical and common thing. The shredding story doesn't occur every day so it's more memorable, with the brain saying, 'Wow, what just happened?'

Sexuality/Self. Tony Buzan says we all have a good memory around this topic so let's use it. Maybe what you're trying to remember or visualise resembles a certain body part. There are many ways to use this type of imagery for people so inclined. When I'm working with kids, though, I tell them to visualise themselves as the subject: imagine being the actual whiteboard. How does it feel to have people write on your face all day? Do you get a kick out of it or are you stuck and wishing to be free?

Humour. Something funny can be a huge help with your visualising. This doesn't mean you have to be the funniest person in the room, it means use what's funny to you. When I meet someone called John, for example, I immediately picture him sitting on a toilet. For me that's funny, for others it may not be—but it is memorable. I believe comedians are often super-creative beings because they find ways to communicate a point and to make it entertaining and unique. If you want to exercise your creativity, why not learn more about comedy?

Imagination. When we visualise we usually think of real things in our world. We try and make logical associations with what we are trying to remember: I sat down on the chair; I stopped at the red light; I typed on my laptop. These examples are perfectly normal, but they are not memorable. If we want to have a great memory and become more creative, we need to step outside this logical realm. Instead of just imagining sitting on a chair, how about the chair turning around, jumping and then sitting on you? Your brain sees this image with stunning clarity precisely because it isn't a normal occurrence, and so a stronger mental image is created. Imagination is your friend that can take you to places and help you see things you have never seen or experienced before. As Victor Hugo so vividly put it: 'Imagination is intelligence with an erection.'

Numbers. Sometimes we need a bit of order in our visualisations. Numbers create that order and provide some much needed relief for the logical thinkers among us. Applying numbers that mean something to you to an image can create a much stronger emotional connection to that image. The number 23, for example, reminds me of the great sporting hero Michael Jordan. If I see the number 23 anywhere it reminds me of him and the day my Jordan 5 shoes were stolen while playing interschool football.

Symbolism. As we've heard, a picture is worth a thousand words. Symbols often carry a great deal of information at just a glance. They also help communicate a specific message. What would happen, say, if street signs were written in sentences? You wouldn't have time to read them before another sign appeared, and then another, then *Bang!* you've crashed. Your brain processes images much faster than words, which is exactly how speed reading works.

11

Colour. Creativity loves colour. Used well, colours can help you think and remember very quickly. Instead of visualising a bright red tomato, perhaps see it as a bright blue tomato. That whiteboard might actually be black and blue, not white and silver. All you need to do is visualise the difference, and that will be enough to make it memorable. But you don't always have to choose a different colour to visualise the item. Imagine Uluru in all its beauty against the setting sun, the amazing red rock glowing as you move closer to it. It is mesmerising. If you use the same colour as the thing you're visualising, then accentuate it and bring out that experience in your mind. Try and *feel* the colour if you can.

Order. Creating a sequence of events or stories allows our brain to follow a visual pattern that helps us to remember. Creating these patterns and sequences not only builds creativity, it also assists us in grouping things and storing them safely in our brain. This is where techniques such as the Method of Loci help us connect random objects together (chapter 3).

**P**ositive Images. Happy, positive images make you feel all cosy inside and they do help you remember. Negative images are often as memorable or even more so. When visualising you can use either: the bright red tomato looked so tasty I ate it; the tomato was rotten, but I still ate it—and then I vomited. The brain loves drama and gets attached to it.

**E**xaggeration. Make things much larger than they are in real life so your mind creates an extraordinary image to remember. Visualise a kebab six metres tall waddling down the road with garlic sauce dripping down its sides and crowds of screaming, hungry people running up to it, tripping over themselves from all directions with absolute joy. Unforgettable!

#### How it works

Think of a subject and then apply SMASHIN SCOPE to make it more memorable.

#### A cat

In milliseconds you just visualised a cat. To make the cat more memorable we could colour the cat red (Colour), make it smell like it had farted (Senses), have it jump up on top of you (Movement) to rub that smell on you (Senses). This (hopefully) is not a real-life scenario so in its creation we used imagination, association with the cat and yourself, as well as exaggeration of the narrative. Try not to use your everyday logic when creating stories. Use your imagination to make silly creative stories that will stick in your mind. After all, you are trying to make it memorable!

Make memorable stories from the following pairs of words using SMASHIN SCOPE. Each pair has been divided into examples of concrete nouns, concrete + abstract nouns, and finally both abstract nouns. Concrete nouns already give us a visual of the word, but abstract nouns don't. You'll need to create an image for the abstract noun and connect it back to the other word.

```
cow + strike
toothpaste + hibernation
experience + mediation
```

SMASHIN SCOPE helps integrate the logical part of your brain with the creative to enhance your mental capabilities. It may seem ridiculous to make things humorous or to use different colours, but you're still learning. The more you do these sorts of exercises in your head the more you'll discover what a practical difference they make in the real world. In meetings where you need to solve problems quickly, instead of having one or two ideas, you might now come up with five. Even in sport, instead of having three options to choose from, your mind can now think laterally and consider other scenarios. Often the best people in sport and business are creative and are making the best decisions. This does not have to be an innate thing. It can be learned by using simple tools such as SMASHIN SCOPE.

How long? Once you've done some practising it should take around thirty seconds to create a story using SMASHIN SCOPE. For difficult, non-concrete words, it may take up to one minute.

#### **The Yellow Elephant Memory Model**

My first book was called *The Yellow Elephant*, which also happens to be the name of a memory model I developed. It helps us to solve memory-related problems by following a four-step guide to make something memorable.

#### 1. Abstract

Information, ideas or concepts (without physical form), or things that do not make sense to us are likely to be abstract. This includes languages that we're unfamiliar with and highly specialised forms of learning such as quantum physics. Strings of numbers, words, and even people's names can be abstract. Abstract things are slippery to understand and don't mean anything to us unless an image is created inside our brain.

#### 2. Image

To make things more memorable we need to convert the abstract into an image. We may or may not be able to understand what this abstract thing means, but by making it an image we prepare our mind to understand how to use it at step 3. The word 'creativity', for example, is abstract as it does not conjure up a specific image in our mind. If, however, we use the image of a lightbulb or even that of Albert Einstein then we have converted the abstract nature of the word to an image we both recognise and understand.

#### 3. Association

To complete the memorisation process, we need a story connecting the elements through association. A strong association is made when what you're memorising is physically connected. Earlier I used the example of pen and paper and how when the pen writes on paper, or better yet shreds the paper by pressing too firmly on it, a stronger association is made. The stronger the association, the more memorable it is.

#### 4. Communication

How do you then make this memorable for others? Steps 1 to 3 occur in our own heads but communicating this to others may require some adapting and adjusting. What we create for ourselves may not suit or be appropriate for our audience so we need to consider new ways to craft information that others

can understand, whether it's study notes from class or grand public presentations.

#### How it works

#### **Remembering names**

Names are forgotten because they are abstract in nature. There is no image for our brains to connect and store. So the trick to remembering names is to create the image and make an association.

If you're trying to remember the name Clare, for example, you could picture Clare being eaten by a bear. 'Bear' will trigger the name Clare because of their shared rhyming properties. You may also picture Clare looking like a bear. Or perhaps Clare has lots of hair sprouting from her nose, or claw-like hands! Make this image as graphic as you can. You may even imagine Clare being chased by a bear—but because there is no physical connection or contact between Clare and the bear it weakens the memorisation. So even though there may be an emotional connection to the image, such as Clare's fear of the bear, a physical connection with your images will help you remember better.

#### When listening

Words are extremely powerful and can have deep emotional connections—but only if they're visualised. You can listen to instructions, presentations, or even a friend chatting to you, but if you don't convert what they are saying into images you may miss the importance of the message and increase your likelihood of forgetting. When listening to anything, visualise the images using SMASHIN SCOPE principles to make better stories and you'll remember much more than before.

#### When trying to learn anything new

When you first come across information it needs to be organised and arranged in a way for your brain to make sense of it and create images. Techniques such as mind maps (chapter 3) and drawings help you visualise and order information. Once you have visual order, you can make connecting stories.

### 🔵 KEY POINTS

- Imagination is the key to making anything more memorable.
- Build on foundation memory principles with SMASHIN SCOPE and bring your story to life. You can practise on anything you can visualise.
- The Yellow Elephant Memory Model will help you when you are not sure how to remember something. Break it down by looking at how you can create memorable mental images and link the story.



#### CHAPTER 3

## MEMORY TECHNIQUES

MANY PEOPLE BELIEVE having a great memory is a gift. When I was nineteen, I actually believed I had a 'shocking' memory. I would forget names, directions, what I had just read, and even what people had said to me a minute ago. It was embarrassing; however, I accepted that I had not been born with a great memory – that is, until I stumbled upon memory techniques.

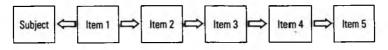
These 'mental activities' made me use my imagination and little did I know how easy it was to improve my memory. Not only that, but I would go on to learn much faster, achieve more, and gain significant confidence in myself to do anything as I got older. Now it is your turn to experience the power of memory techniques.

#### Linking and association

Linking and association is a technique that helps us remember effectively by creating stories using the items we want to remember in a sequential order. It's possible to link and associate any piece of information with another. Many people are unsuccessful in their early attempts to do this, though, because their links and connections are broken along the way to memorisation.

#### How it works

Let's say we had five items to remember. The linking process would look like this:



The first item is connected to the initial subject, and to the second item. Each subsequent item is connected to the one following it in a sequence.

#### How to use

Remembering a list of words:

- 1. shoes
- 2. milk
- 3. postman
- 4. donkey
- 5. blue

Imagine your **shoes** smelling profusely. You decide to take them off, and as you do **milk** starts to pour out! The milk splatters everywhere and somehow splashes into the eye of

the **postman**. The postman is angry, jumps on his **donkey** and starts to chase you. You run for your life and feel yourself getting sick and suddenly you turn **blue**!

To-do list:

- 1. Take the rubbish bin out.
- 2. Buy the newspaper.
- 3. Pick up dry cleaning.
- 4. Work out at the gym.
- 5. Water the plants.

You head out of the house and suddenly the **rubbish bin** flips over and tips itself on top of you. The rubbish is full of **newspapers** that stink like something has died in them. Before you retch you head over to the **dry cleaners** to change into clean clothes. You feel refreshed and pumped, so much so that you're inspired to **workout at the gym**. You drink too much water during your workout and the toilets are out of order so you end up **watering the plants**.

With linking and association the word you are memorising does not have to be exactly the same as how you memorise it. So if I try to remember the word 'kaleidoscope', I might visualise and come up with something that sounds like the first part of the word, such as 'calendar', where 'cal' acts as a trigger to 'kaleidoscope'. My associative story could then be that I looked at my calendar and it was spiralling visually like broken mirrors.

How long? As long as it takes to read the paragraph and connect with the listed words, around one minute.

This book uses many triggers to form associations with words. Since we are using our own imagination everyone's stories and triggers will be different, so feel free to create your own triggers to the exercises in this book.

#### Number rhyme

This is where the numbers rhyme with the words.

How it works

one = gun	six = sticks
two = shoe	seven = heaven
three = tree	eight = gate
four = door	nine = wine
five = hive	ten = pen

#### How to use

Let's say we want to remember the words on the right of the rhyming words. We link the rhyming list with the words to be remembered list.

l. gun: elephant	6. sticks: water
2. shoe: breakfast	7. heaven: towel
3. tree: CD	8. gate: chocolate
4. door: computer	9. wine: tomato
5. hive: TV remote	10. pen: phone

The elephant is shot with a gun. (Luckily it does not die.)

You eat breakfast with your shoe as a spoon.

The tree outside is growing CDs.

The door opens onto a supercomputer.

There is a beehive inside the TV remote.

You throw sticks into the water because you are bored.

As soon as you enter heaven you are given a refresher towel.

The **gate** is made out of **chocolate** and you have to bite your way through to enter.

You shove a whole tomato inside a wine bottle.

You draw smiley faces with your coloured **pen** on a stranger's mobile phone.

#### Recall

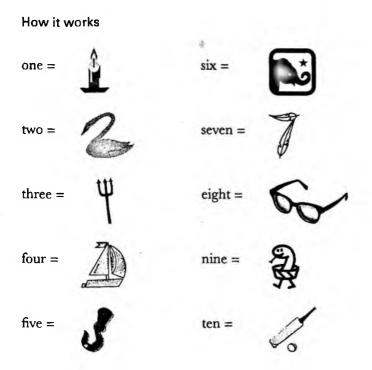
All that's left now is to remember what happened with each of the rhyming numbers to give you the item you had memorised.

l. gun	 6. sticks	
2. shoe	 7. heaven	
3. tree	 8. gate	
4. door	 9. wine	
5. hive	 10. pen	·····

How long? Around ten seconds for each story from the above examples, so a little under two minutes.

#### Number shape

This is just like the number rhyme system but it uses images that look like the number instead of rhyming with it.



#### How to use

Let's say we want to remember the words on the right of the number shape words. We link both the shape list with the words to be remembered list.

1. candlestick	elephant	6. elephant's trunk	water
2. swan	breakfast	7. feathers	towel
3. trident	CD	8. glasses	chocolate
4. boat	computer	9. snake	tomato
5. hook	TV remote	10. bat and ball	phone

#### The candlestick burns the butt of the elephant.

The swan eats poached eggs for breakfast.

At Trident Motors they are giving away free One Direction **CDs**. Your **boat** has a **computer** attached to the end of it for GPS navigation.

You grab your **TV remote** with a **hook** because you just can't be bothered getting up.

The elephant's trunk sprays water all over you at the zoo.

As the **leaves** come down you suddenly notice you are only wearing a **towel**.

Your glasses are drenched in chocolate. (Mmmm, chocolate.)

You feed your pet snake a juicy red tomato.

You hit the **ball with the bat** so hard that it breaks your neighbour's **mobile phone** as they are using it.

#### Recall

All that's left now is to remember what happened with each of the number shape words to give you the item you had memorised.

1. candlestick	 6. elephant's trunk	
2. swan	 7. feathers	
3. trident	 8. glasses	
4. boat	 9. snake	••••••
5. hook	 10. bat and ball	

How long? Around ten seconds for each story from the above examples, so a little under two minutes.

#### Method of Loci

This memory technique creates locations and/or objects in a sequential order to store information. The storage is done through linking and association of the location and item to be memorised. The most important feature of this method is to remember information in sequence order. The number of locations is almost limitless and I have over 300 sequential locations just while walking down the street!

#### How it works

Here is a set of locations that might be in sequential order.

- 1. front door
- 2. bed
- 3. shower
- 4. sink
- 5. cupboard

#### How to use

Lo	cation	Item to be memorised
1.	front door	mobile phone
2.	bed	yoghurt
3.	shower	cucumber
4.	sink	chainsaw
5.	cupboard	tiger

You head towards the **front door** of your house and it turns into a huge **mobile phone**, which you have to swipe through to get inside. You hop into **bed** and you feel something sticky. Oh dear, someone has smothered **yoghurt** all over the bed. You jump into the **shower** and rub **cucumber** all over your body thinking it is soap. You turn the **sink** tap on and it makes a buzzing **chainsaw** noise. You peer deeper into the sink and find a miniature chainsaw inside. You open the **cupboard** to find a live **tiger** all squashed inside, ready to jump out and attack.

#### Recall

All that's left to do now is to remember what happened in each of the locations to give you the item you had memorised.

1.	front door	
2.	bed	
3.	shower	
4.	sink	
5.	cupboard	P:1

How long? Around twenty seconds for each story from the above examples, so a little under two minutes.

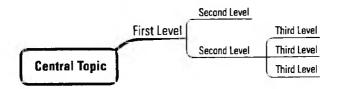
#### Mind mapping

Mind mapping helps you organise information and ideas in a non-linear manner. Its inventor, Tony Buzan, calls it a thinking tool that reflects externally what goes on inside your head. Often when we're thinking, things are not exactly organised. Thoughts are scattered and we need to gather together snippets of information from many places in our brain to understand something. A mind map allows you to create a complete plan all on one page so you can see direct and tangential links for specific topics. Mind maps can be used to make and take study notes, memorise books and even organise weddings! It is also a powerful technique for improved productivity, as demonstrated by the abundance of apps and software available such as iMindMap, XMind, Mindnode, Mindgenius, NovaMind and Mind Manager. But it's not necessary to buy software as they're easy to draw by hand.

#### MEMORY TECHNIQUES

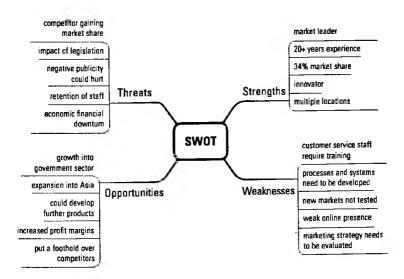
#### How it works

- 1. Take the main topic and put it at the centre of a page.
- 2. Create section headings like thick branches starting at one o'clock and moving clockwise.
- 3. Create subheadings from the section headings.
- 4. Use colour and images throughout to engage the brain.



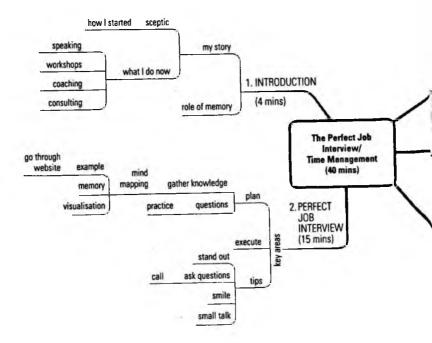
#### SWOT analysis

This mind map has subheadings that create an order of information understood at a glance.

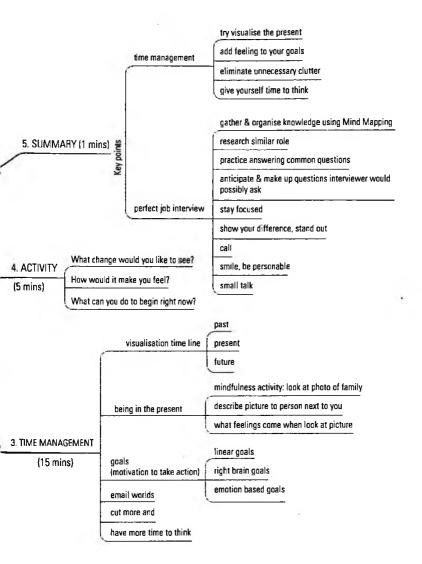


#### Speech preparation

This next mind map is a forty-minute presentation I gave on two topics: the perfect job interview and time management. I also added time estimates to help me prepare more accurately. A mind map can be a great help with visual presentations if you're using software programs such as MS PowerPoint or Keynote.



#### MEMORY TECHNIQUES



#### Speed reading

Imagine completing your reading in hours instead of weeks. Imagine, too, managing your social media and all those emails, reports, assignments and documents with time to spare and a greater understanding of their content. Speed reading truly can be life-changing, and for those who are not natural readers (like me) it can be especially rewarding. Bibliophobia is the fear of books and speed reading cures that fear.

When we were children we were taught to read word by word. This is fine for learning how to read, but as our brain gets better at comprehending basic text we should be able to absorb information in larger chunks rather than individual words. Speed reading uses techniques to encode words into images, enabling faster, more effective reading. Our brain has the ability to group together phrases so that we visualise what's happening rather than reading word by word. Speed reading enables you to absorb information in chunks as you read; it creates better comprehension as you visualise groups of words together in context rather than each word.

#### How it works

#### Using a visual guide

Reading with a finger or some sort of pointing device like a pen along the line helps to reduce the number of times you need to go back to reread. This in turn allows quicker reading.

#### How to use

Run your finger underneath the words as you read as a guide. This tricks your brain into reading more as your eyes will not only follow your guide, but see further along from the guide, forcing you to read faster. The more you practise the less you'll notice your guide because you'll be so involved in the text. The more you're involved, the more you will remember. The more you remember, the better you will comprehend what you read.

#### Image flow

Words are grouped into contextual meanings instead of set chunk sizes. This results in a more consistent and visual flow of reading.

#### How it works

(The quick brown fox) (jumps over) (the lazy dog).

Words are grouped into their meaningful context. This enables the brain to process three phrases rather than reading nine individual words. If one word takes one second to read, then nine words will take nine seconds. But reading three phrases using image flow should take only a second to process each context, which means you will already be reading three times faster.

#### Speed reading exercise

Here is an exercise on how to view images in chunks using image flow. Try visualising the content in brackets before moving along to the next bracket.

#### (Seven Tips) (to Reduce Stress at Work)

(In 2014) (I presented in Iran) (at the International Conference on Memory) (and Stress Management). (Here are seven tips) (on how to reduce stress) (and become a happier worker).

#### 1. (Be aware)

(Most people are oblivious) (to the fact that they are stressed). (Their breathing changes), (heart rate increases) (and even their speech) (is faster than normal). (They can sometimes be a nuisance) (to others without even knowing). (Making a conscious effort) (to take a critical look) (at yourself) (and see if you're stressed) (can help you enormously). (Once you know you're stressed) (you are then able to) (take action) (to reduce that stress).

#### 2. (Take a break)

(Often when stuck) (in front of the computer) (for hours) (things can get quite stressful), (especially if you're on a deadline). (Taking a quick power nap) (or a brisk) (fifteen-minute walk) (from a stressful situation) (can alleviate some stress symptoms).

#### 3. (Be healthy)

(If all we're eating is rubbish), (then we will feel like rubbish). (Eating good food), (exercising) (and avoiding drugs) (all help to reduce stress). (One cool trick I've learned) (from Tony Buzan's book) (*Head Strong*) (is to keep telling yourself) (that 'you are in the process) (of becoming healthy'). (This engages the brain) (in the present) (and helps you to) (take action). (Try it!)

#### 4. (Have a laugh)

(A proven stress destroyer), (laughter can take your mind) (off things causing you stress) (stressors). (Watch some videos), (talk to some funny friends), (crack some jokes), (do whatever it takes) (to give yourself) (a positive experience) (so that you not only) (reduce stress), (you enjoy life).

#### 5. (Learn to say no)

(Here's a big one). (A lot of stresspots I've met) (in office environments) (have made a habit) (of saying yes) (to everything). (Stop it, dammit!) (Now!) (It creates further work), (pushes mental) (and physical boundaries) (and of course), (gives you more stress!) (You will also find) (that saying 'No') (is so liberating). (Know when to say no) (and you will be) (saving yourself).

#### 6. (Socialise)

(I know) (when I was stressed) (the last thing I ever wanted) (to do was meet up) (with people). (But research shows) (that socialising) (is a great form) (of reducing stress). (It takes you away) (from your bubble of life) (into the lives of others). (Suddenly you find yourself) (enjoying company) (and talking about things) (that are exciting) (and interesting), (again taking you away) (from worrying).

#### 7. (Get rid of distractions)

(You wake up) (and first thing in the morning) (you check your emails). (You end up regretting it) (and it affects your mood) (while you're getting ready), (eating breakfast) (and travelling to work). (As soon as you get to work) (you switch your computer on) (and look at more emails). (Aghhh!) (They keep coming throughout the day) (and you just keep checking them). (What a life). (When you check your email) (it creates a world in your head) (full of the content) (in the email). (Some worlds are small), (some are massive), (some irrelevant). (In any case), (there are hundreds of worlds) (out there in your head) (that you are worrying about). (The best plan) (is to clear your head) (of these stories) (by checking your email)

(less often) (and doing them in 'batches'), (as Timothy Ferriss explains) (in his book) (*The 4-Hour Work Week*). (This will help restore) (sanity into your life).

Practise speed reading with a variety of materials to help you build your visual reading skills. It is not the easiest of memory techniques, but it may prove to be the most rewarding.

## KEY POINTS

- Make sure your linking and association connections are not overlapping. Item 1 has no relationship with item 3, and while it may feel natural to assume a connection there, it could make you lose the order of memorisation.
- Visualise your locations and objects in the Method of Loci as much as you can. Having imaginative and visually clear loci is a huge help with recall and retention in long-term memory.
- · Mind maps order your information visually.
- When reading, use your finger as a guide by running it under the words. Doing this will not only help you read faster but also improve your comprehension.

#### **CHAPTER 4**

## ADVANCED MEMONY TECHNIQUES

REMEMBERING NUMBERS CAN be really tricky unless you use a particular technique. Here are several that are incredibly useful.

#### The Major system

This encodes numbers into phonetic sounds based on the letters of the alphabet—but not vowels (including the letter y). The following numbers represent the letters next to it.

0 = s, z, c (ceiling)	5 = 1
1 = t or d	6 = sh, j, dg (hedge), ch (chair), g (George)
2 = n, gn	7 = c, k, ck, ch (chord), g (goat)
3 = m	8 = f, v, ph, gh
4 = r	9 = p or b

#### How it works

Take a pair of digits and make a few small words using the above code. The number 32 can be man, for example, 77 cake, 86 fish and 09 soap.

#### How to use

There are many uses for the Major system, but it's mostly used for remembering a long series of numbers. (NB: You do not need to know the Major system codes off by heart. Just have them close by for reference.)

#### Memorising numbers

To remember this twenty-digit number we would pair up the numbers and then make a story using linking and association.

92573391144768217282

92 (pen) + 57 (leg) + 33 (mummy) + 91 (bat) + 14 (door) + 47 (rock) + 68 (chef) + 21 (net) + 72 (gun) + 82 (fan)

The **pen** writes a large squiggle on my **leg**. When I stand up I see a **mummy** three metres tall holding a **bat**. I run as fast as I can, open a **door** and go inside. There he is – The **Rock** holding eggs, about to bake a fairy cake. He is dressed as a **chef**, wearing a **net** on his head. Then he swaps his net for a large machine **gun**, and his **fan**s watching applaud the action hero.

*How long*? Around two minutes to remember all the digits after reading the above story.

#### ADVANCED MEMORY TECHNIQUES

#### Using Method of Loci

We can also use the Method of Loci to store numbers in pairs for each location.

1.	front door	pen	Someone scribbled on the front door with a red pen.
2.	bed	leg	A leg was sticking out as I sat on my bed.
3.	shower	mummy	You opened the shower curtain to a large scary mummy.
4.	sink	bat	The sink wasn't working so you hit it with a bat.
5.	cupboard	door	You opened the cupboard and found a secret door inside.
6.	television	rock	You watched The Rock wrestling on television.
7.	couch	chef	The chef was cooking some food on your couch.
8.	dishwasher	net	You covered the dishwasher with a net.
9.	fridge	gun	You shot the fridge door handle with a gun to open it.
10.	table	fan	The fan was spinning so fast it sliced through the table.

All that is left to do is to recall the story from each location, which will in turn give you the word associated with the numbers above.

1. front door	•••••	6. television	•••••
2. bed		7. couch	
3. shower		8. dishwashe	r
4. sink		9. fridge	• • • • • • • • • • • • • • • • • • • •
5. cupboard		10. table	

How long? It will take between ten to twenty seconds to make the story (connection) with a location and item to be memorised. So for ten items it's around three minutes.

#### Memorising playing cards

Create an image for each card using the Major system or use the references below.

Number	Spades	Clubs	Hearts	Diamonds
1 = t or d	A = seat	A = cat	A = hat	A = date
2 = n	2 = Sun	2 = cone	2 = hen	2 = den
3 = m	3 = suma	3 = cam	3 = ham	3 = dam
4 = r	4 = sir	4 = car	4 = hair	4 = deer
5 = l	5 = sail	5 = coal	5 = hail	5 = doll
6 = sh, ch, j, dg	6 = sash	6 = cash	6 = hash	6 = DJ
7 = k, g, c, ck	7 = sack	7 = cake	7 = hook	7 = duck
8 = f or v	8 = safe	8 = coffee	8 = hoof	8 = dove
9 = p or b	9 = soap	9 = cap	9 = hoop	9 = tape
10 = s, z	10 = sauce	10 = case	10 = hose	10 = toes
11 = dd, tt, dt, td	J = sated	J = gutted	J = hated	J = dated
1 <b>2</b> = tn, dn	Ω = Satan	Q = kitten	Q = heathen	Q = titan
13 = tm, dm	K = spade	K = club	K = heart	K = diamond

#### Using Method of Loci

Using the Method of Loci here's how to memorise ten random playing cards. Each card is connected to a location for an imaginative story to be made.

			······································
1.	front door	AS	Someone throws a seat at the front door.
2.	bed	7C	Your birthday cake is sitting on your bed.
3.	shower	9H	You slide the shower curtain hoops and get caught.
4.	bathroom sink	KD	The sink isn't working so you hit it with a diamond.
5.	cupboard	5D	You open the cupboard and find an old raggy doll.
6.	television	10S	You clean the television with tomato sauce.
7.	couch	4H	There is dog hair all over your couch.
8.	kitchen sink	OC	You cover the kitchen sink with a fairly large kitten.
9.	fridge	3S	You try to protect your fridge from the suma wrestler but fail.
10.	table	AC	The cat is dancing on the table.

After you've memorised ten playing cards, try doubling that effort to twenty. Ultimately your goal is to memorise fifty-two playing cards in fifty-two locations.

How long? It should take around twenty seconds to create a story with the location and card, so for the ten items it's around three minutes.

#### Dominic system

Created by Dominic O'Brien, World Memory Champion for a record eight times, this technique is similar to the Major system and encodes digits into people and actions. The numbers coded are:

0 = O	5 = E
1 = A	6 = S
2 = B	7 = G
3 = C	8 = H
4 = D	9 = N

#### How it works

Group the digits of numbers to be memorised into pairs. The letters of the first pair of digits creates a person using the initials of their first name and surname. The next pair relates to an action or activity of the person.

#### How to use

Let's memorise this number using the Dominic system.

Number	Initial	First Name	Surname	Action
92	NB	Napoleon	Bonaparte	Fighting in battle
59	EN	Edward	Norton	Acting on stage
33	CC	Charlie	Chaplin	Putting on a large hat
00	00	Ozzy	Osbourne	Screaming his lungs out
15	AE	Albert	Einstein	Writing equations on blackboard
42	DB	Drew	Barrymore	Playing with her dog
68	SH	Stephen	Hawking	Speaking on his machine
21	BA	Ben	Affleck	Combing his hair
72	GB	George	Bush	Reading a book upside down
82	HB	Humphrey	Bogart	Posing

```
92593300154268217282
```

Using the above table, we see that number 92 makes NB with 9 = N and B = 2. From this we can use the initials to create a name. In this case, Napoleon Bonaparte. Since we have a person for the number 92, we can now attribute an action. In this case we have chosen Napoleon Bonaparte fighting in battle. The action element comes in when we are combining numbers together.

- The first two digits are always a person.
- The next two digits are always an action.

Using the Method of Loci to help, you can now use the person/action strategy of the Dominic system:

	Location	Numbers	Associative story
1.	Front door	92 59	Napoleon Bonaparte acting on stage at your front door.
2.	Bed	33 00	Charlie Chaplin screaming his lungs out on your bed.
3.	Shower	15 42	Albert Einstein playing with his dog in the shower.
4.	Bathroom sink	68 21	Stephen Hawking combing his hair in the bathroom sink.
5.	Cupboard	72 82	George Bush posing in your cupboard.

## HOW TO LEARN (ALMOST) ANYTHING IN 48 HOURS

### **KEY POINTS**

- You do not need to know the Major system codes as you start memorising, just have them close by as a reference. Before long you'll know them off by heart.
- When linking numbers make sure you don't mix up the order of the numbers you are trying to remember.
   If you make an incorrect story you will recall incorrect numbers.
- When using the Method of Loci to remember numbers, always attach the story deeply into the location. Remember, physical connection makes for stronger memorisation.
- The Method of Loci is the fastest way to memorise playing cards. Create as many loci as you can so you don't get your stories mixed up by repeatedly using the same location.
- Creating a spreadsheet listing people and their actions is super helpful when using the Dominic system.
- Impress others with these new skills and spread the love.

#### CHAPTER 5

# PLAN, THEN NOT

'The great aim of education is not knowledge but action.'—Herbert Spencer

SO NOW YOU'RE completely across the principles and techniques of memory training. In the following chapters you'll see how to apply them to many different topics and will soon be able to apply them to *any* area of learning you want. In my thirteen years as a memory trainer I haven't met anyone from the ages of four to over ninety—who wasn't able to use these strategies.

Anyone who has an imagination is able to use memory techniques to enhance their memory.

Ah, I hear you saying, it's not that simple. Sure, it requires commitment, but if you're keen to learn more about the world and the millions of wonderful things in it (and out of it) then stick with it for a while. Too often we give up on things before we really get started. New Year's resolutions are a perfect example of this. Don't wait till I January to try new things, but do take some time to plan a strategy and mark your time carefully. There is more than one reason why people fail to achieve their goals.

#### A lack of discipline

According to self-development entrepreneur Brian Tracy, discipline is being able to do what you need to do, when you need to do it, whether you like it or not. Get into the headspace of working towards your goals even at difficult times. Such sacrifices mean not just achieving your resolution, but creating a successful habit.

#### A lack of passion

On New Year's Day (depending on if you're nursing a hangover) anything seems possible. But as the weeks roll on other things happen and what motivation you had is compromised. Before embarking on a new project, create an image of your goal in your head. Write it down. Then hit it with all the feelings that achieving it will give you. If you want to learn a new language or skill, say, visualise how great it would be to speak that language. Write down all the feelings that it will give you and keep adding to it. How would you feel speaking the language when travelling, or for work? The more emotion and feeling you have, the fiercer your pursuit of the goal will be.

#### A lack of focus

Your goals end up being 'too hard'. You've managed initial steps then realised that it's going to take much more energy and effort. At this point you start to feel overwhelmed and you give up. Instead, create a plan with all the steps necessary to complete your goal. Knowing what's needed makes the journey easier.

#### A lack of accountability

Being accountable for your actions increases the chances of reaching your goals. It's easier, too, if there are other people, friends or family, who share the same goal. Search around. If not, are there any clubs or societies you can join? You can let yourself down, but letting others down is much more disappointing.

#### Too busy

People often tell me they 'don't have the time' to do what they want to, and it's true we're busy—possibly working several jobs, looking after children and maybe elderly parents. Plan each day from the night before and rid yourself of time-wasting distractions. Practice the Pomodoro Technique—breaking down tasks into twenty-five minute intervals with a couple of minutes' break in between—for better time management and you'll be surprised. Then work on your goals.

#### Too forgetful

Learning memory techniques is not just about remembering, it's also about creating successful habits of the mind. Visualisation is the key to memory. So try and use your imagination for everything!

#### Caught up in negative thoughts

There may be people out there who do not want you to succeed, but if you start to worry about them then you will likely fail. Instead, focus on the passion you have for achieving this goal to sail through the negativity. It's not easy, but it is oh so rewarding once you get there.

The 'feel' column provides a strong emotional response to the brain that stimulates further action to help you reach your goals quicker. Have a vision using emotion!

#### 4. Action plan

Start the work: read those books, attend those seminars, perhaps get a coach. Whatever it takes to achieve your goal, write it down. This will become your roadmap to success.

#### 5. Habit plan

You have a plan, but you need to create habits for your actions so that when working on your goals, the tasks come to you naturally. That's the point of creating a habit. You might have all the resources and plans at your fingertips, but unless you make it a habit you simply won't do the work.

#### 6. Ongoing support and review

As you work towards your goals, make sure you have someone to check in with from time to time for encouragement and support. Don't try and go it alone.

## Achieving goals: how I memorised the Sydney Yellow Pages in twenty-four days

After nine long years of training, competing and coaching through my business, I decided to quit memory training. It was one of the toughest decisions I had ever made because I just loved what I did, but study, health and family issues needed to take priority at that time. Two weeks after this I received a phone call from a PR company that wanted me, as the Australian Memory Champion, to memorise the

Yellow Pages phone books as part of a marketing campaign for the brand.

My initial reaction was one of disbelief, but after discussions we worked out what I needed to memorise-over 2000 business names and their phone numbers. They gave me some time to think about it and days later I was sitting on the couch with my laptop about to write a 'thanks, but no thanks' email, knowing that this task would further add to the chaos that was my life at the time.

Then suddenly something clicked.

I knew I could memorise a phone book. I knew this was something I could do and I had to prove it to myself. I knew this opportunity had come about because of my hard work in the memory business for so many years, and to say no would have been like turning my back on that work. So I re-did the calculations in my head: if it took thirty seconds to memorise one advertisement, then I should be able to manage 2000 ads in around twenty days. If I went ahead with it, I would have to take time off work, miss some university classes and, hardest of all, go without seeing my then two-year-old son for most of the day. Still, by being super organised and making slight sacrifices, I would achieve something no one else had. I retyped my email---- 'I'll do it'--and pressed send.

The SMART (Sensible, Measurable, Achievable, Relevant, Timely) goals that I learned in management class went out the window. In order to achieve something that had never been done before, I had to create a new plan.

To be honest, I didn't even think, 'What if I can't remember?' or, 'What if I get the numbers wrong?' Somehow I just knew I could do it. I believed in myself, and belief is such a powerful thing. I had twenty-four days before I would be tested in public at a convention and also give several live TV and radio interviews.

At last the A-K and L-Z volumes of Sydney's Yellow Pages arrived (they were much thicker than Melbourne's). I flicked through the pages and wondered on the best strategy to memorise this beast. I needed to ensure I had enough time to test myself and revise, and to have confidently memorised 20,000-plus digits that made up the businesses.

I used SMASHIN SCOPE to picture the name of each business. This was critical. If I didn't have a strong image for each business, then it would be almost impossible to recall its numbers. Then I memorised the numbers using the Major system, decoding phonetic sounds for numbers. So the process was to visualise the advertisement and then link the number of the business to my visualisation. To remember the ad for Bob's Cleaning 9217 7747, for example, I first imagined a person bobbing down and scrubbing the floor as hard as he could. Then I linked it to the number by having cleaner Bob take out his 'pen'(92), write his invoice on his 'dog'(17) with the dog jumping into a 'cake'(77). As the dog jumped into the cake, 'Rocky Balboa'(47) jumped up yelling 'Adriaaaaaan'.

It took a good thirty seconds to do this for each ad. For all you memorisers out there, there were many reasons I did not use the Method of Loci. Firstly, it would have taken longer and I couldn't have memorised the ads in the time I had. Secondly, I didn't have enough locations. Thirdly, as I was going to be tested at *random*, there was no point trying to remember the order, which is the Method of Loci's specialty. Instead, I chose the basic linking strategy and it worked exactly how I wanted it to.

I had also learned from a rookie mistake I made some time earlier on 1116 SEN radio when interviewed by Billy Brownless, Tim Watson and Andy Maher. They got me on the show to talk about memory and gave me a short memory test of ten words. I assumed it would be easy because we memorisers remember hundreds of words in single sittings. I had even picked my favourite location to use. (The Method of Loci is popular with memorisers in competition and one of the most powerful memory techniques there is.) I thought I had it covered. Boy, was I wrong! Of the ten items they tested me on, I only remembered three! Listeners called up the station saying I was a fake and that they had memorised more than me. I also copped it from the presenters who had a good laugh at my expense. From this I learned that you might know sensational memory techniques but if you don't use the right one for the right occasion you'll end up with egg on your face.

That first night of memorisation was very nearly the last. I had memorised for seventy minutes but only got through fifty ads. My wife tested me but the results were disappointing. I didn't know if I should continue, and I had barely even started.

I was in this now though. I had to continue. Fortunately, work gave me two weeks off so I could focus fully on the task at hand. And I was very conscious of how important it was to remain healthy—to drink lots of fluids and eat right, remain positive and pray like crazy!

The next day I did slightly better. The day after that, much better. Consistency was what I was looking for. Once I had gotten into a groove it was almost robotic. I was memorising sixty ads in sixty minutes. Although it doesn't seem like much of an improvement from the first night, my recall was far better. I was memorising sixty ads and going back three more times to re-memorise them; I memorised sixty ads four times and then moved on to the next lot of sixty. I averaged around five hours a day memorising. Some days I did slack off, but the following day I would put in a solid eight hours. The longest day was memorising for ten hours, memorising in five blocks of two hours with a break in between.

Earlier I wrote about the importance of accountability. What helped me get through this challenge was the fact that I tweeted my progress daily, which held me accountable to my followers and friends. My dedication surprised even me, because in memory competitions I rarely memorised for more than ten minutes at a sitting!

That final week my white office table had become yellow, stained from the phone books, and I had a yucky metallic taste in my mouth from turning thousands of pages. By day eighteen I had memorised both books. So I went back to revise the ads all over again to firm up my recall. I had six days to do this. Beginning again, I almost doubled my initial speed—120 ads per hour—with even better recall.

On arriving in Sydney I found myself swamped with television, radio and media interviews. I was tested live on national television and radio, but this time the hard work, strategy, consistency and sacrifices all paid off. I did make a couple of mistakes, it's true, but the client and the PR company were thrilled and it was regarded as a great success.

### 🔿 KEY POINTS

List your goals


We've heard it before, but listing your goals in life can be an eye-opening experience. Writing them down makes them fully conscious, and your brain will love you for it. Put the list on your fridge or desk where you'll regularly see it. The more your goals are in the front of your mind the more progress you'll make.

Remember to feel

Close your eyes and visualise how it would feel to achieve your goals. These feelings are the most important drivers you have. If you don't have an emotional connection to a goal then you're only looking at a set of tasks and to-do lists. Feelings put you in a mental state of accomplishment even before you've accomplished anything.

Begin now

Not tomorrow. Not next week. Now! It could be as simple as picking up the phone and calling someone. Start acting now and you are one step closer to success.



'Time moves in one direction, memory in another.'—William Gibson

USING THESE

TECHNIQUES

#### DID AON KUOMS

In 2015, the fourth most powerful supercomputer in the world took forty minutes to simulate just one second of human brain activity.

#### CHAPTER 6

# EVERYDNY MEMORY

'You never realise what a good memory you have until you try to forget something.'—Franklin P. Jones

ACCORDING TO A March 2015 Australian Bureau of Statistics media release, dementia (including Alzheimer's) is now the nation's second-biggest cause of death after heart disease. It is predicted that by 2050 nearly one million Australians will suffer from some sort of dementia, an alarming statistic particularly as there is no known cure for the disease at this time. It's little wonder then that people are becoming more and more conscious of brain health and are increasingly keen to exercise it every day.

We may not need to be memory champions, memorise books, learn languages in a month or perform amazing memory feats, yet there are so many everyday things we do that are made so much easier by having a better memory.

#### Where did I leave my keys?

A common problem around the world is remembering where we left our keys. It's astonishing that this is such a common thing to forget and we've all done it at least once, but if you keep doing it maybe it's time to fix the problem. Try the following steps to help you always remember where you put your keys.

#### 1. Visualise

Create a vivid image of where you put the keys to help with recall. Since this happens in our heads, we can exaggerate to make that visualisation really stand out. As you put your keys on the table imagine that the keys grow in size and get bigger and bigger!

- Picture your keys getting bigger and bigger.
- Listen to the sound they make as they grow.

#### 2. Associate

Linking our item to be remembered with another item allows us to recall better. Once again, since it is happening in our minds, we can be creative and make that association stand out. As the keys grow to an extraordinary size the table breaks in half, unable to carry the weight of the keys.

- Picture the table breaking in half.
- Imagine the keys becoming heavy enough to break the table.
- Listen to the sound of the table breaking.

#### 3. Recall

Recall can be either conscious or accidental.

Conscious: You remember the association with 'keys breaking the table'. Ah, table!

Accidental: You walk around your house looking for the keys and pass the table. You stop and ask yourself, 'Why did the table break? Oh, the keys broke it.' *Voila!*—You find the keys.

## How to remember you've got everything before leaving the house

As you're about to head out the front door, visualise and associate all that you need to take with you. If you need to take your keys, phone, phone charger, bag and important contract documents for signing, individually link each item to the door. You need to visualise each story as you are about to head out the door.

- As you are about to exit the front door a huge metallic key whacks you in the face.
- 2. Your **phone** is now the size of the door and as it rings it causes the front door to vibrate.
- 3. The phone charger is blocking your exit as you try to leave.
- 4. You trip backwards over your **bag** as you try and head out of the door.
- The front door is made of very thin paper and it needs to be signed, reminding you of the contract.

The front door is only a trigger point to help you remember before you leave the house. Other trigger points might include when you get into your car, or as you put on your shoes.

#### Remembering where you parked your car

We've all forgotten at least once where we've parked, but walking around and around busy multi-storey carparks can be frustrating and embarrassing. If you know how to memorise

#### **EVERYDAY MEMORY**

numbers you can memorise the level number if there is one. If there isn't then find something in your surroundings as a visual connection. Perhaps you parked outside and there are trees about 100 metres away roughly at a one o'clock direction. You can make a story of how trees crashed onto your car at 1 pm. The trick is to find something unique and associate it with your car—but do not involve any other car as it may not be there when you get back!

#### **Remembering shopping lists**

The simplest way to remember shopping lists is to use the memory techniques of linking and association. To remember the list below we need to create an imaginative story connecting one item to the other.

1. soft drink	6. pineapple
2. flour	7. cat food
3. beetroot	8. dishwashing liquid
4. Vegemite	9. fly spray
5. toilet paper	10. chocolate

You walk into the supermarket and you are sprayed with **soft drink** by the staff. Just as you wipe yourself off, someone from the checkout accidently spills **flour** over you. Everyone is watching and you're embarrassed and turn red like a **beetroot**. Of course you know the best cure for embarrassment—a spoonful of **Vegemite** right down the hatch. But the Vegemite must have been way out of date. Your tummy starts grumbling and you run as fast as you can and dive into boxes of **toilet paper**. As you come up for air you feel a large **pineapple** ring around your neck. You take a bite and realise it's actually

#### HOW TO LEARN (ALMOST) ANYTHING IN 48 HOURS

**cat food** you're eating. Now you feel sick again and need to wash your mouth out. You grab the **dishwashing liquid** and give your mouth a good clean. Your mouth is frothing and bubbles are going everywhere so you grab **fly spray** off the shelf to spray the bubbles away. It works and you celebrate by treating yourself to your favourite **chocolate**.

If you need to memorise more than twenty items it's best to use the Method of Loci as your story will get very long and one weak link in the story chain means you could forget everything after the last item you remembered. If, however, you memorise a lot of items and prefer to use linking and association methods, make sure your story is highly visual, imaginative and links physically to the next item.

#### Remembering names

A good way to remember names is to visualise the person first. What's memorable about their appearance? Do they have a big nose? Long hair? Piercings? Exaggerate some feature even if they look remarkably normal otherwise. By doing this we create a strong holding spot for our information to be memorised—in this case the person's name.

This is Bruce.

To make him memorable I picture him with a bald head, wearing colourful running shoes, pants and a footy t-shirt. Now that we have a memorable visual of the man, we need to create a separate visual for the name 'Bruce'. The first thing that comes to my mind is Bruce Lee, the martial arts movie star. I could also use another Bruce, I know, but Bruce Lee makes a more interesting story involving punches, spinning roundhouse kicks and cries of 'Hayaaaa!'

Now for the fun part—creating the story. Visualise the person with colourful running shoes, footy t-shirt and bald head being attacked by Bruce Lee himself yelling 'Hayaaaa!' All that is left to do is to recall the name. Go back to the person you initially created an image for and think about what happened to them. In this example it was being attacked by Bruce Lee. As soon as you recall Bruce Lee it will trigger the name Bruce.

These techniques are also helpful in remembering appointments, your kids' schedules and running errands such as picking up the dry cleaning or dropping off shoes to be repaired.

#### Everyday technology

Technology is great when it helps us live more productive, better lives, but it can also cause headaches. What we presume is making us more advanced could in fact be dragging us behind. Here are some ways to help deal with annoying everyday technology problems that help exercise our minds at the same time.

#### Passwords

We have so many logins these days it's difficult to remember them all, but we do know that using the same password repeatedly is neither secure nor smart. Even so, many websites demand a minimum of eight alphanumeric characters, including capital letters, and some workplaces insist you change your login each month! Memory techniques take the guesswork out of remembering multiple passwords.

What needs to be memorised:

- the password itself
- username
- the website or service you are logging into.

These three items need images that are interconnected. It's no use trying just to remember a password because you may not remember what to use the password for.

Let's say I want to remember an email account login and have these details:

Username: damocraig@yahoo.com Password: sMfxFgjQ Website: Yahoo mail

Damo and Craig are my cats' names so I visualise them and connect them both to Yahoo via association. I visualise my cats in the morning after they've been fed with their victory cry, 'Yahooooo! We have eaten.' (Believe me, if they could speak that's exactly what they'd say.) Next is the password, a jumble of letters in upper and lower case, currently abstract with no meaning to anyone. Using the Yellow Elephant Memory Model we can turn the abstract into images through storytelling:

A small snail (s) goes up a large mountain (M) and as he goes up hears some very strange faint sound effects (fx) coming from a huge fireplace (F) where someone has thrown tiny goji (gj) berries. As soon as the snail picks up the berries the Queen (Q), who happens to be three metres tall, walks in.

#### EVERYDAY MEMORY

Notice how I visualised small and faint images for lowercase letters and large, bold things for upper-case? Remember this trick. Also, be sure you use SMASHIN SCOPE to make your visualisation stand out. All that is left to do is to connect Damo and Craig with the snail story and we have memorised our Yahoo email password. When recalling this information, the first thing we see is the site or service to enter our details so we begin our story from that point:

Damo and Craig cry 'Yahooool' after breakfast when suddenly they realise they have eaten snails. One of the smaller snails escapes the food bowl and climbs up a large mountain (M) and hears some very strange faint sound effects (fx) coming from a huge fireplace (F) where someone has thrown tiny goji (gj) berries. As soon as the snail picks up the berries the Queen (Q), who happens to be three metres tall, walks in.

It may seem like a lot of mental work just to remember one password. But you should only need to do it once. Once you've reviewed your story a few times you should be set and locked in the password.

Here are some passwords to memorise.

K4nmQq5Q wBsUtpsr j242PEPX QybZJTnB UCbXvfQD

Once you've got the hang of making up stories, converting from abstract to image, see if you can use something similar for your own passwords. You can generate random passwords by visiting http://www.random.org/passwords. You can create passwords this way, or you could play with a mixture of letters, words and numbers that make sense to you. You can even join two different passwords together in upper and lower case.

Just make sure you don't use any of these, which are the twenty-five worst passwords: 123456; password; 12345; 12345678; qwerty; 1234567890; 1234; baseball; dragon; football; 1234567; monkey; letmein; abc123; 111111; mustang; access; shadow; master; michael; superman; 696969; 123123; batman; trustnol.

#### PINs

Since 2014 Australian credit cards no longer accept signatures for purchases and now require a PIN, which can be four or six digits long. The key elements to memorise here are:


- the service you are using for your PIN
- the PIN itself.

Say, for example, I want to remember my PIN for general ATM use.

Bank card: ANZ Bank PIN: 677501

Create a visual for the ANZ Bank and the number 677501 using the Major system or Dominic system to encode the numbers into images.

The Australian and New Zealand cricket teams both greet you as you walk towards the ANZ ATM. You're about to put your card into the machine and the Australian team gives you



#### EVERYDAY MEMORY

a piece of chocolate (67) while the New Zealand team takes your chocolate and glues (75) it to the ATM. As soon as it's glued, both the teams tell you to sit (01).

#### Credit card numbers

Credit cards require more than just memorising numbers and the key elements to memorise are:

- the type of card
- the card number
- expiry date
- security code
- PIN

The type of card: VISA The card number: 7833 2690 6563 1980 4323 Expiry date: 03/2019 Security code: 671 PIN: 1134

Create a visual for VISA, the card number, expiry date, security code and pin.

You arrive in a foreign country and unfortunately you do not have a VISA. You start coughing (78) to the mummy (33) next to you and receive a nudge (26) from the boss (90). You turn around to find that they have packed your luggage into a large shell (65) but they forgot the jam (63). You get annoyed so you gently tap (19) the face (80) of the ram (43) that was sitting quietly next to the garden gnome (23). The officer comes along and asks you when your card expires and you tell them your sumo (03) wrestler's nose (20) is dripping like a tap (19). HOW TO LEARN (ALMOST) ANYTHING IN 48 HOURS

The officer gets confused then asks for your code. You tell him it's in your jacket (671). He reaches into your jacket and finds a piece of paper with a PIN, and the following words written on it: 'Teddy (11) is being held hostage by Mary (34)'.

#### **Telephone numbers**

Key elements to memorise:

- the person/business/place to remember
- the phone number

Let's say you want to remember your friend Bob's number.

Bob Norman Ph: 0491779841

Create a visual for Bob Norman and the number 0491779841 using the Major system or Dominic system to encode the numbers into images.

A person is constantly bobbing up and down (Bob) in a Harvey Norman (Norman) shopping store among the electrical goods. Bob suddenly gets a baseball bat (91) and takes a swing at you, but he misses and whacks a cake (77) instead. You go to take a bite of it but it's made of beef (98) and there are rats (41) running out of it.

You can, of course, use the Method of Loci for storing longer numbers if you like. It's up to you how you memorise them, but as long as you create the story by encoding it will work.

#### Stress management

Stress can take away our ability to progress in life and keep us stuck in a hole that we feel we cannot escape from. Using visualisation, and especially through using SMASHIN SCOPE, we can create relaxing stories that make us breathe a whole lot better.

Imagine yourself on a beautiful island, the sun is up and the temperature is perfect. You get up from lying down on the soft sandy beach and make your way into the crystal clear water. You dip your right foot into the water and it gives you a tiny chill sensation, which rushes from your feet all the way to your brain. You slowly walk through the water, feeling how soft the sand is on the soles of your feet as the water moves between your toes.

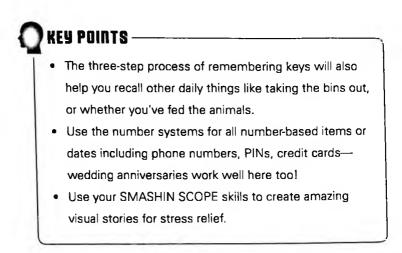
You can either read the above paragraph, or feel it in your mind as an experience. Go back and reread it and this time visualise and feel what's happening. Hear the sounds around you, feel the warmth and the chill, let your mind wander.

Was it different the second time? Did you feel you were there? Being in the moment is a powerful strategy when dealing with stress. Using visualisation techniques like this help you take a break from the real world and go to a place that soothes the mind.

Continue the story and make it longer, or think of another relaxing story. Will it involve nature, your family, success? Whatever it is use SMASHIN SCOPE to bring your story to life. Close your eyes for even greater effect.

67

#### HOW TO LEARN (ALMOST) ANYTHING IN 48 HOURS



#### CHAPTER 7

# **STUDY TECHNIQUES**

'The whole purpose of education is to turn mirrors into windows.'—Sydney J. Harris

MOST OF US have spent our entire educational life learning through repetition. Indeed, most of the world still works this way, and probably will for some time yet. Many learners and educators might acknowledge other learning methods, but the safety and ease of rote learning ultimately triumphs. It's a proven system, right? It's produced so many academic champions and shaped learning culture around the world.

But there's still a problem.

Repetition sucks. It takes a long time and we often forget and are forced to repeat things over and over again. Today's students are given so much information that they don't have time to review material so it's no surprise they end up forgetting it. Then when it's exam time they endure the ritual of overnight cramming—a bizarre practice that is also a widely accepted form of learning! Personally, I was never a master of cramming. I couldn't bear the long hours and I'd get super stressed. My eyes were truly opened for the first time when I learned about memory techniques when still a student. Before that I had always assumed I had a bad memory. Learning memory techniques engaged the creative side of my brain, which I loved. I've always been imaginative but had never used my imagination for studying before because I learned by rote. Whole brain learning, which incorporates memory techniques such as mind mapping, linking systems and speed reading, won me over in a big way. And I didn't stop there. I knew that if it could help me it would be fantastic for other students too.

#### How to study faster and better

We often don't think about why we study, it's just something we do because we have to, usually as part of school or a university course. Becoming more conscious about how we learn, however, helps us understand ourselves better and makes us more self-aware. This self-awareness can spark a deeper interest around specific subjects, driving deeper engagement and bringing real meaning to our learning efforts.

#### What do you want to get out of your learning?

If you're at school, is your motivation to get top grades or is it to satisfy your parents? If you're already working, are you studying to get better at your job or to find a new one? This is all fine, but have you ever thought about what you really *want* to learn? You may be an accountant who wants to learn how to cook Asian food, or to play a musical instrument. Wanting to learn something helps your mind become more receptive to new information because you're more engaged with the subject matter.

#### How will you motivate yourself to study?

It's difficult to study something that's boring and dry. The trick is to change boring to exciting by using the Yellow Elephant Memory Model. Just imagine that the topic is the abstract, then create an image. Here you can use your visual skills, mind mapping, drawing, singing, dancing, or whatever you feel connects with the content you're reading. Try transforming multiple pages from a boring old textbook into a graphic representation on one page. With practice, you can turn something dry into something memorable.

#### Mathematics

I was never brilliant at maths. I just scraped through at secondary school, and at university I failed it three times, making my undergraduate degree take years longer than it should have! After getting into all things memory- and brain-related, though, I understood that my difficulties with maths came about because it really is another language, one that was not well communicated to me or well understood by me. What I have since found to be a real help with the building blocks of mathematics is to memorise formulas.

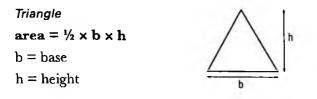
#### Memorising formulas

#### Shape areas

We need to substitute images for symbols and letters to make stories that connect the logical sequence of the formula. For the multiplication symbol  $\times$  we can have the action: jump.

#### HOW TO LEARN (ALMOST) ANYTHING IN 48 HOURS

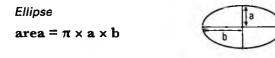
So now let's apply the stories.



You walk **half**-way up the triangle then realise you need to get down. You **jump** on its **base** and then immediately **jump** as **high** as you can to get to the top.



You roll across the **width** of the rectangle to find a huge spider millimetres away, which causes you to **jump** up to the **height** of the ceiling.



You are eating a **pie**, which looks like an ellipse. The sauce runs down your shirt and you **jump** up, yelling **'Aay**!' Suddenly you **jump** up a second time after a **bee** lands on you.

#### STUDY TECHNIQUES



You walk **half**-way up the trapezium and realise that you have to **jump** on top of both of your friends, '**Amy + Ben**'. Embarrassed and ashamed, you step back and **jump** extremely **high**.

Parallelogram	/ 71.
$area = b \times h$	/ / h
b = base	
h = height	U

You see something on the **base** of the parallelogram and move closer to investigate. It's a snake and you **jump** up as **high** as you can from fright!

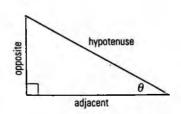
Circle **area** =  $\pi \times r^2$ r = radius



After eating your circular pie you jump on the rollercoaster—twice!

#### Trigonometry

 $\theta$  = theta, which can equal the action 'dance/dancing'. / = separating sin = sign cos = cos lettuce tan = tansel csc = casket sec = secretary cot = baby cot opposite = opposite hypotenuse = hippopotamus adjacent = agent



## Formula: $\sin \theta = \text{opposite / hypotenuse}$

You're holding a **sign** while **dancing**. **Opposite** you is a barrier **separating** you from the **hippopotamus**.

## Formula: $\cos \theta = adjacent / hypotenuse$

You are eating **cos lettuce** while **dancing**. An **agent** pops out of nowhere and tells you to **separate** yourself from the **hippopotamus**.

## Formula: $\tan \theta = \text{opposite / adjacent}$

**Tansel** is **dancing**. Directly **opposite** him is an **agent** who is disgusted. Luckily, there is a barrier **separating** them.

## Formula: $\csc \theta = hypotenuse / opposite$

The **casket** is being **danced on** by rowdy **hippopotamuses**. They must be **separated** and report to the **opposite** end of the room to be disciplined. Naughty hippos.

### Formula: sec $\theta$ = hypotenuse / adjacent

The secretary is dancing on her desk. The rowdy hippopotamus is about to join in when suddenly he is separated by animal safety agents.

## Formula: $\cot \theta = adjacent / opposite$

The **baby cot** has **dance** music blaring out of it from a speaker. The parents call in the **agents** to **separate** the speaker and put it at the **opposite** end of the room'.

## Algebra

Quadratic formula = = extremely loud x = xylophone -b = blown away  $\pm = c$ lown  $\sqrt{=} heart$   $b^2$  (squared) = one of the Bananas in Pyjamas, B2 - = takes away 4ac = 4 apples with multiple cinnamon donuts - = divided by

## 2a = 2 apples

The **xylophone** is being played **extremely loudly** and is eventually **blown away** by an angry **clown**. Your **heart** starts racing, then one of the **Bananas in Pyjamas**, **B2**, comes to help. He **takes away** your fear by giving you **4 apples with multiple cinnamon donuts**. You are very kind and **divide 2** of the **apples** to share with friends.

## How to write a good essay

Studying is not just about gathering knowledge and making sense of it, though; it's also about showing that you understand that knowledge, and the most common way we do this is through written essays, reports and exams. The real stumbling block to success in writing comes from not carefully organising our thoughts and approach, so planning is essential. Our sample essay comes from Monash University's Language and Learning Online site.

#### 1. Look closely at the essay topic

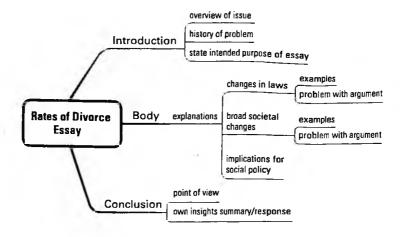
In the last twenty years, rates of divorce have risen significantly in Western countries. Critically analyse some of the different explanations given for this phenomenon. In your discussion you should consider what implications these explanations might have for social policy.

#### 2. Order the information

The first thing to do is identify the topic, which here is **rates** of divorce (in Western countries). Now we need to establish a structure for the essay. Most are pretty straightforward, requiring an introduction, three or four main points (or paragraphs) in the body of the essay using quotes or references to support your argument, then a conclusion with a final point or recapping on points already made.

By analysing the question we can create a mind map structure for our essay:

#### STUDY TECHNIQUES



### 3. Write to fill in the structure

Once you've established the shape of the essay it's much easier to write the content to follow the different points that need to be made.

#### Fill in the gaps

Once you create your branches you can clearly see what you need to write about. If you get stuck, simply move on to another branch and continue. It's not necessary for you to write chronologically, and because you've created the structure the pieces will all fit together. It's a little like having a skeleton—now you need to add flesh to it.

## 5. Essential supporting material

#### Use quotes

They can help effectively support your argument and do so succinctly, and are often from experts in their field.

#### Use facts

Facts help bolster your argument—key discoveries and key dates are essential to give authority to an essay.

Here is the finished sample essay:

A major change that has occurred in the Western family is an increased incidence in divorce. Whereas in the past, divorce was a relatively rare occurrence, in recent times it has become quite commonplace. This change is borne out clearly in census figures. For example, thirty years ago in Australia, only one marriage in ten ended in divorce; nowadays the figure is more than one in three (Australian Bureau of Statistics, 1996: p. 45). A consequence of this change has been a substantial increase in the number of single-parent families and the attendant problems that this brings (Kilmartin, 1997).

An important issue for sociologists, and indeed for all of society, is why these changes in marital patterns have occurred. In this essay I will seek to critically examine a number of sociological explanations for the 'divorce phenomenon' and also consider the social policy implications that each explanation carries with it. It will be argued that the best explanations are to be found within a broad socioeconomic framework.

One type of explanation for rising divorce has focused on changes in laws relating to marriage. For example, Bilton, Bonnett and Jones (1987) argue that increased rates of divorce do not necessarily indicate that families are now more unstable. It is possible,

#### STUDY TECHNIQUES

they claim, that there has always been a degree of marital instability. They suggest that changes in the law have been significant, because they have provided unhappily married couples with 'access to a legal solution to pre-existent marital problems' (p. 301). Bilton et al. therefore believe that changes in divorce rates can be best explained in terms of changes in the legal system. The problem with this type of explanation, however, is that it does not consider why these laws have changed in the first place. It could be argued that reforms to family law, as well as the increased rate of divorce that has accompanied them, are the product of more fundamental changes in society.

Another type of explanation is one that focuses precisely on these broad societal changes. For example, Nicky Hart (cited in Haralambos, 1995) argues that increases in divorce and marital breakdown are the result of economic changes that have affected the family. One example of these changes is the raised material aspirations of families, which Hart suggests has put pressure on both spouses to become wage earners. Women as a result have been forced to become both homemakers and economic providers. According to Hart, the contradiction of these two roles has led to conflict and this is the main cause of marital breakdown. It would appear that Hart's explanation cannot account for all cases of divorce-for example, marital breakdown is liable to occur in families where only the husband is working. Nevertheless, her approach, which is to relate changes in family relations to broader social forces, would seem to be more probing than one that looks only at legislative change.

The two explanations described above have very different implications for social policy, especially in relation to how the problem of increasing marital instability might be dealt with. Bilton et al. (1995) offer a legal explanation and hence would see the solutions

also being determined in this domain. If rises in divorce are thought to be the consequence of liberal divorce laws, the obvious way to stem this rise is to make them less obtainable. This approach, one imagines, would lead to a reduction in divorce statistics; however, it cannot really be held up as a genuine solution to the problems of marital stress and breakdown in society. Indeed it would seem to be a solution directed more at symptoms than addressing fundamental causes. Furthermore, the experience of social workers working in the area of family welfare suggests that restricting a couple's access to divorce would in some cases serve only to exacerbate existing marital problems (Johnson, 1981). In those cases where violence is involved, the consequences could be tragic. Apart from all this, returning to more restrictive divorce laws seems to be a solution little favoured by Australians (Harrison, 1990).

Hart (cited in Haralambos, 1995), writing from a Marxist-feminist position, traces marital conflict to changes in the capitalist economic system and their resultant effect on the roles of men and women. It is difficult to know, however, how such an analysis might be translated into practical social policies. This is because the Hart program would appear to require in the first place a radical restructuring of the economic system. Whilst this may be desirable for some, it is not achievable in the present political climate. Hart is right, however, to suggest that much marital conflict can be linked in some way to the economic circumstances of families. This is borne out in many statistical surveys which show consistently that rates of divorce are higher among socially disadvantaged families (McDonald, 1993). This situation suggests then that social policies need to be geared to providing support and security for these types of families. It is little cause for optimism, however, that in recent years governments of all persuasions have shown an increasing reluctance to fund social welfare programs of this kind.

It is difficult to offer a comprehensive explanation for the growing trend of marital breakdown; and it is even more difficult to find solutions that might ameliorate the problems created by it. Clearly though, as I have argued in this essay, the most useful answers are to be found not within a narrow legal framework, but within a broader socio-economic one.

Finally, it is worth pointing out that, whilst we may appear to be living in a time of increased family instability, research suggests that, historically, instability may have been the norm rather than the exception. As Bell and Zajdow (1997) point out, in the past, single-parent and step-families were more common than is assumed—although the disruptive influence then was not divorce, but the premature death of one or both parents. This situation suggests that in studying the modern family, one needs to employ a historical perspective, including the possibility of looking to the past in searching for ways of dealing with problems in the present.

#### References

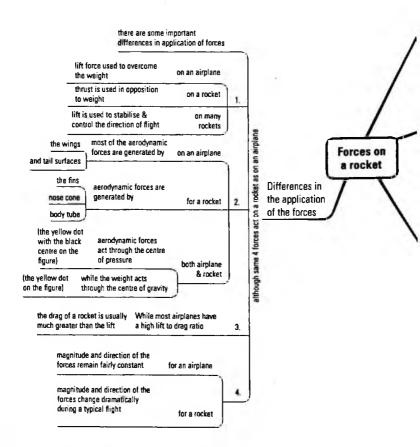
- Australian Bureau of Statistics (1996). *Divorces, Australia*. Canberra: Australian Government Printing Service.
- Bell, R. and G. Zajdow (1997). Family and household. In R. Jureidini,
   S. Kenny and M. Poole (eds). Sociology: Australian Connections.
   St Leonards. NSW: Allen & Unwin.
- Bilton, T., K. Bonnett and P. Jones (1987). Introductory Sociology, 2nd edition. London: Macmillan.
- Haralambos, M. (1995). Sociology: Themes and Perspectives, 3rd edition. London: Bell & Hyman.

Harrison, M. (1995). Grounds for divorce. Family Matters. No. 42, pp. 34-35.

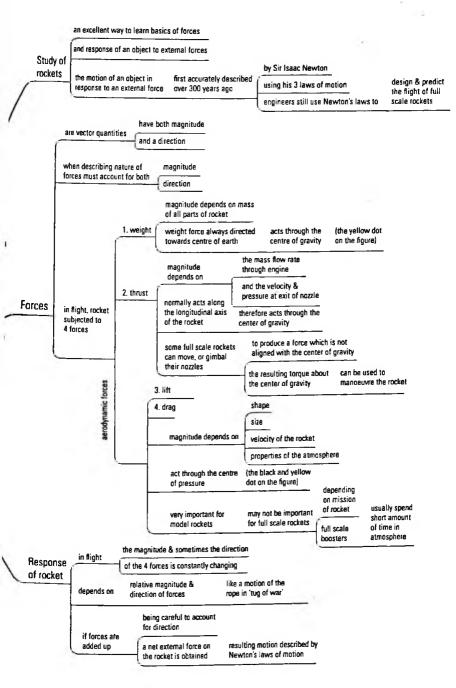
- Johnson, V. (1981). *The Last Resort: A Women's Refuge.* Ringwood: Penguin.
- Kilmartin, C. (1997). Children divorce and one-parent families. Family Matters. No. 48. (available online).
- McDonald, P. (1993). *Family Trends and Structure in Australia*. Australian Family Briefings No. 3. Melbourne: Australian Institute of Family Studies.

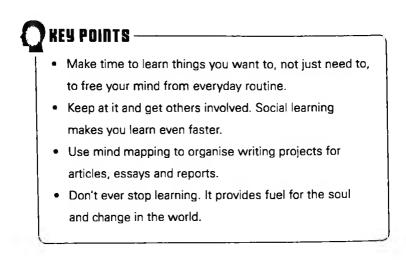
#### Sometimes it is rocket science

It should be clear by now how mind maps can really help condense many points of information to keep you focused on the sum of its parts. Just for fun I thought of creating a mind map for a chapter on rocket science taken from the NASA website, which you can find here: www.grc.nasa.gov/ WWW/K-12/rocket/rktfor.html.



#### STUDY TECHNIQUES





#### CHAPTER R

# **SPEAKING TO AN AUDIENCE**

\*Of all of our inventions for mass communication, pictures still 

MAKING INFORMATION MEMORABLE for others is what communication is all about, and it's the fourth and final step of the Yellow Elephant Memory Model. What is memorable for ourselves, however, may not work for others. Everyone learns differently and information can be perceived in many ways so it's important to think not only about the information you're providing but also how you'll communicate that to an audience.

## Making speeches memorable

Many people in the world fear public speaking, and for many different reasons. Memory techniques allow you to be confident that your information is safely stored in your head and accessible, which helps you present with conviction and

hopefully settles nerves. Here are some quick tips to help you present that material with confidence.

## Know your audience

This allows you to really tailor your message. Always ask ahead for as many details as you can, such as the number of people expected, their age demographic, the types of jobs they have and, if possible, what they hope to get from the presentation.

## Know your key message

In one sentence determine what it is that you're trying to say to your audience. If you struggle to do this, then you need to simplify your message.

## Plan

Write down all the things you will talk about and create a mind map to quickly identify the main subject areas so you can then develop your content.

## Time

Once you have mapped out your talk, work out how long the sections will take. With practice these estimates become fairly accurate.

## Prepare

If you have time, practise your presentation in front of a mirror, video recorder or family and friends. This will help you evaluate your vocal projection and diction, and show if your body language needs some work and if you're rushing things or are too slow.

#### SPEAKING TO AN AUDIENCE

#### Deliver

If you've done all your preparation this should easy. Of course nerves, technical problems, hecklers, roadworks outside and other disruptions could still occur so your best defence is to know your message really well. Memorise your key words, themes and approach. This is better than memorising your entire talk word for word because you can present it naturally in different ways. People don't want to see a robot talking, they want to see a human speaking. It is far more engaging and builds trust.

#### Get feedback

Comments—whether they are great, constructive or negative—provide opportunities for you to improve in areas that you might not even have been aware of such as mumbling or needing to ask more questions from the audience. No feedback means you only take away what you have experienced.

#### Reflect and improve

Not many presenters reflect on their speech once it's over. But taking the time to review your speech provides you with ways to improve it so next time it's even better.

#### Death by PowerPoint

Think of presentations where the screen is filled with text and the presenter drones on, reading out every single word, neglecting to add any images to break up the words and create some variety. How dull! These types of talks are trapped in the first step of the Yellow Elephant Memory Model: without images the presentation cannot move to the second step. The excerpt below is from *The Elements of Style* by Strunk and White.

#### **IV. A FEW MATTERS OF FORM**

**Headings.** Leave a blank line, or its equivalent in space, after the title or heading of a manuscript. On succeeding pages, if using ruled paper, begin on the first line.

**Numerals.** Do not spell out dates or other serial numbers. Write them in figures or in Roman notation, as may be appropriate.

August 9, 1918 (9 August 1918)

Rule 3

Chapter XII

352nd Infantry

**Parentheses.** A sentence containing an expression in parenthesis is punctuated, outside of the marks of parenthesis, exactly as if the expression in parenthesis were absent. The expression within is punctuated as if it stood by itself, except that the final stop is omitted unless it is a question mark or *an exclamation point*.

I went to his house yesterday (my third attempt to see him), but he had left town.

He declares (and why should we doubt his good faith?) that he is now certain of success.

(When a *wholly* detached expression or sentence is parenthesized, the final stop comes before the last mark of parenthesis.)

#### SPEAKING TO AN AUDIENCE

**Quotations.** Formal quotations, cited as documentary evidence, are introduced by a colon and enclosed in quotation marks.

The provision of the Constitution is: "No tax or duty shall be laid on articles exported from any state."

Quotations grammatically in apposition or the direct objects of verbs are preceded by a comma and enclosed in quotation marks.

I recall the maxim of La Rochefoucauld, "Gratitude is a lively sense of benefits to come."

Aristotle says, "Art is an imitation of nature."

Quotations of an entire line, or more, of verse, are begun on a fresh line and centered, but need not be enclosed in quotation marks.

Wordsworth's enthusiasm for the Revolution was at first unbounded:

Bliss was it in that dawn to be alive,

But to be young was very heaven!

Quotations introduced by *that* are regarded as in indirect discourse and not enclosed in guotation marks.

Keats declares that beauty is truth, truth beauty.

Proverbial expressions and familiar phrases of literary origin require no quotation marks.

These are the times that try men's souls.

He lives far from the madding crowd.

The same is true of colloquialisms and slang.

**References.** In scholarly work requiring exact references, abbreviate titles that occur frequently, giving the full forms in an alphabetical list at the end. As a general practice, give the references in parenthesis or in footnotes, not in the body of the sentence. Omit the words *act, scene, line, book, volume, page,* except when referring by only one of them. Punctuate as indicated below.

In the second scene of the	In III.ii (still better, simply
third act	insert III.ii in parenthesis at the
	proper place in the sentence)

After the killing of Polonius, Hamlet is placed under guard (V.ii. 14).

2 Samuel i:17-27

Othello II.iii. 264-267, III.iii. 155-161.

**Syllabication**. If there is room at the end of a line for one or more syllables of a word, but not for the whole word, divide the word, unless this involves cutting off only a single letter, or cutting off only two letters of a long word. No hard and fast rule for all words can be laid down. The principles most frequently applicable are:

(a) Divide the word according to its formation:

know-ledge (not knowl-edge); Shake-speare (not Shakespeare); de-scribe (not des-cribe); atmo-sphere (not atmos-phere);

(b) Divide "on the vowel:"

edi-ble (not ed-ible); propo-sition; ordi-nary; espe-cial; religious; oppo-nents; regu-lar; classi-fi-ca-tion (three divisions allowable); deco-rative; presi-dent;

#### SPEAKING TO AN AUDIENCE

(c) Divide between double letters, unless they come at the end of the simple form of the word:

Apen-nines; Cincin-nati; refer-ring; but tell-ing.

(d) Do not divide before final -ed if the e is silent:

treat-ed (but not roam-ed or nam-ed).

The treatment of consonants in combination is best shown from examples:

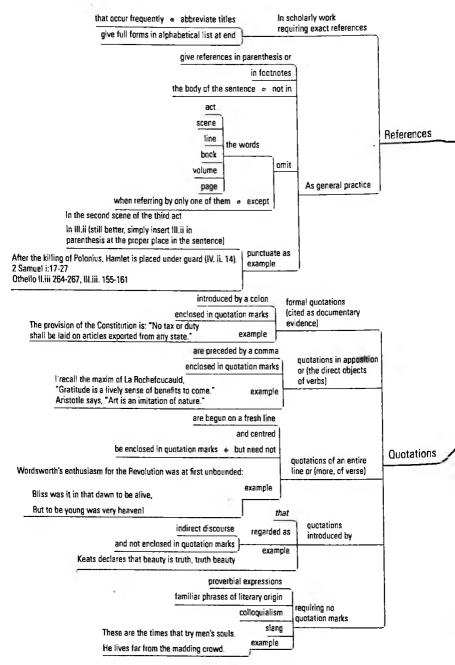
for-tune; pic-ture; sin-gle; presump-tuous; illus-tration; substan-tial (either division); indus-try; instruc-tion; sug-ges-tion; incen-diary.

The student will do well to examine the syllable-division in a number of pages of any carefully printed book.

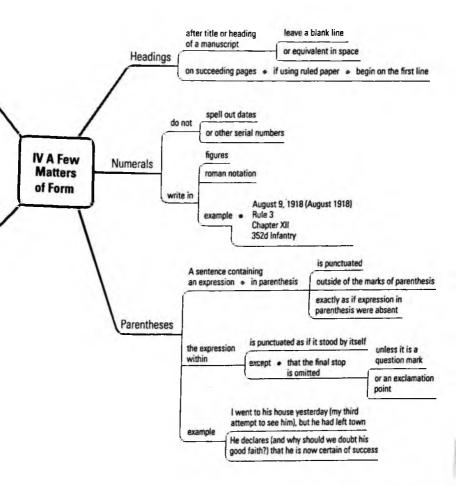
**Titles.** For the titles of literary works, scholarly usage prefers italics with capitalised initials. The usage of editors and publishers varies, some using italics with capitalised initials, others using Roman with capitalised initials and with or without quotation marks. Use italics (indicated in manuscript by underscoring), except in writing for a periodical that follows a different practice. Omit initial *A* or *The* from titles when you place the possessive before them.

The Iliad; The Odyssey; As You Like It; To a Skylark; The Newcomes; A Tale of Two Cities; Dickens's Tale of Two Cities.

# Now compare the text against a mind map version of the same content.



## SPEAKING TO AN AUDIENCE



## The use of narrative illustration

Just as mind maps can be used to summarise large volumes of information in an organised way, so too can illustrations. These techniques mirror the Yellow Elephant Memory Model because the abstract spoken word is transformed into images, which then tell a story. This is what you often find in comics and graphic novels but they're increasingly being used to help presentations. Check out a few of the sites listed in the Sources page (p. 184) at the back of this book.

## KEY POINTS

- Know your key message when presenting.
- Rehearse your presentation.
- Use imagery, stories and key words as triggers for your talk.
- Double-check content before you speak or press send. Will the audience or reader easily understand it?
- Use mind maps or illustrations to help encode big blocks of data.

#### CHAPTER 9

# LEARNING LANGUAGES

'Learning never exhausts the mind.'-Leonardo Da Vinci

LEARNING ANOTHER LANGUAGE opens a door to a new culture and expands your assumptions of how other people, often very different from you, live their lives. It also demonstrates to everyone your dedication and discipline, which may result in other, extra benefits and opportunities. There are, however, a raft of reasons people use to explain why they've not managed to learn another language, many of them similar to those made in chapter 5.

#### 'lt's too difficult'

I used to believe Chinese was an extremely difficult language to learn because of its bewildering written text with its vast number of characters, and the very different sounds it makes being spoken. But when I began studying it I found some principles were easier to understand than with English. You never know unless you give it a go.

## 'I don't have the time'

People are busy and time is precious. Most people, though, don't know how to use their free time effectively. New technologies are also needlessly keeping us busier as well as wasting our time.

And what if learning a language wasn't so difficult or time-consuming?

In 2013 I spent a year as a participant in the Asialink Leader's Program. This program allows leaders in a range of professional fields to initiate projects that engage and build stronger Asia-Australia relationships. As the 'memory expert' I wanted to apply memory techniques to learn Chinese Mandarin in the most effective and efficient way possible.

I couldn't begin by opening any book on Mandarin and memorising but instead had to develop a plan, similar to the one I used to memorise the *Yellow Pages*. I knew I had to:

- develop a memory strategy
- choose the most suitable memory techniques
- develop a learning program incorporating the techniques
- test it myself.

This project helped me develop a template not just for learning Mandarin, but for *any* language. And the cool part is that if you spend forty minutes a day on this you'll be speaking the language within a month.

## How it works

Many people believe we need to learn and memorise vocabulary to learn and speak a language. While this may be true in one sense, memorising hundreds or even thousands of words doesn't mean that you'll learn the language. This is because words on their own have no context and meanings can differ enormously depending on the situation. When we were children our parents spoke to us with phrases like 'Come here', 'Hello, how are you?' and 'What on earth are you doing?' (Okay, the last one was inspired by my wife dealing with my four-year-old.)

We learned our mother tongue through repeated phrases, so it makes sense for us to memorise *phrases* instead of individual *words*. The difference between remembering through rote learning (the repetition of phrases) and memory techniques is time. You may repeat phrases hundreds of times, while memory techniques may only require three or four repetitions. Memory techniques enable you to learn much faster, with better long-term recognition. Memorising phrases helps us learn things in context and gets us speaking much faster than if learning individual words. The concept then is: the more phrases you memorise, the more language you will be able to speak.

To begin you will need to do three things:

- 1. learn and memorise the pronunciations
- 2. memorise the phrases
- 3. review phrases.

If you don't learn the correct pronunciation then the memory connections you make will be incorrect. Yes, you'll likely remember them, but you'll end up saying the wrong thing! It is *essential* to spend time memorising the pronunciations, and this is especially the case for languages that are tonal like Chinese. Tonal languages use different pitches to distinguish meaning. Memorise the wrong pitch, and you could be offending someone instead of asking for their name.

## **Chinese Mandarin**

Pinyin system

This system was designed to translate the pronunciation of Chinese characters phonetically. Pinyin is Chinese for 'spelledout sounds'.

## Pronunciations

b	Similar to 'b' in 'boat', softened to a 'p' sound.
p	Similar to 'p' in 'top'-with more finality.
m	Same as 'm' in the English 'ma'.
f	Same as 'f' in the English 'fat'.
d	Similar to 'd' in the English 'down': softened to approach a 't' sound.
t	Similar to 't' in the English 'top'.
n	Similar to 'n' in the English 'name'.
1	Similar to 'l' in the English 'look'.
9	Similar to 'g' in the English 'go': softened to approach a 'k' sound.
k	Similar to 'k' in the English 'kiss'.
h	Similar to 'h' in the English 'hope'.
i	Similar to 'j' in the English 'jeep': tongue is positioned below lower teeth.
q	Similar to 'ch' in the English 'cheap': tongue is positioned below lower teeth.
x	Similar to 'sh' in the English 'sheep': tongue is positioned below lower teeth.
zh	Similar to 'j' in the English 'jam'.
ch	Similar to 'ch' in the English 'cheap'.
sh	Similar to 'sh' in the English 'ship'.

#### LEARNING LANGUAGES

r	Similar to 'z' in the English 'azure'.
z	Same as 'ds' in the English 'woods'.
с	Similar to 'ts' in the English 'bits'.
s	Similar to 's' in the English 'see'.
<b>(y)</b> i	Similar to 'ee' in the English 'bee'.
(w)u	Similar to 'oo' in the English 'room'.
yu	Purse your lips and position the tongue high and forwards.
а	Similar to 'ah' in the English 'Ah-ha!'
(w)a	Similar to 'or' in the English 'bore'.
е	Similar to 'er' in the English 'hers'.
(y)e	Similar to the English 'Yay!'
ai	Similar to the English 'eye'.
ei	Similar to 'ei' in the English 'weigh'.
ao	Similar to 'au' in 'sauerkraut'.
ou	Similar to 'ou' in 'dough'.
an	Similar to 'an' in 'fan'.
en	Similar to 'un' in 'under'.
ang	A Mandarin 'a' followed by the 'ng' sound like in the English 'sing'.
eng	A Mandarin 'e' followed by the 'ng' sound like in the English 'sing'.
er	A Mandarin 'e' with the tongue curled back.
_	

## Tonal system

There are five tones in Chinese Mandarin, which are critical to understand as you learn to speak the language. Warning: if the tone you use is incorrect you'll be saying something *completely* different from what you meant to say.

1. Level monotone mā (mother) The tone is consistent, just like opening your mouth at the dentist and saying 'ahhhhh'.

2. Rising tone má (hemp) The tone rises up as if asking a question: what?

3. Dips down then up mǎ (horse) The tone dips down and then back up again, like stretching out the word 'door': doo—oor.

4. Fast fall down mà (scold) The tone quickly dips down, similar to saying 'the' quickly.

5. Neutral: No emphasis ma Sounds as it is read, like 'meh'—like you just don't care.

#### How to memorise Chinese phrases

Use the Yellow Elephant association techniques to help you.

Abstract: Ní hão ma: How are you?

Image: Ní (knee) hảo (how) ma (ma: as in mother)

Association: You hit your 'knee' on the table and started to scream in pain.
 You hear a voice behind you asking: 'Howww' did you do that?' You turn around and see that it was your 'ma', who then says, 'How are you?'

#### French

Many of us likely began to study French at school but gave it away after a couple of years. This romance language shares many similarities with English, and the same alphabet certainly helps.

## Pronunciation

## Vowels

a, à, â	Similar to 'a' in 'card'.	
е	Similar to 'a' in 'around'.	
é	Similar to 'ay' in 'lay'.	
ê, è	Similar to 'e' in 'get'.	
i,1	Similar to 'ee' in 'deed'.	
o, o, ô, au, eau	Similar to 'oh' or 'aw' in 'saw'.	
OU	Similar to 'oo' in 'food'.	
u, ů	Similar to 'ew' in 'few'.	
у	Similar to 'ee' in 'deed'.	

## Consonants

b	Same as 'b' in 'bed'.
С	Same as 'c' in 'colour'.
ç	Similar to 's' in 'sit'.
d	Same as 'd' in 'dog'.
f	Same as 'f' in 'fit'.
g	Same as 'g' in 'get'.
h	This is a silent letter.
j	Similar to 'g' in 'orange'.
k	Same as 'k' in 'kite'.
1	Same as 'l' in 'luck'.
m	Same as 'm' in 'mine'.
n	Same as 'n' in 'nose'.
p	Same as 'p' in 'peach'.
q(u)	Same as 'k' in 'kite'.
r	Similar to first 'r' in 'rare'.
S	Same as 's' in 'sat'.
t	Same as 't' in 'take'.

v	Same as 'v' in 'viper'.
x	Same as 'x' in 'exit'.
Z	Same as 'z' in 'zip'.

## Gliding vowels (diphthongs)

ail	Similar to 'i' in 'light'.
ais	Similar to 'ea' in 'head'.
	Similar to 'ch'.
au, eau	
an	Similar to 'ahng', without the 'g'.
eu	Similar to 'oo' in 'poodle'.
0e	Similar to 'e' in 'me', but faster.
er	Sounds like 'air'.
ez	Similar to 'ay' in 'lay'.
en, em	Nasal sound; same as 'an'.
in	Nasal sound; like 'ang' in 'gang', without the 'g'.
oi	Similar to 'wa' in 'wander'.
oin	Nasal sound; like 'ang' in gang, without the 'g'.
ou	Similar to 'oo' in 'fool'.
on	Nasal sound; like 'ong' in 'thong, without the 'g'.
oui	Similar to 'wee' in 'weep'.
ui	Similar to 'wee' in 'weep', but with the tongue forward.
un	Nasal sound; like 'ung' in 'lung', without the 'l'.
ch	Similar to 'sh' in 'push'.
gn	Similar to 'ny' in 'canyon'.
il	Similar to 'y' in 'years'.
H	Similar to 'l'.
ph	Similar to 't' in 'tan'.
tch	Similar to the 'ch' in 'chess'.
th	Similar to the 't' in 'tap.
tr	The 't' followed by rolling of the tongue.

#### LEARNING LANGUAGES

## How to memorise French phrases

Abstract: Comment allez-vous? How are you?

Image: Comment (comment) allez (Ali) vouz (you)

Association: A really funny 'comment' was made to 'Ali'. He turned around and asked 'How are you?' to the person making the remarks.

It will take some time at first to come up with associations for the foreign words, but a minute or two is all that's needed to make up a story connecting the phrase similar to the example above. The more you practice, the better you will get.

Try and visualise the story and the sounds around you and you won't need to repeat phrases a hundred times to learn them. A simple association with some emotion will make things so much faster and you'll be well on your way to learning any language in record time.

Learning 1500 phrases will have you speaking the language at its very basic form. If you spend around forty minutes a day memorising twenty-five phrases then you'll pick up the spoken language in two months. That is less than forty-eight hours' study! If you like, you can build on this with seventeen phrases a day for three months. This system means that you can learn to speak any language within months not years.

Try your memorisation skills with the following Mandarin and French phrases.

Pinyin	English
Juéduì bủ shì	Absolutely not.
Nĩ gên wô yìqĩ qủ ma?	Are you coming with me?
Nĩ néng kěndìng ma?	Are you sure?
Kuài dàole ma?	Are we almost there?
Jinkuài	As soon as possible.
Xiāngxln wō	Believe me.
Māi xià lái!	Buy it!
Mingtiān dā diànhuà gěi wǒ	Call me tomorrow.
Qĩng nín shuō de màn xiē hǎo ma?	Can you speak slowly?
Gēn wo lái	Come with me.
Göngxí göngxi	Congratulations.
Bă tā zuò duì	Do it right!
Nĩ dàngzhēn?	Do you mean it?
Nĩ jĩngcháng jiàn dào tã ma?	Do you see him often?
Nĩ míngbái le ma?	Do you understand?
Nĩ yào ma?	Do you want it?
Nĩ xiãng yào xiẽ shénme?	Do you want something?
Bủ yào zuò	Don't do it.
Bú yào kuāzhāng	Don't exaggerate.
Bủ yào gàosu wõ	Don't tell me that.
Bāng wǒ yíxià	Give me a hand.
Yìzhí wàng qián zõu	Go right ahead.
Zhù lữtú yứkuài	Have a good trip.
Zhu nĩ yì tiăn guò de yúkuài	Have a nice day.
Zài lái yígè	Have another one.
Ní zuò wán le ma?	Have you finished?
Tā méi kòng	He doesn't have time.
Tā xiànzài yìjīng zài lù shàng le	He is on his way.

11.5

#### LEARNING LANGUAGES

Nĩ hảo ma?	How are you doing?
Nǐ yào dāi duōjiū?	How long are you staying?
Duōshǎo qián?	How much?
Wǒ duì tā zháomí le	I am crazy about her.
Wǒ zài làngfèi shíjiān	I am wasting my time.
Wō néng zuò	1 can do it.
Wǒ jiǎnzhí bùnéng xiāngxìn	I can't believe it.
Wǒ bù néng zài děng le	I can't wait.
Wð méi shíjiān le	I don't have time.
Wǒ yĩ gè rén dõu bủ rènshi	I don't know anybody.
Wǒ bủ xĩhuan	I don't like it.
Wō rènwéi búshì	I don't think so.

French	English
Merci beaucoup.	Thank you very much.
Vous parlez français?	Do you speak French? (formal)
Pourriez-vous parler plus lentement, s'il vous plait?	Could you speak more slowly, please?
Pourriez-vous me l'écrire, s'il vous plait?	Could you write it down for me, please?
Je ne comprends pas.	I don't understand.
Je ne sais pas.	l don't know.
À demain!	See you tomorrow!
Excusez-moi, où sont les toilettes?	Excuse me, where's the toilet?
Bonne journée!	Have a nice day!
J'ai un petit nez et un visage rond.	I have a small nose and a round face.
Tu as le visage très rouge.	Your face is very red.
J'aime le chocolat mais je n'aime pas le lait.	I like chocolate but I don't like milk.

Qu'est-ce que vous voulez boire?	What would you like to drink?
Je cherche le centre commercial.	I am looking for the shopping mall.
Combien coûte le billet?	How much is a ticket?
Je peux essayer cette robe?	May I try on this dress?
Pouvez-vous m'aider?	Can you help me?
Très bien. Je vous souhaite une bonne journée, Mademoiselle.	All right. Have a good day, Miss.
De quoi souffrez-vous?	What's wrong with you?
Vous prenez la carte de crédit?	Do you take credit cards?



## **KEY POINTS**

- Make sure you memorise the pronunciations before memorising phrases. It will make learning much more effective.
- Take your time and don't rush making associations for phrases. Use the SMASHIN SCOPE technique to help you.
- Visualise the end goal of speaking the language. How will it feel to communicate with someone in their language? Use this as motivation to keep you going.
- Have fun making silly stories for characters and phrases.
- Make sure you can practise with someone who speaks the language. You don't want to be memorising for hours only to have done it incorrectly!
- Don't worry about getting the exact memory associations for words or phrases. Even making an association to the first letter can be enough to trigger the rest of the word.

#### CHAPTER 7

# music

'One good thing about music—when it hits you, you feel no pain.'—Bob Marley


LEARNING TO PLAY a musical instrument is often at the top of people's wish list of things to do, but most just don't get around to it. I taught myself how to play guitar, and back in the day played in a band in front of thousands as well as recorded in studios. And there are many famous self-taught guitarists such as Keith Richards, Jimi Hendrix, Prince and Eddie Van Halen. I'm not saying ditch the lessons because learning the fundamentals and music theory will give you musical knowhow and many more ideas on how to make your own music. But if you just want to play then it makes good sense to start with a simple approach.

#### How to play guitar

Most people will have some idea of how to hold a guitar. Usually it rests on your leg (right, if you're right-handed) and is kept close to your body, upright and straight. It's important not to slouch as it's bad for posture and will make you tire more easily.

You can play individual notes and chords on a guitar, though here we'll focus on individual notes so you become familiar with the instrument. An easy way to play notes, even if you don't know them, is to use guitar tablature. Tablature shows you where to place your fingers on the guitar to play.

Here is part of the classical song Für Elise by Ludwig van Beethoven:



The letters represent the notes and string types. The first string starts from the bottom E, then second string is A, then D, G, B, and the sixth string, E. You don't need to memorise these—you just need to know that the first string is the thickest string, and the thinnest string is the sixth string.

This means that *Fur Elise* starts with placing your finger on and playing the twelfth fret on the sixth string, then the eleventh fret on the sixth string, and back to the twelfth fret. A 0 on a line means playing an open string. Have a go at playing the rest of *Für Elise*. Once you have mastered the guitar tablature, you can memorise the tablature by using the Major or Dominic systems.

#### MUSIC

E12-11-12-11-12-7-10-8-5	5-70-8-7-5
B	-5
G5-	
D	
A	
B	

#### Part 2

E-7-8-10-1213-12-1012-10-80-10-8-70-0-12-0-12-12-11-
B
G1210
D
A
B

#### Part 1b

E12-11-12-11-12-11-12-11-12-11-12-7-1	0-8-55-77-80
B	99
G	999
D	
λ	
B	

Let's look at ways to use the number systems to memorise guitar scales, chord progressions and aspects of music theory.

The start of Für Elise can be memorised using the Major system:

t

Tin-Toad-Tin-Toad-Tin-Key-Toes-Woof-Lie

5 = 1, 7 = k, 8 = f, 10 = ts, 11 = td, 12 = tn

#### HOW TO LEARN (ALMOST) ANYTHING IN 48 HOURS

Picture giving a **tin** can of food to a **toad**. He doesn't like it and throws the tin back. You walk up to the toad and ask why it didn't like the tin? He tells you that he needs a key to open it. You wiggle your toes and magically the can opens. Much to both your surprise, there is a loud woof sound coming from inside. You both **lie** on the floor in shock.

This memory technique also works very well to remember guitar scales as below:

C Ionian starting from the A-string

C Ionian starting nom the A-string
e:5-7-8{
B:
G:}
D:
A:
<u>E</u> :

If we create words in groups of three digits using the Major system we get the following:

357(milk), 357(milk), 457(relic), 568(leech-off), 578(liquefy) 3 = m, 4 = r, 5 = 1, 6 = ch, 7 = k and q, 8 = f

Picture Dora the Explorer drinking her milk. She loves it so much she's going for a second helping of milk. As she reaches for the fridge to grab one out, she takes out an old relic instead. From inside the relic out jumps a huge leech that latches on to Dora. She tells the leech off for scaring her and liquefies it with help from her trusty monkey Boots.

# The keyboard

Piano lessons have been a part of many people's lives for generations. Today the piano is still one of the most popular instruments to play. According to a 2010 *LA Times* article, sixyear-olds who received keyboard instruction had more brain growth and finer motor skills than their peers. The piece also stated that 'learning to make music changes the brain and boosts broad academic performance'. So to sharpen the mind and improve memory, get in amongst music and play it rather than just listen to it.

For those of you otherwise unfamiliar with the keyboard, let's play the song 'You Are My Sunshine' by Charles Mitchell and Jimmy Davis (Paul Rice).

1. First you need to memorise the notes for the song. The notes are:

```
C (this one's middle C)
F
G
A
B-flat
C (high C)
D
```

A simple way of remembering these notes is to group and make words from them from the song below.

#### HOW TO LEARN (ALMOST) ANYTHING IN 48 HOURS

l	3	4	5	5	5	4	5	3	3
C	F	G	A	A	A	G	A	F	F
5	3	2	I	1	1	2	1	3	3
You	are	my	sun-	shine	my	on-	ly	sun-	shine
l	2	3	4	5	5	4	3	2	÷
F	G	A	B-flat	D	D	C	B-flat	A	
5	4	3	2	1	l	2	3	4	
you	make	me	hap-	Py	when	skies	are	gray	
ı	2	3	4	5	5	4	3	2	ı
F	G		B-flat	D	D	C	B-flat	A	F
г 5	4	A 3	D-nat 2	1	1 1	2	3	4	5
you'll		ver	know	dear	how	-	I	love	you
1 F 5 please	2 G 4 don't	3 A 3 take	4 B-flat 2 my	2 G 4 sun-	2 G 4 shine	3 A 3 a-	l F 5 way		

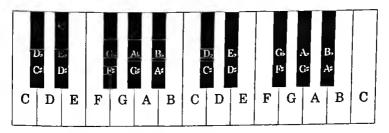
I've bunched the letters into groups of three notes, except when it made sense to use four letters to form 'GAFF' and complete the phrase for the song. Of course you can create your own grouping and ordering as long as you can make words out of the letters.

- 1. CFG cafe good
- 2. AAA AAA batteries
- 3. GAFF making a gaffe (mistake)
- 4. FGA fog around
- 5. BDD bad day
- 6. CBA Commonwealth Bank (Australia)
- 7. FGA fog around
- 8. BDD bad day
- 9. CBA Commonwealth Bank (Australia)
- 10. FFG fire and fog
- 11. ABG Abigail
- 12. GAF gave

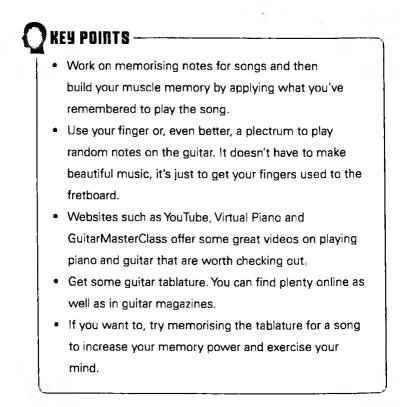
1. To memorise we will need to make a story with the words above in a sequence:

It's a beautiful day and the sun is shining. Your local **cafe** is **good** but you find **AAA batteries** inside your cup. Oops, it looks like someone made a **gaffe** and you've already swallowed them! You try and find the waiter but there is too much **fog around**. Suddenly it's turning into a **bad day** and you race into the nearest **Commonwealth Bank**, but it turns out there is **fog around** inside there as well. This **bad day** looks to continue at the **Commonwealth Bank** because now there is **fire and fog** inside! You stagger outside coughing and a gorgeous lady named **Abigail** approaches. She also happens to be the waiter from the cafe and tells you whoever **gave** you the coffee will be sacked.

2. The next step is to play the notes memorised in step 1 on the piano below. The letters on the keys indicate the notes for the song.



Having memorised the notes allows you to focus on building muscle memory for your fingers so that they start to learn where the notes on the piano are as you play the song.



#### CHAPTER II

# KNOWING MORE About...everything

'Without knowledge action is useless, and knowledge without action is futile.'—Abu Bakr Siddiq (ra)

TODAY WE ARE bombarded by information, meaning we have more to read, more to analyse, more to think about and more to discuss. To stop us feeling overwhelmed by this aspect of modern living we need to organise our information better so we can access it faster and more precisely. With traditional methods of rote learning, acquiring knowledge takes time. In using a systemised approach we can reduce that time and increase our retention of facts and data.

Questions to ask include:

- What knowledge are we trying to acquire?
- How many pieces of information are we trying to remember?
- Which technique is the best for the job?

#### HOW TO LEARN (ALMOST) ANYTHING IN 48 HOURS

### How to memorise countries and their capital cities

The quickest and most effective way to do this is to use a straight linking and association method.

Country	Capital	Association
Moracco	Rabat	You eat a lovely rabbit stew in Morocco.
Gabon	Libreville	There is a city that's a library where you are told to shut your gab and keep quiet.
Comoros	Moroni	You comb a rose and it transforms into a maroon colour.
Latvia	Riga	You work out your lat muscles rigorously in Latvia.
Ecuador	Quito	You will never quit until you reach the equator.
Dominica	Roseau	Dominic O'Brien smells a rose in Australia.
Oman	Muscat	Kevin Muscat says 'Oh man!' after losing a game to Sydney.
Switzerland	Bern	Roger Federer burns up the tennis court.
Malaysia	Kuala Lumpur	Koalas come from Malaysia.
Vietnam	Hanoi	You are annoyed when your bike gets stolen in Vietnam.

Some countries are easy to remember while others are more difficult because of the abstract wording of country or city. Use SMASHIN SCOPE to help make memorable stories. I may decide, for example, it's stronger for recall if I memorise Libreville, Gabon, by imagining my friend Gabriel standing on a library shelf.

## How to learn quiz questions and answers

To remember quiz questions and their answers:

- break up key words into images
- link each image
- review the associative story

# Example:

Q. What term describes an adult male swan?

A. Cob.

The words to associate and connect are: male swan and cob.

The male swan always eats corn on the cob.

Let's try another.

Q. What is the largest bone in the human body?

A. Femur.

The words to associate and connect are: largest bone, human body, femur.

Picture holding a bone as large as a human. It's so large and heavy that you lose control and drop it on a female.

Try memorising the following quiz questions and answers:

- 1. In computing what is RAM short for?
- 2. Which organ secretes insulin?
- 3. Who was the first actor to refuse an Oscar?
- 4. What is the famous business list that *Fortune* produces each year called?
- 5. In which year did Adolf Hitler become chancellor of Germany?
- 6. Who composed Peer Gynt?
- 7. Who was the youngest ever American president?

- 8. How many episodes of Faulty Towers were made?
- 9. What name is given to the hybrid fruit of tangerines and grapefruits?
- 10. What do the dots on a pair of dice total?
- 11. How high is a basketball hoop?
- 12. In photography what does SLR mean?
- 13. What is the motto of the SAS?
- 14. Which two countries signed up to the common market in 1973 alongside the UK?
- 15. How many years did Nelson Mandela spend in prison?
- 16. Which star is the nearest to Earth?
- 17. What is the nearest galaxy to the solar system?
- 18. Which nerve forms the link between the eye and the brain?
- 19. How many species of reptiles live in Antarctica?
- 20. In which year was the first FA Cup final held at Wembley?
- 21. What is agoraphobia the fear of?
- 22. How many kilograms make up a metric tonne?
- 23. On what date is American Independence day?
- 24. Who said, 'I think, therefore I am'?
- 25. In which country was cricketer Ted Dexter born?
- 26. What was the name of the policeman in Enid Blyton's *Noddy* books?
- 27. The clavicle is more commonly known as which bone?
- 28. What is the collective noun for a group of rhinoceroses?
- 29. Facing the bow of a boat, which side is port?
- 30. Who painted The Starry Night?

Answers: I. Random Access Memory; 2. pancreas; 3. George G. Scott; 4. Fortune 500; 5. 1933; 6. Edvard Grieg; 7. Theodore Roosevelt, aged forty-two; 8. twelve; 9. tangelo; 10. forty-two; 11. ten feet (3.048 m); 12. Single Lens Reflex; 13. Who Dares Wins; 14. Leland and Denmark; 15. Twentyseven; 16. the Sun; 17. Andromeda; 18. optic nerve; 19. none; 20. 1923; 21. open spaces; 22. one thousand; 23. 4 July; 24. René Descartes; 25. Italy; seven; 16. the Sun; 17. Andromeda; 18. optic nerve; 19. none; 20. 1923; 20. P. O. Plod; 27. collarbone; 28. a creati; 29. left; 30. Vincent van Gogh.

#### How to memorise quotes

Good quotes help us reflect on things and can pack a great deal of wisdom into a phrase or brief sentence. They are also one of the most popular forms of shared content on the Internet. As with quiz questions, memorising quotes uses association, but with the added difficulty of creating images for the person's name.

The approach is to:

- break up key words into images
- link each image
- connect images to the person.

## Example:

'You have to dream before your dreams can come true.' A. P. J. Abdul Kalam

Picture someone holding a gun next to your head telling you, 'You have to dream' or else. So you do that but before your dream can come true, you wake up. A man is standing next to you in **A. P. J.** singing Paula **Abdul**. You say: 'Kill me now.'

Try memorising these quotes:

- 1. 'Start by doing what's necessary; then do what's possible; and suddenly you are doing the impossible.' Saint Francis of Assisi
- 2. 'The best and most beautiful things in the world cannot be seen or even touched: they must be felt with the heart.' Helen Keller
- 3. 'It does not matter how slowly you go as long as you do not stop.' Confucius

- 4. 'Perfection is not attainable, but if we chase perfection we can catch excellence.' Vince Lombardi
- 5. 'You must be the change you wish to see in the world.' Mahatma Gandhi
- 6. 'I can't change the direction of the wind, but I can adjust my sails to always reach my destination.' James Dean
- 7. 'Quality is not an act, it is a habit.' Aristotle
- 8. 'To the mind that is still, the whole universe surrenders.' Lao Tzu
- 9. 'Give light, and the darkness will disappear of itself.' Desiderius Erasmus
- 10. 'If opportunity doesn't knock, build a door.' Milton Berle

## Scores and statistics

Sports fans love a good stat. When considering statistics identify what you want to remember—there are many things and combinations of things such as score, goal scorers, teams, date, time and venue.

#### Soccer

Sat 14.03.2015 Crystal Palace	3:1	Queens Park Rangers
Wilfried Zaha (CP)	21'	
James McArthur (CP)	40'	
Joel Ward (CP)	42'	
Matt Phillips (OPR)	83'	

From the above scores there are eleven different types of information to remember: day, date, month, year, team 1, team 2, team 1 score, team 2 score, goal scorer(s), goal scorer team, and goal in minute of match.

#### KNOWING MORE ABOUT ... EVERYTHING

## Images will need to be created for each:

Saturday (saturn) 14 (door) 03 (sumo) 2015 (nose, doll) Crystal Palace (a large palace made of crystal) Queens Park Rangers (the Queen deploying park rangers) 3:1 (mat) Wilfried Zaha (Prince William freed a zebra) 21 (net) James McArthur (Captain James Cook having McDonald's with your friend Arthur) 40 (rose) Joel Ward (hole in the wall) 42 (Arnie) Matt Phillips (welcome mat with built-in Phillips head screwdriver) 83 (foam)

Now for the fun in connecting the associative story:

The planet Saturn crashes down at your door. It falls on top of a sumo wrestler who ends up breaking his nose. As he turns around he is greeted by a lovely doll inside a large palace made of crystal. The Queen comes out of the palace with her park rangers on a long red mat. Leading the group is Prince William proudly riding his freed zebra. From his pocket he casts a net at Captain James Cook, who is eating Macca's with his mate Arthur. Both are trapped. A rose starts to appear from a hole in the wall—it's Arnie. He busts through the wall, jumps on the welcome mat, snatching up the Phillips head screwdriver, and rescues the two, landing safely on foam.

,

It may seem like a lot of work, but it only takes one story to be developed and visualised for all the details to be remembered and stored in our long-term memory. To make it easier, perhaps focus on memorising the teams, score and scorers.

See how you go creating stories for these statistics:

Sun 15.03.2015			
Everton	3:0	Newcastle United	
Manchester United	3:0	Tottenham	
Chelsea			
Sat 14.03.2015			
Burnley	1:0	Manchester City	
Arsenal	3:0	West Ham	
Leicester	0:0	Hull City	
Sunderland	0:4	Aston Villa	
West Brom	1:0	Stoke City	

#### Australian Rules football

To memorise AFL scores you can include: team 1, team 2, team 1 score, team 2 score, round, venue.

Round 1: MCG				
Richmond	98	86	Carlton	

The associative story would go something like this:

The tigers (Richmond) were eating blue m&m's (Carlton) when they realised it was beef (98), so they spat it out and started eating fish (86) instead. They dropped the rest of the uneaten fish in a cup of tea (round 1), and paraded it all around the MCG. If you're extra keen you can add further statistics such as attendance, date, goal scorers, best on ground and so on.

# Individual player statistics

Memorise the player's name. Kicks, handballs, marks and tackles can be linked together using any number technique such as the Dominic system or Major system.

Using the Major system our story is:

Reece Conca (picture him conquering Greece). As he conquers Greece he kicks a donut (12), then handballs a hockey (7) puck, eventually marking a hair (4) that came off a Carlton supporter who had one tooth (1).

Use your memory skills to create stories for the following individual player statistics.

	Richmond Football Club										
Player	Kicks	H'bails	Disposals	Marks	Tackies						
David Astbury	17	1	18	10	1						
Troy Chaplin	9	5	14	5	1						
Reece Conca	12	7	19	4	1						
Trent Cotchin	15	10	25	4	0						
Brett Deledio	10	10	20	3	3						
Shane Edwards	13	8	21	3	0						
Brandon Ellis	14	4	18	6	4						
Nathan Foley	4	7	11	2	1						
Ben Griffiths	8	3	11	7	5						
Shaun Grigg	9	13	22	4	2						
Dylan Grimes	2	2	4	3	1						
Shaun Hampson	4	10	14	2	3						
Bachar Houli	15	4	19	5	3						

#### HOW TO LEARN (ALMOST) ANYTHING IN 48 HOURS

Player	Kicks	H'balls	Disposals	Marks	Tackles
Jake King	3	5	8	1	5
Dustin Martin	18	3	21	5	1
Steven Morris	2	5	7	1	1
Chris Newman	13	4	17	5	1
Ricky Petterd	16	8	24	6	2
Jack Riewoldt	6	. 4	10	3	6
Matt Thomas	11	10	21	5	11
Ty Vickery	6	1	7	4	1
Nick Vlastuin	13	6	19	6	2

# 🔘 KEY POINTS -

- Identify what information you want to remember.
- Break down the information into bits to be memorised and create the images for them.
- Consider which technique works best for the task.
   Linking and association may work just as well as the Method of Loci.
- Practice with large sets of data so you create elaborate stories and connections, and remember more.
- Show off your skills to friends. This is a good way of testing your competence.

#### **CHAPTER 12**

# **BECOME A MEMORY ATHLETE**

'The healthiest competition occurs when average people win by putting in above-average effort.'—Colin Powell

EACH YEAR PEOPLE of many nations come together for the World Memory Championships, where participants sit and memorise for an allotted time. Once memorisation time finishes, a recall period is given allowing competitors to show what they remembered. The purpose of the competition is to see who has the best and most effective memory. It sounds extremely nerdy and only for *really smart* people. That's what I first thought, too, before entering it myself.

When I did I was shocked to see everyday, average people like you and me doing truly extraordinary things with their brain. This is what the World Memory Championships and this book are all about—the ordinary person doing extraordinary things. What's even more exciting is that the participants don't just remember hundreds of digits or randomly shuffled decks of playing cards, they take away skills to assist them in their everyday life—skills such as fast memorisation, brain training for mental performance and improved concentration and focus. People ask me about entering the World Memory Championships because they understand that taking memory training to a competitive level enhances mental capabilities and massively improves everyday performance.

Entering a memory championship will help you with:

- greater memory and recall
- improving focus and concentration
- self-discipline
- accountability
- accomplishing goals
- managing time better
- completing tasks faster.

The World Memory Championships comprise ten distinct events held over three days. Entrants compete in all ten events for the chance to be crowned the World Memory Champion.

Names and faces. Fifteen minutes memorisation. Thirty minutes recall.

Twelve faces are shown on one A3-sized sheet of paper with their first name and surname. You have to correctly memorise as many names as you can in fifteen minutes. Spell a name incorrectly and you lose a point!

Binary numbers. Thirty minutes memorisation. Sixty minutes recall.

Remember as many 0s and 1s in rows of thirty as you can. A one-digit mistake reduces your score to 15 out of 30. Two or more incorrect digits mean you score 0.

#### BECOME A MEMORY ATHLETE

One-hour numbers. Sixty minutes memorisation. Two hours recall. Numbers are presented in rows of forty digits. One digit wrong scores 20 out of 40. Two incorrect numbers mean you score 0.

Abstract images. Fifteen minutes memorisation. Thirty minutes recall. Five abstract images are displayed per row for a total of ten rows per page. For a correct row you get 5 points. A mistake means a deducted point.

Speed numbers. Five minutes memorisation. Fifteen minutes recall. Digits are presented in rows of forty. A one-digit mistake means you score 20. Two or more mistakes mean you score 0.

Historic/future dates. Five minutes memorisation. Fifteen minutes recall. Made-up dates are presented on multiple pages to be memorised. Points are given for correct date recall and deductions for mistakes made.

One-hour cards. Sixty minutes memorisation. Two hours recall. You can select as many decks of cards as you can memorise in . one hour. Results can vary from no decks memorised up to a whopping thirty decks!

*Random words*. Fifteen minutes memorisation. Thirty minutes recall. Four hundred words are presented in rows of twenty. Get one word incorrect and you score 10 out of 20. Two or more incorrect words mean you score 0. Spoken numbers. 200, 300 and 400 seconds. Up to twenty minutes recall. Digits of numbers are spoken by an official at one-second intervals for 200, 300 and 400 seconds. The person who has memorised the most consecutive numbers in a row from the very beginning wins the event.

Speed cards. Five minutes memorisation. Five minutes recall.

This is the competition finale. The winner is whoever can memorise a deck of randomly shuffled cards within five minutes. Just keep in mind that the current record (at time of writing) stands at 20.44 seconds by Simon Reinhard of Germany.

So the memory competition is not just about who can memorise the most, but who can memorise the most, most effectively, and fastest. My experience as a mental athlete helps me enormously when teaching others how to memorise effectively, without the need to go back and repeat again and again.

It's interesting, too, that the more I learned about memory, the more I got from speed reading—and vice versa. To help explain this let's turn to the speed numbers event of the Memory Championships.

There are various ways of using the Major system to memorise a row of forty digits. One way is to memorise two digits per location, which gives you twenty stories to remember per line of forty digits.

Location 1:	Location 2:	Location 3:	Location 4:
Front Door	Couch	TV	Window
[17]	[23]	<b>[97</b> ]	[67]

The story for the above can be something like this:

A dog (17) bites the front door (Loc. 1). A gnome (23) jumps up and down on the couch (Loc. 2). A bike (97) is ridden into the TV (Loc. 3). Chocolate (67) is smothered all over the window (Loc. 4).

Now most people could remember these stories if they spent time imagining them. But with only a few seconds to memorise them, you may forget part of a story, which means forgetting the number. And as there are twenty short stories to remember in a row of forty digits, there is a high possibility of making one mistake, or even two, out of that twenty.

To reduce this risk my approach was to memorise four digits at one location. This means ten stories to remember for each forty digits.

Location 1:	Location 2:	Location 3:	Location 4:
Front Door	Couch	τv	Window
[17 23]	[97 67]	[21 01]	[39 40]

The story for the above can now be something like this:

A dog (17) bites a gnome's (23) bottom at the front door (Loc. 1).

A bike (97) was painted with chocolate (67) on top of the couch (Loc. 2).

A net (21) was wrapped around a seat (01) to smash through the TV (Loc. 3).

A mop (39) was mopping away rice (40) surrounding the window (Loc. 4).

It's a little longer but now there is more of a storyline instead of very short connections using two digits. A storyline is always more effective than a simple link because we can relate to it, because it has *meaning*. It is much more difficult to create meaning or a storyline for one particular image, and there is simply not enough time in the competition and not enough elements to drive the story further. While these techniques both accomplish the same task in remembering a row of forty digits, the four-digit memorisation method is a far more effective strategy.

In fact, it's possible to memorise even more digits in a location. What if you were to try ten? This means making a story with five images linked to one another four times for each row. So if you only have four stories to remember per row of forty digits, chances are you will remember them—especially if your story is imaginative.

So what does this tell us about speed reading and memory? It tells us that they are essentially the same thing. The more stories we bunch together, the more effective the recall, which is proof of the saying 'A picture is worth a thousand words'.

The things you need to become memory champion are the same as those needed to excel in any other field whether it's competitive sports, business, education or entertainment. They include hard work, self-discipline, sound strategies, supportive, strong, positive people around you and a genuine passion and love for what you do.

# The World Memory Championships training program

Here is a program of activities to help you train for the World Memory Championships. For those who don't wish to enter the competition this is still a great brain-training program.

# Names and faces

- 1. Jump on a site such as Facebook or LinkedIn.
- 2. Find a page where it displays a list of people's names and their photograph.
- 3. Memorise their names using SMASHIN SCOPE through linking and association.
- 4. Start timing yourself both with memorising and recall. Try recalling the name by viewing their photograph only, ensuring you cover the name if it's directly under the photo.

# Binary numbers

- 1. Download binary digits file from tanselali.com. Or use the two pages of binary code here to make a start.
- 2. Memorise the following binary code using the Major system or Dominic system for the digits.

000 = 0100 = 4001 = 1101 = 5010 = 2110 = 6011 = 3111 = 7

3. Memorise the binary code in pairs (as below) in rows of thirty for five minutes.

100 111 (rock), 001 010 (ton), 000 011 (sumo), 111 001 (cat), 010 010 (nun)

As you get better, increase your memorisation time from five to ten minutes. Then from ten to twenty minutes.

# HOW TO LEARN (ALMOST) ANYTHING IN 48 HOURS

$\begin{smallmatrix} 1 & 1 & 0 & 0 \\ 0 & 0 & 1 & 1 \\ 0 & 0 & 0 & 0 \\ 1 & 1 & 0 & 0 & 0 \\ 1 & 1 & 0 & 0 & 0 \\ 1 & 1 & 0 & 0 & 0 & 1 \\ 1 & 0 & 0 & 0 & 1 & 1 \\ 0 & 0 & 0 & 1 & 1 & 0 \\ 0 & 0 & 1 & 1 & 0 & 0 \\ 1 & 0 & 0 & 0 & 1 & 1 \\ 0 & 0 & 0 & 1 & 1 & 0 \\ 0 & 0 & 1 $
0 1 1 1 1 1 0 0 1 1 1 1 0 0 1 1 1 1 1 0 0 1 1 1 1 0 0 1 0 1 1 1 0 0 1 1 1 1 0 0 1 1 1 1 1 0 0 1 1 1 1 1 0 1 1 1 1 1 1 0 1 1 1 1 1 1 1 1 1 1 1 1 1
$\begin{smallmatrix} 0 & 1 & 1 \\ 0 & 0 & 0 \\ 0 & 0 & 0 \\ 1 & 0 & 0 \\ 1 & 1 & 1 \\ 1 & 0 & 1 \\ 0 & 0 & 1 \\ 0 & 1 & 0 \\ 1 & 0 & 0 \\ 0 & 0 & 0 \\ 1 $
$\begin{smallmatrix} 0 & 0 & 0 \\ 0 & 0 & 1 \\ 1 & 1 & 1 \\ 0 & 0 & 1 \\ 1 & 1 \\ 0 & 0 & 1 \\ 1 & 0 & 0 \\ 1 & 1 \\ 0 & 0 & 0 \\ 1 & 1 \\ 1 & 0 \\ 0 & 0 & 1 \\ 1 & 1 \\ 0 & 0 \\ 1 & 1 \\ 1 & 0 \\ 0 & 0 \\ 1 & 0 \\ 0 & 0 \\ 1 & 0 \\ 1 & 0 \\ 0 & 0 \\ 1 & 0 \\ 1 & 0 \\ 0 & 0 \\ 1 & 0 \\ 1 & 0 \\ 0 & 0 \\ 1 & 0 \\ 1 & 0 \\ 0 & 0 \\ 1 & 0 \\ 0 & 0 \\ 1 & 0 \\ 0 & 0 \\ 1 & 0 \\ 0 & 0 \\ 1 & 0 \\ 0 & 0 \\ 1 & 0 \\ 0 $
$\begin{smallmatrix} 0 & 1 & 1 & 1 \\ 1 & 1 & 0 & 0 \\ 0 & 0 & 0 & 1 \\ 1 & 1 & 0 & 0 \\ 0 & 0 & 1 & 0 & 1 \\ 0 & 1 & 0 & 1 & 0 \\ 0 & 1 & 0 & 1 & 0 \\ 1 & 1 & 1 & 0 & 0 \\ 0 & 0 & 1 & 0 & 1 \\ 0 & 0 & 0 & 0 & 1 \\ 0 & 0 & 0 & 0 & 1 \\ 0 & 0 & 0 & 0 & 1 \\ 0 & 0 & 0 & 0 & 1 \\ 0 & 0 & 0 & 0 & 0 \\ 0 & 0 & 0 & 0 & 0$
1100111100001011111000001011111000001010
1111100010110111100000101011010010101010
$\begin{array}{c}1111\\110100000\\0011001110111111101000000$
$1 \\ 0 \\ 0 \\ 0 \\ 0 \\ 1 \\ 0 \\ 0 \\ 0 \\ 1 \\ 0 \\ 0$
$1 \\ 0 \\ 0$
$1 \\ 0 \\ 1 \\ 0 \\ 0 \\ 0 \\ 0 \\ 0 \\ 0 \\ 0 \\ $
$\begin{smallmatrix} 1 & 1 & 0 \\ 0 & 0 & 1 \\ 1 & 0 & 0 \\ 0 & 1 & 1 \\ 1 & 0 & 0 \\ 1 & 0 & 1 \\ 1 & 0 & 0 \\ 1 & 1 & 0 \\ 1 & 0 & 0 \\ 1 & 1 & 0 \\ 1 & 0 & 0 \\ 1 $
$\begin{smallmatrix} 0 & 1 \\ 0 & 1 \\ 0 & 0 \\ 0 & 0 \\ 1 \\ 0 & 0 \\ 0 & 0 \\ 1 \\ 0 & 0 \\ 1 \\ 0 & 0 \\ 1 \\ 0 & 0 \\ 0 \\ 0 \\ 0 \\ 0 \\ 0 \\ 0 \\ 0 \\ 0$
$\begin{smallmatrix} 0 & 1 \\ 0 & 1 \\ 0 & 0 \\ 0 & 1 \\ 0 & 1 \\ 0 & 1 \\ 0 & 1 \\ 0 & 1 \\ 0 & 0 \\ 0 & 1 \\ 0 & 0 \\ 0 & 1 \\ 0 $
$1 \\ 0 \\ 0 \\ 0 \\ 0 \\ 1 \\ 0 \\ 1 \\ 0 \\ 1 \\ 1$
$\begin{smallmatrix} 0 & 1 & 0 & 0 \\ 0 & 1 & 0 & 0 & 0 \\ 0 & 1 & 1 & 0 & 0 \\ 0 & 0 & 1 & 1 & 1 & 1 \\ 0 & 1 & 0 & 1 & 0 & 0 \\ 0 & 0 & 1 & 0 & 0 & 0 \\ 0 & 0 & 1 & 0 & 0 & 0 \\ 0 & 0 & 0 & 0 & 0 \\ 0 & 0 &$
$1 \\ 0 \\ 1 \\ 1 \\ 1 \\ 0 \\ 0 \\ 1 \\ 0 \\ 0 \\ $
$\begin{smallmatrix} 0 & 1 & 0 \\ 0 & 0 & 1 & 1 \\ 1 & 1 & 1 & 0 \\ 0 & 0 & 1 & 1 \\ 0 & 0 & 0 & 1 \\ 1 & 0 & 0 & 0 \\ 1 & 1 & 1 & 0 \\ 1 & 0 & 0 & 0 \\ 1 & 1 & 1 \\ 1 & 0 & 0 & 0 \\ 1 & 1 & 1 \\ 1 & 0 & 0 & 0 \\ 1 & 1 & 1 \\ 1 & 0 & 0 & 0 \\ 1 & 1 & 1 \\ 1 & 0 & 0 & 0 \\ 1 & 1 & 1 \\ 1 & 0 & 0 & 0 \\ 1 & 1 & 1 \\ 1 & 0 & 0 & 0 \\ 1 & 1 & 1 \\ 1 & 0 & 0 & 0 \\ 1 & 1 & 1 & 0 \\ 1 & 0 & 0 & 0 \\ 1 & 1 & 1 & 0 \\ 1 & 0 & 0 & 0 \\ 1 & 1 & 1 & 0 \\ 1 & 0 & 0 & 0 \\ 1 & 1 & 1 & 0 \\ 1 & 0 & 0 & 0 \\ 1 & 1 & 1 & 0 \\ 1 & 0 & 0 & 0 \\ 1 & 1 & 1 & 0 \\ 1 & 0 & 0 & 0 \\ 1 & 1 & 1 & 0 \\ 1 & 0 & 0 & 0 \\ 1 & 1 & 1 & 0 \\ 1 & 0 & 0 & 0 \\ 1 & 1 & 1 & 0 \\ 1 & 0 & 0 & 0 \\ 1 & 1 & 1 & 0 \\ 1 & 0 & 0 & 0 \\ 1 & 1 & 1 & 0 \\ 1 & 0 & 0 & 0 \\ 1 & 1 & 0 & 0 \\ 1 & 0 & 0 & 0 \\ 1 & 1 & 1 & 0 \\ 1 & 0 & 0 & 0 \\ 1 & 1 & 0 & 0 \\ 1 & 0 & 0 & 0 \\ 1 & 1 & 0 & 0 \\ 1 & 0 & 0 & 0 \\ 1 & 1 & 0 & 0 \\ 1 & 0 & 0 $
$\begin{smallmatrix} 0 \\ 1 \\ 0 \\ 0 \\ 0 \\ 0 \\ 0 \\ 0 \\ 0 \\ 0 \\$
$1 \\ 1 \\ 0 \\ 0 \\ 1 \\ 1 \\ 1 \\ 1 \\ 0 \\ 1 \\ 1$
$\begin{smallmatrix} 0 & 0 & 1 \\ 1 & 0 & 0 \\ 1 & 0 & 0 \\ 1 & 0 & 0 \\ 0 & 0 & 0 \\ 0 & 0 & 0 \\ 0 & 0 &$
$1 \\ 0 \\ 1 \\ 0 \\ 0 \\ 0 \\ 1 \\ 1 \\ 0 \\ 0 \\ $
$1 \\ 0 \\ 1 \\ 0 \\ 0 \\ 1 \\ 1 \\ 1 \\ 0 \\ 1 \\ 1$
$1 \\ 0 \\ 1 \\ 1 \\ 0 \\ 0 \\ 0 \\ 1 \\ 0 \\ 0 \\ $
0 1 0 1 1 0 1 1 1 1 1 0 1 1 0 1 1 0 1 0
$\begin{smallmatrix} 0 & 1 & 0 & 1 \\ 1 & 0 & 1 & 0 \\ 1 & 0 & 1 & 0 \\ 1 & 0 & 0 & 0 \\ 1 & 1 & 0 & 0 \\ 0 & 0 & 1 & 1 \\ 0 & 1 & 0 & 1 \\ 0 & 1 & 0 & 0 \\ 1 & 0 & 1 & 0 \\ 1 & 0 & 0 & 0 \\ 1 & 0 & 1 & 0 \\ 1 & 0 & 0 & 0 \\ 1 & 0 & 1 & 0 \\ 1 & 0 & 0 $
0111101000110000111001000001110000000110000
0 1 1 1 1 1 1 0 1 1 1 1 0 0 1 1 1 1 0 0 0 1 0 1 0 1 0 1 0 1 1 1 1 1 0 0 0 1 1 1 1 1 0 0 0 1 0 1 0 1 0 1 0 1 0 1 0 0 0 1 0 0 0 0
0001111100111111100100100001111100111111

#### BECOME A MEMORY ATHLETE

$\begin{smallmatrix} 0 & 0 & 0 \\ 0 & 0 & 0 \\ 0 & 0 & 0 \\ 0 & 0 &$	$\begin{smallmatrix} 0 & 1 & 0 \\ 0 & 1 & 1 \\ 0 & 0 & 0 \\ 1 & 1 & 0 \\ 0 & 1 & 1 \\ 1 & 1 & 0 \\ 0 & 0 & 1 \\ 0 & 0 & 1 \\ 0 & 0 & 1 \\ 0 & 0 \\ 1 & 0 \\ 1 & 0 \\ 0 & 1 \\ 0 & 0 \\ 1 & 0 \\ 1 & 0 \\ 0 & 1 \\ 0 & 0 \\ 1 & 0 \\ 0 & 1 \\ 0 & 0 \\ 1 & 0 \\ 0 & 1 \\ 0 & 0 \\ 1 & 0 \\ 0 & 1 \\ 0 & 0 \\ 1 & 0 \\ 0 & 1 \\ 0 & 0 \\ 1 & 0 \\ 0 & 1 \\ 0 & 0 \\ 1 & 0 \\ 0 & 1 \\ 0 & 0 \\ 1 & 0 \\ 0 & 1 \\ 0 & 0 \\ 1 & 0 \\ 0 & 1 \\ 0 & 0 \\ 1 & 0 \\ 0 & 1 \\ 0 & 0 \\ 1 & 0 \\ 0 & 0 \\ 1 & 0 \\ 0 & 0 \\ 1 & 0 \\ 0 & 0 \\ 1 & 0 \\ 0 & 0 \\ 1 & 0 \\ 0 & 0 \\ 1 & 0 \\ 0 & 0 \\ 0 & 0 \\ 1 & 0 \\ 0 & 0 $	$\begin{smallmatrix} 0 & 0 \\ 0 & 1 \\ 1 & 1 \\ 0 & 0 \\ 0 & 0 \\ 1 & 1 \\ 1 & 1 \\ 1 & 0 \\ 1 & 0 \\ 1 & 1 \\ 1 & 1 \\ 1 & 0 \\ 0 & 1 \\ 0 & 1 \\ 0 & 1 \\ 1 & 1 \\ 1 & 0 \\ 1 & 0 \\ 1 & 1 \\ 1 & 1 \\ 1 & 0 \\ 1 & 0 \\ 1 & 1 \\ 1 & 1 \\ 1 & 0 \\ 1 & 0 \\ 1 & 1 \\ 1 & 1 \\ 1 & 0 \\ 1 & 0 \\ 1 & 0 \\ 1 & 1 \\ 1 & 0 \\ 1 $	$1 \\ 0 \\ 0 \\ 0 \\ 1 \\ 1 \\ 1 \\ 1 \\ 0 \\ 1 \\ 0 \\ 1 \\ 0 \\ 1 \\ 0 \\ 0$	$1 \\ 0 \\ 0 \\ 1 \\ 1 \\ 0 \\ 0 \\ 0 \\ 1 \\ 0 \\ 0$	$\begin{smallmatrix} 0 & 0 \\ 0 & 1 \\ 1 & 1 \\ 1 & 0 \\ 0 & 0 \\ 0 & 1 \\ 0 $	0	$\begin{smallmatrix} 0 & 1 \\ 0 & 1 \\ 1 & 1 \\ 1 & 0 \\ 0 & 0 \\ 0 & 1 \\ 0 & 1 \\ 1 & 0 \\ 1 $	0000110011001111111000000011001100111001110011100111001110000	$\begin{smallmatrix} 0 & 0 \\ 0 & 1 \\ 0 & 0 \\ 0 & 0 \\ 1 \\ 1 \\ 0 \\ 1 \\ 0 \\ 0 \\ 1 \\ 0 \\ 0 \\$	$\begin{array}{c}1 \\ 0 \\ 0 \\ 1 \\ 0 \\ 0$	$\begin{smallmatrix} 0 & 1 & 0 \\ 0 & 1 & 0 \\ 1 & 1 & 1 & 1 \\ 1 & 1 & 1 & 0 \\ 1 & 0 & 1 & 0 \\ 1 & 0 & 0 & 0 \\ 1 $	$\begin{smallmatrix} 0 & 1 & 1 & 1 \\ 0 & 1 & 0 & 1 \\ 0 & 1 & 0 & 0 \\ 1 & 1 & 0 $	$1 \\ 0 \\ 0 \\ 0 \\ 0 \\ 0 \\ 0 \\ 1 \\ 1 \\ 0 \\ 1 \\ 0 \\ 0$	110101101001100101011010111001011000010000	$\begin{smallmatrix} 0 & 0 & 1 \\ 1 & 1 & 1 \\ 1 & 0 & 0 \\ 1 & 1 & 0 \\ 0 & 0 & 0 \\ 1 & 0 & 0 \\ 0 & 0 & 0 \\ 1 & 0 & 0 \\ 0 & 0 & 0 \\ 1 & 0 \\ 0 & 0 \\ 0 & 0 \\ 1 & 0 \\ 0 & 0 $			1010001110011100001110000111000011100001111		1 1 1 1 0 0 0 1 1 1 0 0 0 1 1 1 0 0 0 1 1 1 0 0 0 1 1 1 1 0 0 0 1 1 1 1 0 0 0 1 1 1 1 0 0 0 1 1 1 1 0 0 0 1 1 1 1 0 0 0 1 1 1 1 0 0 0 1 1 1 1 0 0 0 1 1 1 1 0 0 0 1 1 1 1 0 0 0 1 1 1 1 0 0 0 1 1 1 0 0 0 1 1 1 0 0 0 1 1 1 0 0 0 1 1 1 0 0 0 1 1 1 0 0 0 1 1 1 0 0 0 1 1 1 0 0 0 1 1 1 0 0 0 1 1 1 0 0 0 1 1 1 0 0 0 1 1 1 0 0 0 1 1 1 0 0 0 0 1 1 0 0 0 0 1 1 0		1 1 0 0 0 0 0 0 0 0 0 0 0 0 0 0 0 0 0 0	0 0 1 1 1 1 1 1 1 1 0 0 1 1 0 0 1 1 0 0 0 1 0	) <sup>1</sup> (0 1 (0 1 1 1 1 0 (0 1 1 0 (0 1 1 1 1 1 1 1 1 1 1 1 1 1 1 1	1       1         1       1         1       1         1       1         1       1         1       1         1       1         1       1         1       1         1       1         1       1         1       1         1       1         1       1         1       1         1       1         1       1	i () i () i () i () i () i () i () i ()	) ( ) ( ) ( ) ( ) ( ) ( ) ( ) ( ) ( ) (		0 0 0 0 0 0 0 0 1 1 1	
	-		-	-	_										-			-	-		-	-		-		-				
-	-		-			_	-					_		-			_			-	•		-			0	0	0		
•	_				_		-	-					-	0	-	1										-	-			
0	0	0	1	1	0		0	0	0	1	0	0	1	1	0	0 1	0 0	1 0	0 0	1	0 1	0	1	0	1 1	0	0	1 1	1	
0	1	0	0	0	0	1 0	1	0	0	0	1 0	1	0	1 0	0	1 0	U O	1	1	1	0	1	Ö	1	ò	Ö	-	0	1	
u 0	1	0	0	1	1	1	1	1	0	1	1	1	1	1	1	Ō	1	0	1	1	0	0	1	0	1		-		1	
1	1	1	1	1	1	1	1	1	1	0	0	٥	0	٥	1	0	0	0	0	0	0	1	1	0	1	0	0	1	1	

.

# One-hour numbers

- 1. Download the random numbers file from tanselali.com.
- 2. Memorise six decimal digits per location for twenty minutes, then go back and review for ten minutes. Repeat this process for a total of one hour. There are various ways of doing this. You may prefer to memorise for ten minutes, then go back and review—just don't memorise for one hour straight, you'll become tired and may end up forgetting everything!
- 3. Memorise numbers in groups of three pairs, and in rows of forty. For the last four digits of each row you can use the Dominic system.

```
4712037122946340315909488277103566271978
[471203] [712294] [634031] [590948] [827710] [356627]
[1978]
```

It makes sense to use more digits in a location for one-hour numbers so you have fewer stories and locations to remember.

# Abstract images

- 1. Download samples from tanselali.com.
- 2. Memorise by linking each abstract image together in a row of five.
- 3. Memorise for fifteen minutes straight.
- 4. Test your recall.

# Speed numbers

- 1. Download the random numbers file from tanselali.com.
- 2. Memorise for five minutes straight using any method you prefer. Five minutes of memorisation with no review helps

strengthen your longer term memory and allows you to memorise more. At first you'll make a lot more mistakes but with practice you'll get a whole lot better.

Historic/future dates

- 1. Download the random dates file from tanselali.com.
- 2. Memorise as many dates as you can in five minutes using any number system.
- 3. Here are the sorts of things you're likely to find:

1971: a cat jumped over the fence.

2012: a mobile phone floats on water.

1766: Peter Pan flies over Antarctica.

1335: the first painting of a chimpanzee is sold to a merchant in France.

1818: wife divorces husband for forgetting wedding anniversary.

#### One-hour cards

- 1. Have shuffled decks of cards ready. (The number depends on how many you would like to memorise in an hour.)
- 2. Download recall sheets from tanselali.com and print them out.
- 3. Memorise three cards per location for twenty minutes, then go back and review for ten minutes. Repeat this process for a total of one hour. There are various ways of doing this and you may even choose to memorise four decks, then review and repeat the process.

### Random words

- 1. Download random words list from tanselali.com.
- 2. Practise by memorising two words per location for fifteen minutes.
- 3. Spend thirty minutes to recall the memorised words in order.
- 4. Go back and review your mistakes: visualise them.
- 5. Memorise again for another fifteen minutes.
- 6. Repeat step 4 to remove any mistakes.

## Spoken numbers

- 1. Go to tanselali.com and download the spoken numbers file.
- 2. Press start and, using your number and location systems, memorise as many numbers spoken at one second intervals as you can.
- 3. When the numbers have all been spoken, write down as many as you can recall. Recall from the first number onwards, because any number not memorised after that is where you stop scoring.


# Speed cards

- 1. Have two decks of playing cards ready—one deck shuffled and the other deck in suit order.
- 2. Have a stopwatch ready to time yourself.
- 3. Start your stopwatch upon memorisation of the deck of shuffled cards.
- 4. Stop the clock once you've finished the memorisation.
- 5. Pick up the ordered deck of playing cards.
- 6. Start your five-minute timer and rearrange the ordered cards to match the memorised first deck.

7. When five minutes is up, or as soon as you've completed rearranging your ordered deck, put both decks side by side and flip them over, card by card, at the same time. If you have memorised and ordered the deck correctly, the cards should be identical as you flip. If they are not, then you have either made a memorisation mistake or memorised from the bottom up, in which case turn the re-ordered deck upside down and flip both decks over that way.

# KEY POINTS

- Memory Championships training can fast-track effective memorisation.
- Adding more information to be remembered into one location makes it more memorable.
- Speed reading and memory engage in the same brain function—converting abstract to image.
- Self-discipline, hard work, and practice, practice and more practice will make you a memory champion.



# PUT YOUR MEMORY TO WORK

'Everything is practice.'-Pele

#### DID AON KUOMS

When awake, the human brain produces enough electricity to power a small lightbulb. NOW THAT YOU have learned the principles, the techniques and their many applications, it's time to practise these new skills. This section will provide hours of fun and ensure that you make the most of your amazing mind. Just remember to build the memory foundation first by using SMASHIN SCOPE before applying memory techniques.

#### **SMASHIN SCOPE**

Create stories using the following:

pencil + door + lemons excited + television + leaves exasperated + conundrum + toys fork + windows + shower + web cabinet + excellent + noodles + deluxe

#### PUT YOUR MEMORY TO WORK

disturbance + sensitivity + immaculate + technique forest + computer + brochure + painting + kite diligence + football + absence + playground + cloth fascination + golf + humorous + exhibition + freak

intelligence + strictness + beauty + adoration + idiosyncrasy

#### Speed reading test

Have a stopwatch ready and hit start when you begin reading the following article. When you come to the end hit stop and record your time. Follow the instructions to get your reading speed in words per minute (WPM).

# The deepest dispute in education is based on a mistake Daniel Kilov

In what must be now the most watched talk on the Internet (and likely all of human history: what other speech could have reached twenty-six million viewers?) Sir Ken Robinson calls for a revolution in the way we are educating children. He calls for a move away from fact-filled curricula and instead champions the teaching of creativity. He does not offer much in the

#### HOW TO LEARN (ALMOST) ANYTHING IN 48 HOURS

way of a positive vision of what this revolutionary classroom would look like, but others using his talk as a rallying point often speak in terms of 'twenty-first century learning skills' which include information literacy, critical thinking, analysis and creative thinking.

The putative dispute between defenders of fact-based learning and advocates of twenty-first century thinking skills is, however, based on a false dichotomy, and this dissolves once we understand the relevant science of memory. A synthesis of these views, as we will see below, suggests that the best way to promote twenty-first century skills is to embrace Art of Memory techniques from 500 BC.

Supporters of twenty-first century learning skills conceive of thinking skills as being, in some important way, beyond the mere accumulation of memorised facts. Scientific research, however, has determined that memory is central to complex cognitive processes such as thinking and problem solving.

The ability to sift through and critically appraise the value of information in any subject cannot be acquired without a significant body of knowledge in that area. The scientist George Miller demonstrated the importance of background knowledge to the use of reference materials, for instance, by asking a group of students to use a dictionary to learn new words. The results are humorous but clearly demonstrate the pitfalls of the anti-fact philosophy:

- 'Mrs Morrow stimulated the soup.' (Meaning: she stirred it up.)
- 'Our family erodes a lot.' (Meaning: they eat out.)

142

#### PUT YOUR MEMORY TO WORK

- 'Me and my parents correlate, because without them I wouldn't be here.'
- 'I was meticulous about falling off the cliff.'
- 'I relegated my pen pal's letter to her house.'

If we really want to be able to understand and appraise information that comes our way we cannot be content just to look it up on Google.

Even something like ability in chess, often considered a game of pure reasoning and abstract strategy, depends crucially on memory. Herbert Simon, whose research in this area won him a Nobel Prize, demonstrated in a series of experiments that chess ability relied not on IQ or raw mental processing power but on that player's memory bank of typical chess positions and sequences.

In these experiments, players of various levels were shown different configurations of boards from high-level chess games. The participants were then asked to reconstruct the boards from memory. The results were astonishing. Chess experts were able to recall the configurations of the chess pieces almost perfectly. Novice players could only recall about a third of the pieces. The reason for this is that the expert chess players saw the board in a completely different way. Their vast memories of previous chess games meant that the configurations of all pieces had meaning. The superior memory ability of the chess experts was not just a by-product of expertise, it was the essence of their expertise.

For expert players, the source of their skill is what they can remember about a game and the way that those memories influence how they perceive the board in front of them.

143

Similar results have been found across a range of different disciplines.

This should come as no surprise. No creative idea that has changed the way we view the world has been invented in a vacuum of knowledge: Nobel Prize winners developed their insights only after years spent accumulating knowledge. If their memories of their disciplines were lost to them, say through amnesia, so too would be their creative capacities and information literacy skills.

If expert skill, and the creativity it entails, lies in the accumulation of vast stores of knowledge then anything that is going to increase our capacity to form memories and the speed with which we do it should be treasured. This is true even for those of us without aspirations to become world-class experts. All of our mundane, everyday projects depend crucially on memory. Imagine, for instance, being able to absorb foreign language vocabulary like a sponge, internalising the words needed to speak a new language in weeks rather than years.

Real-life examples of high-speed learning exist. Every year, athletes gather from all over the world to compete in the World Memory Championships and, every year, they demonstrate startling learning abilities. One competitor at the first World Memory Championships, Bruce Balmer, taught himself 2000 foreign words in a single day. Another competitor from the 1999 World Memory Championships famously taught himself Icelandic in only one week and then went on a talk show in that language. The most remarkable thing about these individuals, however, is that there is nothing special about them at all. Rather, they all employ a small set of simple techniques, known collectively as the Art of Memory.

The techniques of the Art of Memory originated in Ancient Greece. They were almost universally practised by the thinkers of the ancient world who believed that mnemonic training was essential to the cultivation of one's memory, focus and creativity. Creativity was an act of synthesis that could only occur within the mental playground of a trained mnemonist. Appropriately, in Greek mythology, Mnemosyne, the goddesses of memory, was the mother of the muses, the goddesses of creativity.

These techniques formed the cornerstone of western education and were employed and advocated by thinkers like Thomas Aquinas, Petrarch, Giordano Bruno, Francis Bacon, Gottfried Leibniz and René Descartes. For most of the history of education, the view of memorisation was one entirely alien to those of us concerned with so-called twenty-first century learning skills. The deepest dispute in modern educational debate is based on a mistake: If we really want to promote the abilities of critical reasoning and creativity then we would do well to recognise that the right place for the art of memory is not in memory competitions or in history books but in our classrooms and workplaces.

Stop timer! 1038 words

Divide 1038 by the time it took you to read: e.g.  $1038 \div 5$  minutes = 207 WPM.

145

## Languages

Memorise how to say 'hello' to others in other languages.

Arabic m Armenian ba Australian Aboriginal lar	adiyass (informal) tena yste'lle'gn (formal). arhaban. arev (hello). nguages	
Armenian ba Australian Aboriginal lar	arev (hello).	
Australian Aboriginal lar		
	nguages	
Adnyamathanha nh (South Australia)	nhangka, nhangka warntu? (how are you?)	
Kalaw Lagaw Ya ya (Torres Strait)	awa, ngi midh? (how are you?)	
Pitjantjatjara w (Central Australia)	rai, wai palya? (how are you?)	
Wiradhuri (New yi South Wales)	iradhu marang, yamandhu marang? (how are you?)	
Bengali (India) n	amaskar (hello).	
Bulgarian z	dra veite (pron. zdrah veytej)	
	Cantonese: nei ho or lei ho (pron. ne ho or lay ho); Aandarin: nǐ hāo (pron. nee how). Tone is very important.	
1 1	ook (informal), dobro jutro (morning), dobar lan (day), dobra večer (evening), laku noć (night).	
Czech d	lobry den (formal), ahoj (informal; pron. ahoy).	
Danish h	iej (informal; pron. hi), goddag (formal).	
Dhivehi (Maldives) k	ihineth.	
Dutch h	noi (very informal), goedendag (formal).	
Dzongkha k (Bhutan)	kuzu-zangpo.	
Estonian ti	ere päevast (good day).	
Fijian t	pula uro (informal), bula vinaka (formal).	
Finnish r	noi, tervé or hei (informal); mitā kuuluu? (how are you?)	
French a	allo, bonjour (formal); bonsoir (good evening).	

Gaelic	dia duit (informal, literally God be with you).	
Georgian	gamardjoba (pron. gah-mahr-joh-bah).	
German: traditional	hallo (informal), guten tag (formal, pron. gootan taag), tag (very informal).	
German: Austrian and Bavarian	grūß Gott (pron. gruess got), servus (informal, pron. zair-voos).	
Greek	yassou (informal, pron. yah-soo), yassas (plural, formal, yah-sas), kalimera (good morning), kalispera (good afternoon, pron. kalee-spe-rah).	
Gujarati (India)	namaste, namaskar, kemcho.	
Hawaiian	aloha.	
Hebrew	shalom (hello, goodbye, peace), ma korae? (informal, what's happening?)	
Hindi	namaste.	
Indonesian	halo (hello), selamat pagi (morning), selamat siang (afternoon), selamat malam (evening).	
Italian	buon giorno (morning, pron. bwohn geeornoh), buon pomeriggio (afternoon, pron. bwohn poh-meh- reejee-oh), buona sera (evening, pron. bwohna sehrah).	
Japanese	ohio (informal), ohio gozaimasu (morning, pron. o-hi-yo go-zai-mass), konichi ha (afternoon, pron. kon-nee- chee-wa), konbanha (evening, pron. kon-ban-wa).	
Konkani (Goa, India)	namaskar, namaskaru (formal); dev baro dis div (informal).	
Korean	eotteoke jinaesimnikka? (How are you?)	
Latin	salve (sing., pron. sal-way), salvete (pl., pron. sal-way- tay), ave (sing., formal, pron. ar-way), avete (plural, formal, pron. ar-way-tay).	
Maltese	merhba (welcome), bonģu (good morning), bonswa or il-lejl it-lajjeb (good evening).	
Maori	kia ora (hi), tena koe, morena (good morning).	
Marwari (India)	khammaghani, ram ram sa.	
Persian (Farsi)	salaam, do-rood.	

Pig Latin	eyhay (informal), ellohay (formal).
Polish	cześć (hi, pron. cheshch), dzień dobry (good morning, pron. jeyn dob-ry).
Portugese	oi, boas, olà, bom dia, bons dias (good morning, good day); boa noite, boas noites (good evening, good night).
Punjabi (India, Pakistan)	sat sri akal.
Romanian	salut, buna dimineata (formal, morning), buna ziua (formal, daytime), buna seara (formal, evening); buna (pron. boo-nah).
Russian	Privet! (informal, pron. pree-vyet), zdravstvuyte (formal, pron. zdra-stvooy-tyeh).
Samoan	malo (informal), talofa (formal).
Spanish	hola (pron. o-la), buenos días (good morning), buenas tardes (good afternoon), buenas noches (good night).
Swahili (Tanzania, Kenya)	habari.
Urdu	adaab, salam (informal), salam alei kum (formal).

# Memorise more Chinese phrases.

Pinyin	English
Bang wo yixiă.	Give me a hand.
Yìzhi wang qián zou.	Go right ahead.
Lǚtů yúkuài.	Have a good trip.
Zhủ nĩ yì tiân guò de yúkuài.	Have a nice day.
Zài lài yígè.	Have another one.
Nĩ zuò wán le ma?	Have you finished?
Tā méi kòng.	He doesn't have time.
Tā xiànzài yǐjīng zài lù shàng le.	He is on his way.
Nĩ hảo ma?	How are you doing?

Pinyin	English
Nĩ yào dāi duōjiŭ?	How long are you staying?
Duōshǎo qián?	How much?
Wǒ duì tā zháomí le.	I am crazy about her.
Wǒ zài làngfèi shíjiān.	I am wasting my time.
Wõ néng zuò.	I can do it.
Wǒ jiǎnzhí bùnéng xiāngxìn.	l can't believe it.
Wō bù nêng zài dễng le.	l can't wait.
Wǒ méi shíjiān le.	I don't have time.
Wǒ yĩ gè rén dõu bủ rènshi.	l don't know anybody.
Wô bủ xĩhuan.	l don't like it.
Wǒ rènwéi búshì.	I don't think so.
Wǒ gānjué hāo duō le.	I feel much better.
Wō zhǎo dào le.	I found it.
Wǒ tǎoyàn nǐ!	i hate you!
Wǒ xīwàng rúcǐ.	l hope so.
Wŏ zāo zhīdào le.	I knew it.
Wǒ ài nǐ.	l love уон.
Wǒ zhủyì dào le.	noticed that.
Wǒ míngbái le.	I see.
Wǒ rènwéi shì zhèyàng de.	think so.
Wǒ xiāng gen tā shuō huà.	I want to speak with him.
Wǒ yíng le.	l won.
Qĩng gēi wǒ yì bei kāfēi.	I would like a cup of coffee, please.
Wǒ è sǐ le.	I'm hungry.
Wǒ yào zou le.	l'm leaving.
Duì bu qǐ.	I'm sorry.
Wŏ xíguàn le.	I'm used to it.

Pinyin	English
Wǒ huì xiǎngniàn nǐ de.	I'll miss you.
Wö shìshì kàn.	1'll try.
Wǒ hěn wuliáo.	I'm bored.
Wǒ hěn máng.	I'm busy.
Wǒ wán de hěn kāixīn.	I'm having fun.
Wǒ zhūnbèi hǎo le.	l'm ready.
Wǒ míngbái le.	l've got it.
Zhēnshì nányi zhìxìn!	It's incredible!
Hěn yuǎn ma?	Is it far?
Méiguanxi.	It doesn't matter.
Wén qîlái hěn xiāng.	It smells good.
Shì shíhou le.	It's about time.
Méi shìr.	It's all right.
Hěn jiǎndān.	It's easy.
Hěn hảo.	It's good.
Lí zhè hěn jìn.	It's near here.
Méi shénme.	It's nothing.
Gāi zŏu le.	It's time to go.
Nà shì būtóng de.	It's different.
Hěn yðuqù. (very informal)	It's funny.
Nà shì bủ kěnéng de.	It's impossible.
Hái xíng.	It's not bad.
Bù nán.	It's not difficult.
Bù zhí dé.	It's not worth it.
Hěn míngxiăn.	It's obvious.
Håishì yiyång de.	It's the same thing.
Lún dào nĩ le.	it's your turn.

Pinyin	English
Wǒ yẻ yíyàng.	Me too.
Hái méiyǒu.	Not yet.
Fangsöng!	Relax!
Mingliān jiàn.	See you tomorrow.
Tā shi wǒ zuì hǎo de péngyǒu.	She is my best friend.
Tā zhēn côngmíng.	She is so smart.
Màn dianr!	Slow down!
Gàosu wǒ.	Tell me.
Duō xiě.	Thank you very much.
Zhè yàng de shìqing jīngchāng fāshēng.	That happens.
Gòu le.	That's enough.
Hěn yôuqů.	That's interesting.
Duì le.	That's right.
Zhé shi zhēn de.	That's true.
Zhèlí rén hěnduō.	There are too many people here.
Tâmen hùxiâng qĩngmù.	They like each other.
Kàolů yí xià.	Think about it.
Tài zāogāo la!	Too bad!
Děng děng wð.	Wait for me.
Nĩ shuō shěnme?	What did you say?
Nî rènwéi zěnyàng?	What do you think?
Tā zài shuō xiē shénme?	What is he talking about?
Duō huài de tiāngì!	What terrible weather!
Zěnme la?	What's going on/ happening / the problem?
Jīntiān jī hào?	What's the date today?
Nĩ qủ nă lĩ?	Where are you going?

Pinyin	English
Tā zài nă II?	Where is he?
Nĩ tài xìngji le.	You are impatient.
Nĩ kàn shàngqủ hěn lèi.	You look tired.
Nĩ ràng wô dà chĩ yì jĩng.	You surprise me.
Nī fēngle.	You're crazy.
Bié kèqi.	You're welcome.
Nĩ zõng shì duì de.	You're always right.
Nĩ de xĩngíng bù hào.	You're in a bad mood.
Nī zài sāhuāng.	You're lying.
Nĩ cuòle.	You're wrong.
Wasail	Wow!

# Memorise more French phrases.

French	English
Comment allez-vous?	How are you?
Tout à coup.	All of a sudden.
Tu m'étonnes.	Tell me something I don't know.
Quand on parie du loup.	Speak of the devil.
Je n'ai pas les moyens.	l can't afford it.
Tu te rends compte?	Can you imagine?
Je n'en veux pas.	l don't want it.
Vous essayez de m'avoir.	You're cheating me.
Je ne suis pas intéressé.	I'm not interested.
D'accord, je la prends.	OK, I'll take it.
Revenons à nos moutons	Let's get back to the subject at hand.
Pourrais-je avoir un sac?	Can I have a bag?
Je n'ai fait rien de mal.	I haven't done anything wrong.

French	English
C'est une erreur.	It is a misunderstanding.
Où m'emmenez-vous?	Where are you taking me?
Tu m'as tellement manqué!	I missed you so much.
À plus tard.	See you later.
Vous etes très gentil.	You're very kind.
Il faut que je parte.	I have to go.
Je reviens tout de suite.	I will be right back.
Je n'en sais rien.	l have no idea.
J'arrive!	I'm on my way!
Qu'est-ce que c'est?	What is this?
Que faites-vous dans la vie	What do you do for a living?
Allez!	Oh, c'mon!
J'ai faim.	I'm hungry.
J'ai le cafard.	I'm feeling down.
Tu t'en sors?	You managing OK?
Je n'en crois pas mes yeux.	I can't believe my eyes.
J'en mettrais ma main au feu!	I'd bet my life on it.
Allez savoir pourquoi.	Your guess is as good as mine.
Ça vous dit?	Are you up for it?
Ça te changera les idées.	It'll take your mind off things.
N'importe quoi!	That's nonsense!
Ca vous plait?	Do you like it?
J'espère que c'est vrai.	I hope that is true.
Quelle heure est-il?	What time is it?
Donne-moi ça.	Give me this.
Que'est ce qui ne va pas?	What is wrong?
Ce n'est pas ma faute.	It's not my fault.

French	English
Ça ne fait rien.	Never mind, it doesn't matter.
Ce n'est past terrible.	It's not that great.
Je suis perdu.	l'm lost.
Sans blague.	Seriously, all kidding aside.
Aidez-moi, s'il vous plaît.	Please help me.
Tiens!	Here you go! (when giving something)
Vraiment!	Really!
Regarde!	Look!
Dépêche-toi!	Hurry up!
Je vais vous aider.	I am going to help.
Vous pouvez marcher?	Can you walk?
Vous pouvez manger tout seul?	Can you feed yourself?
J'ai mal!	It hurts!
C'est dangereux.	It's dangerous.
Faites attention!	Take care!
C'est froid.	It's cold.
C'est chaud.	It's hot.
N'allez pas par là!	Don't go this way!
Arrêtez!	Stop that!
Laissez-moi tranquille!	Give me a break! / Leave me alone!
Je ne l'ai pas fait intentionnellement.	l didn't do it on purpose.
Ce n'est pas ma faute.	This is not my fault.
Faites-le vous-même.	Do it yourself.
Tu es completement débile.	You're a complete moron.
Quelle nourriture aimes-tu?	What food do you like?
Où suis-je?	Where am I?
Avez-vous de la monnaie, s'il vous plaît?	Do you have change, please?

French	English
Quelle est la date aujourd'hui? / Quel jour c'est?	What's the date today?
De quel pays tu viens?	What country are you from?
Nous ne parlons pas chinois.	We can't speak Chinese.
Je suis étudiant.	I am a student.
C'est dans quelle rue?	In which street is it?
Je parle anglais.	l speak English.
C'est la vie!	That's life!
Bon voyage!	Have a good trip!
Vous avez un plan?	Do you have a map?
Tu fais quoi?	What are you doing?
Tu pars quand?	When are you leaving?
Comment tu t'appelles?	What is your name?
Quel age as-tu? (formal) Tu as quel age? (informal)	How old are you?
Je voudrais l'addition, s'il vous plait.	1 would like the bill, please.
Je préfère du fromage blanc.	I prefer fresh cheese.
Je suis perdu. Pouvez-vous m'aider, s'il vous platt?	l am lost. Can you help me, please?
Ou sont les taxis, s'il vous plait?	Where are the taxis, please?
Combien je vous dois?	How much do I owe you?
Combien ça coûte?	How much does that cost?
Fais de beaux reves.	Sweet dreams.
Quoi de neuf?	What's new?
Ça n'est pas grave!	No problem!
Pas grand chose.	Nothing much.
Un moment s'il vous plait.	One moment, please.
Viens avec moi!/ Venez avec moi! (polite)	Come with me!

# Countries and their capital cities

A		
Afghanistan: Kabul	Albania: Tirana	Algeria: Algiers
Andorra: Andorra la Vella	Angola: Luanda	Antigua and Barbuda: Saint John's
Argentina: Buenos Aires	Armenia: Yerevan	Australia: Canberra
Austria: Vienna	Azerbaijan: Baku	
B	See. 1	
Bahamas: Nassau	Bahrain: Manama	Bangladesh: Dhaka
Barbados: Bridgetown	Belarus: Minsk	Belgium: Brussels
Belize: Belmopan	Benin: Porto-Novo	Bhutan: Thimphu
Bolivia: Sucre	Bosnia and Herzegovina: Sarajevo	Botswana: Gaborone
Brazil: Brasilia	Brunei: Bandar Seri Begawan	Bulgaria: Sofia
Burkina Faso: Ouagadougou	Burundi: Bujumbura	
C		
Cambodia: Phnom Penh	Cameroon: Yaoundé	Canada: Ottawa
Cape Verde: Praia	Central African Republic: Bangui	Chad: N'Djamena
Chile: Santiago	China: Beijing	Colombia: Bogotá
Côsta Rica: San José	Côte d'Ivoire: Yamoussoukro	Croatia: Zagreb
Cuba: Havana	Cyprus: Nicosia	Czech Republic: Prague
D		and an and an a
Democratic Republic of the Congo: Kinshasa	Denmark: Copenhagen	Djibouti: Djibouti
Dominica: Roseau	Dominican Republic: Santo Domingo	

E		
Ecuador: Quito	Egypt: Cairo	El Salvador: San Salvador
Equatorial Guinea: Malabo	Eritrea: Asmara	Estonia: Tallinn
Ethiopia: Addis Ababa		
F		
Federated States of Micronesia: Palikir	Fiji: Suva	Finland: Helsinki
France: Paris		
G		-
Gabon: Libreville	Gambia: Banjul	Georgia: Tbilisi
Germany: Berlin	Ghana: Accra	Greece: Athens
Grenada: Saint George's	Guatemala: Guatemala City	Guinea: Conakry
Guinea-Bissau: Bissau	Guyana: Georgetown	
Н		-
Haiti: Port-au-Prince	Honduras: Tegucigalpa	Hungary: Budapest
I		
Iceland: Reykjavik	India: New Delhi	Indonesia: Jakarta
Iran: Tehran	Iraq: Baghdad	Ireland: Dublin
Israel: Jerusalem	Italy: Rome	
J	14	
Jamaica: Kingston	Japan: Tokyo	Jordan: Amman
К		
Kazakhstan: Astana	Kenya: Nairobi	Kiribati: South Tarawa
Kuwait: Kuwait City	Kyrgyzstan: Bishkek	

L		
Laos: Vientiane	Latvia: Riga	Lebanon: Beirut
Lesotho: Maseru	Liberia: Monrovia	Libya: Tripoli
Liechtenstein: Vaduz	Lithuania: Vilnius	Luxembourg: Luxembourg City
M		
Macedonia: Skopje	Madagascar: Antananarivo	Malawi: Lilongwe
Malaysia: Kuala Lumpur	Maldives: Malé	Mali: Bamako
Malta: Valletta	Marshall Islands: Majuro	Mauritania: Nouakchott
Mauritius: Port Louis	Mexico: Mexico City	Moldova: Chisinău
Мопасо: Моласо	Mongolia: Ulaanbaatar	Montenegro: Podgorica
Morocco: Rabat	Mozambique: Maputo	Myanmar: Naypyidaw
N		
Namibia: Windhoek	Nauru: Yaren District	Nepal: Kathmandu
Netherlands: Amsterdam	New Zealand: Wellington	Nicaragua: Managua
Niger: Niamey	Nigeria: Abuja	North Korea: Pyongyang
Norway: Oslo		
0	a faither a line	
Oman: Muscat		
P		
Pakistan: Islamabad	Palau: Ngerulmud	Panama: Panama City
Papua New Guinea: Port Moresby	Paraguay: Asunción	
Peru: Lima	Philippines: Manila	Poland: Warsaw
Portugal: Lisbon		

Q		
Qatar: Doha		
R		10000
Republic of the Congo: Brazzaville	Romania: Bucharest	Russia: Moscow
Rwanda: Kigali		
S	and the second second	and the second
Saint Kitts and Nevis: Basseterre	Saint Lucia: Castries	Saint Vincent and the Grenadines: Kingstown
Samoa: Apia	San Marino: San Marino	São Tomé and Principe: São Tomé
Saudi Arabia: Riyadh	Senegal: Dakar	Serbia: Belgrade
Seychelles: Victoria	Sierra Leone: Freetown	Singapore: Singapore
Slovakia: Bratislava	Slovenia: Ljubljana	Solomon Islands: Honiara
Somalia: Mogadishu	South Africa: Bloemfontain, Cape Town and Pretoria	South Korea: Seoul
Spain: Madrid	Sri Lanka: Colombo and Sri Jayawardenepura Kotte	Sudan: Khartoum
Suriname: Paramaribo	Swaziland: Mbabane	Sweden: Stockholm
Switzerland: Bern	Syria: Damascus	
Т		
Taiwan: Taipei	Tajikistan: Dushanbe	Tanzania: Dar es Salaam and Dodoma
Thailand: Bangkok	Timor-Leste: Dili	Togo: Lomé
Tonga: Nuku'alofa	Trinidad and Tobago: Port-of-Spain	Tunisia: Tunis
Turkey: Ankara	Turkmenistan: Ashgabat	Tuvalu: Funafuti

U		
Uganda: Kampala	Ukraine: Kiev	United Arab Emirates: Abu Dhabi
United Kingdom: London	United States of America: Washington DC	Uruguay: Montevideo
Uzbekistan: Tashkent		
V		
Vanuatu: Port Vila	Vatican City: Vatican City	Venezuela: Caracas
Vietnam: Hanoi		
Y		
Yemen: Sana'a		
Z	Land Land Land	
Zambia: Lusaka	Zimbabwe: Harare	

#### General knowledge questions

- 1. Who was the legendary Benedictine monk who invented champagne?
- 2. Name the largest freshwater lake in the world?
- 3. Where would you find the Sea of Tranquility?
- 4. What is someone who shoes horses called?
- 5. What item of outer clothing was named after its Scottish inventor?
- 6. What type of weapon is a falchion?
- 7. Which word goes before vest, beans and quartet?
- 8. What is another word for lexicon?
- 9. Name the seventh planet from the sun.
- 10. Who invented the rabies vaccination?
- 11. Ringo Starr narrates which children's TV series?
- 12. The hardest substance on the Mohs scale of mineral hardness is diamond. What's the softest?
- 13. What martial arts name means 'gentle way'?
- 14. What digit does not exist in Roman numerals?
- 15. Camellia sinensis is an evergreen shrub better known as what?
- 16. Where did George II die?
- 17. Humans are 10,000 times more sexually active than what other animal?
- 18. Which animal has the collective noun of smack?
- 19. Citius Altius Fortius is the motto for what?
- 20. What animal produces its own suntan lotion?

toilet; 17. rabbit; 18. jellyfash; 19. the Olympics; 20. hippopotamus.

Answers: I. Dom Perignon; 2. Lake Superior; 3. the Moon; 4. farrier, also blacksmith; 5. mackintosh; 6. sword; 7. string; 8. dictionary; 9. Uranus; 10. Louis Pasteur; 11. Thomas the Tank Engure, 12. talc; 13. judo; 14. zero; 15. tea; 16. on the

# Questions about countries

- 1. Which is the only American state to begin with the letter 'p'?
- 2. Name the world's biggest island that's not Australia.
- 3. What is the world's longest river?
- 4. Name the world's largest ocean.
- 5. What is the diameter of Earth?
- 6. Where would you find the world's most ancient remnant forest?
- 7. Which four British cities have underground rail systems?
- 8. Name the famous Spanish capital of Catalonia?
- 9. Which city was once the imperial capital of Russia?
- 10. In which country is the port of Fray Bentos?

- 11. TAP is the national airline of which country?

- 14. Where was the first penal colony in Australia?

15. Speed skating started in which country?

# 13. Calico cloth was invented in which country?

# 12. In which country did the turnip originate?

10. Uruguay; 11. Portugal; 12. Greece; 13. India; 14. Sydney Cove; 7. Laverpool, Glasgow, Newcastle and London; 8. Barcelona; 9. St. Petersburg;

5. 12,750 kilometres (1922 miles); 6. the Damtree in Par North Queensland; Answers: 1. Pennsylvania; 2. Greenland; 3. the Amazon; 4. the Pacific;

15. Netherlands.

#### Questions about films

- 1. Name the actor who starred in 142 films including The Queet Man, The Searchers and Stage Coach.
- 2. Which actress has won the most Oreans?
- 3. Which actress has won the most Oscars?
- 4. Which actress said, Tasten your seatbelts, it's going to be a bumpy night' in All about Eve?
- 5. Name the director of the Lord of the Rings trilogy.
- 6. Who played Neo in The Matrix?
- 7. Name the actress whose career began at the age of three, and who went on to star in films such as Taxi Driver, Contact and The Silence of the Lambs?
- Bray Studios, near Windsor in Berkshire, was once a home to which famous brand of horror films?
   In which film did Humphrey Bogart say, 'We'll always
- have Paris?' 10. Who directed the film *Picnic at Hanging Rock*?
- 11. Which author wrote the screenplay to James Bond's You
- Only Lave Turk? 12. In which film adaptation of the novel does Jean Valjean
- appear: 13. James H. Pierce was the fourth and last silent film actor to play which famous character?
- 14. Which famous actor inspired the creation of Bugs Bunny? 15. What's the name of the 2015 reboot of the Max Max films?

Answers: 1. John Wayne; 2. Roundhay Garden Scene, made in 1888; 3. Katharine Hepburn: four Oscars and twelve nominations; 4. Bette Davis (as Margo Channing); 5. Peter Jackson; 6. Keanu Reeves; 7. Jodie Foster; 8. Hammer Horror; 9. Casablanca; 10. Peter Weir; 11. Roald Dahl; 12. Les Misérables; 13. Tarzan; 14. Clark Gable; 15. Fury Road.

## Questions about the garden

- 1. By what name is English landscape architect Lancelot Brown more usually known?
- 2. Name the world-famous gardens sited sixteen kilometres outside of London, close to the River Thames.
- 3. Which garden is one of the Seven Wonders of the Ancient World?
- 4. What colour is a Welsh poppy?
- 5. What colour is a Himalayan poppy?
- 6. What flower is the symbol of culture?
- 7. What tree can be English, American or Eurasian?
- 8. Which common flower's buds could also be used as capers?
- 9. Which kind of bulbs were once exchanged as a form of currency?
- 10. By which Latin name was Rosa gallica previously known?
- 11. 'Moons of the faithful' is the Chinese translation for which fruit?
- 12. What is the common name of Eucalyptus microtheca?
- 13. What plant has flowers but no leaves?
- 14. What vegetable gets its name from the word for milk?
- 15. Elizabeth I had anthophobia. What was she afraid of?

15. flowers, specifically roses.

Answers: 1. Capability Brown; 2. Kew Gardens; 3. the Hanging Gardens of Babylon; 4. yellow; 5. blue; 6. lotus; 7. elm; 8. nasturtium; 9. tulips; 10. Rosa mundi; 11. apricot; 12. coolibah tree; 13. cactus; 14. lettuce, old French/Latin;

### Questions about sport

- 1. What colour jersey is worn by the winners of each stage of the Tour de France?
- 2. Name the only heavyweight boxing champion to finish his career of forty-nine fights without ever having been defeated?
- 3. Which sport does Constantino Rocca play?
- 4. Name the country where you would find the Cresta Run.
- 5. How many times was the Men's Tennis Singles at Wimbledon won by Bjorn Borg?
- 6. In 2011, which country hosted a Formula 1 race for the first time?
- 7. Name the game played on a lawn called a crown green.
- 8. Which chess piece can only move diagonally?
- 9. Name the only footballer to have played for Liverpool, Everton, Manchester City and Manchester United.
- 10. In soccer, whose nickname was 'The Divine Ponytail'?
- 11. What tennis player's name meant 'tall trees by still water'?
- 12. What was Sir Don Bradman's batting average?
- 13. Which golfer has the most PGA golf tour wins?
- 14. What is the record for the highest attendance at an AFL/ VFL match?
- 15. Which famous Hawaiian is commonly regarded as the father of modern surfing?
- 16. In which sport are left-handed people banned from playing?
- 17. What is Usain Bolt's fastest time for the 100 metres?
- 18. Which team has the highest goal-scoring AFL/VFL game?
- 19. Who are Australia's most successful female and male Olympic athletes?
- 20. How long is a marathon?

Answers: 1. yellow; 2. Rocky Marciano; 3. golf; 4. Switzerland; 5. five; 6. India; 7. Iawn bowls; 8. bishop; 9. Peter Beardsley; 10. Robert Baggio; 11. Evonne Goolagong; 12. 99.94; 13. Sam Snead, eighty-two wins; 14. 121,696, Carlton v Collingwood VFL grand final 1970; 15. Duke Kahanamoku; 16. polo; 17. 9.58 seconds; 18. 37 goals, Geelong def. Melbourne, round 19,2011; 10. Dawn Fraser and Ian Thorpe; 20. 42.2 kilometres (26.2 miles).

# Questions about the arts

- 1. Name the three primary colours.
- 2. In needlework, what does UFO refer to?
- 3. Name the famous ballet Russian dancer who changed the face of modern ballet.
- 4. What is the painting La Gioconda more commonly known as?
- 5. What does the term 'piano' mean?
- 6. Name the Spanish artist and sculptor famous for co-founding the Cubist movement.
- 7. How many valves does a trumpet have?
- 8. Who painted How Sir Galahad, Sir Bors, and Sir Percival were fed with the Sang Grael; But Sir Percival's Sister Died Along the Way?
- 9. If you were painting with tempera, what would you be using to bind together colour pigments?
- 10. What is John Leach famous for making?
- 11. Who said, 'I like Beethoven, especially the poems'?
- 12. What arts movement was founded by Tristan Tzara?
- 13. Who was the first Australian to win a Grammy Award for Best Classical Vocal Solo?
- 14. John Cocteau was best known for writing which novel?
- 15. How big is Guernica?

Answers: 1. red, yellow and blue; 2. an unfinished object; 3. Rudolf Nureyev; 4. Mona Liza; 5. to be played sofily; 6. Pablo Picasso; 7. three; 8. Dante Gabriel Rossetti; 9. egg yolk; 10. pottery; 11. Ringo Starr; 12. Dadaism; 13. Dame Joan Sutherland in 1962; 14. Les Enjonts Terribler, 15. 3.5 × 7.8 metres.

### Questions about history

- 1. When was William Shakespeare born?
- 2. Who was Henry VIII's first wife?
- 3. On what date did Germany invade Poland?
- 4. Which famous battle between the British Royal Navy and the combined fleets of the French and Spanish took place on 21 October 1805?
- 5. What year was the United Nations founded?
- 6. What year did Margaret Thatcher become prime minister of the United Kingdom?
- 7. When did the Berlin Wall come down?
- 8. Who is regarded as the founder of Medicare and what year was it introduced?
- 9. When did the Eurostar train service between Britain and France start running?
- 10. When was the euro introduced as legal currency on the world market?
- 11. How many prime ministers has Australia had?
- 12. In what year was the Magna Carta signed?
- 13. On what date did the Commonwealth of Australian become established?
- 14. What was the spacecraft's name for the first manned Moon landing?
- 15. Australian bushranger Ned Kelly was of which national descent?
- 16. Who invented the first polio vaccine?
- 17. In which year was Nelson Mandela released from prison?
- 18. What date is France's Bastille Day?
- 19. Which planet was discovered by William Herschel in 1781?
- 20. How many US presidents have been assassinated and when?

Answers: I. 23 April 1564; 2. Catherine of Aragon; 3.1 September 1939; 4. The Battle of Trafalgar; 5. 1945; 6. 1979; 7. 9 November 1989; 8. Gough Whidam, 1984; 9. 14 November 1994; 10. 1 January 1999; 11. Twency-eight; 12. 1215; 13. 1 January 1901; 14. Apollo 11; 15. Irish; 16. Jonas Salk, 1952; 17. 1990; 18. 14 July; 19. Uranus; 20. Four: Abraham Lincoln, 1865; James A. 17. 1990; 18. 14 July; 19. Uranus; 20. Four: Abraham Lincoln, 1865; James A.

# Questions about books

- 1. What is the oldest surviving printed book?
- 2. In publishing, what does POD mean?
- 3. Who were Agatha Christie's two most famous sleuths?
- 4. Which Shakespeare play features Shylock?
- 5. Who wrote the novel Death in Venice?
- 6. Who wrote Where the Wild Things Are?
- 7. What is an e-book?
- 8. How tall would a double elephant folio book be?
- 9. Whose autobiography is My Place?
- 10. How old is the world's oldest dictionary?
- 11. Who chronicled the adventures of a famous fivesome?
- 12. Which travel writer comes from Des Moines, Iowa?
- 13. Which author had the middle names Ronald Reuel?
- 14. Which famous writer said, 'There is nothing to writing. All you do is sit down at a typewriter and bleed'?
- 15. Who is the Head of Hogwarts?
- 16. Which Nobel Prize-winning author wrote the book Dr Zhivago?
- 17. What is the second book of the Old Testament?
- 18. What was Dick Francis's profession before he took up writing?
- 19. Who created the Mary Poppins books?
- 20. What is the name of Charles Dickens's last book, left unfinished?

Answers: I. Diamond Suira, dated to AD 868; 2. print on dermand; 3. Hercule Poirot and Miss Marple; 4. The Merchant of Venice, 5. Thomas Mann;
6. Maurice Sendak; 7. A book available in a digital (electronic) format;
8. 50 inches (127 centimetres); 9. Sally Morgan; 10. cuneiform tablets dated to 2300 BC; 11. Enid Blyton; 12. Bill Bryson; 13. J. R. R. Tolkien; 14. Ernest Meringway; 15. Dumbledore; 16. Boris Pasternak; 17. Exodus; 18. jockey; Hermingway; 15. Dumbledore; 16. Boris Pasternak; 17. Exodus; 18. jockey; 19. P. L. Travers; 20. The Mystery of Edum Drood.

#### **Questions** about TV

- 1. In Thunderbirds, what was Lady Penelope's chauffeur called?
- 2. What was Skippy?
- 3. Name the BBC series about a shipping line set in Liverpool during the late 1800s.
- 4. In the TV series *Dad's Army*, what was Captain Mainwaring's first name?
- 5. Who was the original inventor of TV?
- 6. Phyllis Nan Sortain Pechey was as famous for her flamboyant character as for her cookery books and TV show from the late 1960s to the mid 1970s. By what name was she more usually known?
- 7. Which popular BBC series about old collectibles began in 1977, presented by Bruce Parker and Arthur Negus, and is still running to this day?
- 8. Which BBC music program was broadcast weekly between 1964 and 2006?
- 9. What was Barney and Betty's son's name in The Flintstones?
- 10. Which Australian actor was memorably killed off in season 4 of Game of Thrones?
- 11. In what year were the first Logie Awards presented?
- 12. Which British actor was the star of the HBO series Deadwood?
- 13. The car in the *Knight Rider* series was called KITT. What does this acronym stand for?
- 14. In what year did Neighbours start screening in Australia?
- 15. What's the name of the cult Australian TV series featuring a dog that went on to be remade in the US?

Answers: 1. Parker, 2. 1960s TV series starring Skippy the kangaroo; 3. The Oredin Line, 4. George, 5. Bostonian George Carey in 1876; Scotsman John Logie Baird is often cited but his ideas weren't until the 1920s; 6. Fanny Cradock; 7. Ansiques Roadshoue, 8. Top of the Pope, 9. Bam Bam; 10. Noah Taylor; 11. 1959; 12. Ian McShane; 13. Knight Industries Two Thousand; 14. 1985; 15. Wighed

# Questions about food and drink

- 1. If you had Lafite-Rothschild on your dinner table, what would it be?
- 2. What is sushi traditionally wrapped in?
- 3. May Queen, Wisley Crab, Foxwhelps and Lane's Prince Albert are all species of what?
- 4. What is another name for allspice?
- 5. What colour is absinthe?
- 6. What flavour is Cointreau?
- 7. If you were to cut a hare into pieces, marinate it in wine and juniper berries then stew this slowly in a sealed dish, what would this recipe be called?
- 8. True or false? Fried tarantulas, eggs boiled just before they're due to hatch and puffin hearts eaten raw when still warm are all traditional foods.
- 9. How many crocus flowers does it take to make 500 grams of saffron?
- 10. What food is found by sniffing pigs or dogs?
- 11. There are more than 1500 varieties of what food?
- 12. In ancient Egypt what food was reserved for the Pharaohs?
- 13. What type of fish is used in making Worcestershire sauce?
- 14. Which dessert is also known as 'Tuscan trifle'?
- 15. Cavendish, orinoco and lady finger are all varieties of which fruit?
- 16. What is ceviche?
- 17. What is a coulis?
- 18. What is the national dish of Scotland?
- 19. In Bavaria what is defined as a staple food?
- 20. Lycopersicum esculentum is what common food?

#### 19. beer; 20. tomato.

Answers: I. wine; 2. nori—seaweed; 3. apple; 4. pimento; 5. green; 6. orange; 7. jugged hare; 8. true; 9. up to 75,000; 10. truffles; 11. rice; 12. mushrooms; 13. anchovies; 14. tiramisu; 15. banana; 16. South American dish of marinated 13. anchovies; 14. tiranisu; 15. vergetable purée, used as a sauce; 18. haggis; raw fish or seafood; 17. fruit or vegetable purée, used as a sauce; 18. haggis;

#### Quotes

- 1. 'The roots of education are bitter, but the fruit is sweet.' Aristotle
- 2. 'Whatever the mind of man can conceive and believe, it can achieve.' Napoleon Hill
- 3. 'Strive not to be a success, but rather to be of value.' Albert Einstein
- 4. 'Two roads diverged in a wood, and I—I took the one less travelled by, And that has made all the difference.' Robert Frost
- 5. 'I attribute my success to this: I never gave or took any excuse.' Florence Nightingale
- 6. 'What you seek is seeking you.' Rumi
- 7. 'I've missed more than 9000 shots in my career. I've lost almost 300 games. Twenty-six times I've been trusted to take the game-winning shot and missed. I've failed over and over and over again in my life. And that is why I succeed.' Michael Jordan
- 8. 'The most difficult thing is the decision to act, the rest is merely tenacity.' Amelia Earhart
- 9. 'Definiteness of purpose is the starting point of all achievement.'W. Clement Stone
- 'Take care of your body. It's the only place you have to live'. Jim Rohn
- 'Life is what happens to you while you're busy making other plans.' John Lennon
- 12. 'The mind is everything. What you think you become.' Buddha
- 13. 'Twenty years from now you will be more disappointed by the things that you didn't do than by the ones you did do, so throw off the bowlines, sail away from safe harbour, catch the trade winds in your sails. Explore, Dream, Discover.' Mark Twain
- 14. 'The most common way people give up their power is by thinking they don't have any.' Alice Walker
- 15. 'The best time to plant a tree was twenty years ago. The second best time is now.' Chinese proverb
- 16. 'An unexamined life is not worth living.' Socrates

- 17. 'Eighty per cent of success is showing up.' Woody Allen
- 18. 'Every child is an artist. The problem is how to remain an artist once he grows up.' Pablo Picasso
- Your time is limited, so don't waste it living someone else's life.' Steve Jobs
- 20. 'I've learned that people will forget what you said, people will forget what you did, but people will never forget how you made them feel.' Maya Angelou
- 21. 'You can never cross the ocean until you have the courage to lose sight of the shore.' Christopher Columbus
- 22. 'Whether you think you can or you think you can't, you're right.' Henry Ford
- 23. 'Whatever you can do, or dream you can, begin it. Boldness has genius, power and magic in it.' Johann Wolfgang von Goethe
- 24. 'The best revenge is massive success.' Frank Sinatra
- 25. 'Life shrinks or expands in proportion to one's courage.' Anaïs Nin

# Sports statistics

## The Ashes

Nation	Series	Won	Lost	Drawn
Australia	68	32	31	5
England	68	31	32	5

The Ashes	Season	Winner	Margin
England in Australia	1882–83	England	2–1 (3)
Australia in England	1884	England	10 (3)
England in Australia	188485	England	3-2 (5)
Australia in England	1886	England	30 (3)
England in Australia	1886-87	England	20 (2)
England in Australia	1887–88	England	10 (1)
Australia in England	1888	England	2–1 (3)
Australia in England	1890	England	20 (2)
England in Australia	1891–92	Australia	2–1 (3)
Australia in England	1893	England	10 (3)
England in Australia	1894–95	England	3–2 (5)
Australia in England	1896	England	2–1 (3)
England in Australia	1897–98	Australia	4-1 (5)
Australia in England	1899	Australia	1-0 (5)
England in Australia	1901-02	Australia	4-1 (5)
Australia in England	1902	Australia	2—1 (5)
England in Australia	1903–04	England	32 (5)
Australia in England	1905	England	2-0 (5)
England in Australia	1907–08	Australia	4–1 (5)

The Ashes	Season	Winner	Margin
Australia in England	1909	Australia	2-1 (5)
England in Australia	1911–12	England	4-1 (5)
Australia in England	1912	England	1-0 (3)
England in Australia	1920–21	Australia	50 (5)
Australia in England	1921	Australia	30 (5)
England in Australia	192425	Australia	41 (5)
Australia in England	1926	England	10 (5)
England in Australia	1928-29	England	41 (5)
Australia in England	1930	Australia	21 (5)
England in Australia	193233	England	4–1 (5)
Australia in England	1934	Australia	2–1 (5)
England in Australia	1936–37	Australia	3-2 (5)
Australia in England	1938	drawn	11 (4)
England in Australia	1946-47	Australia	30 (5)
Australia in England	1948	Australia	4-0 (5)
England in Australia	1950-51	Australia	4-1 (5)
Australia in England	1953	England	1-0 (5)
England in Australia	1954–55	England	3-1 (5)
Australia in England	1956	England	2–1 (5)
England in Australia	1958–59	Australia	4-0 (5)
Australia in England	1961	Australia	2-1 (5)
England in Australia	1962–63	drawn	11 (5)
Australia in England	1964	Australia	10 (5)
England in Australia	1965-66	drawn	11 (5)
Australia in England	1968	drawn	1–1 (5)

The Ashes	Season	Winner	Margin
England in Australia	1970-71	England	2-0 (7)
Australia in England	1972	drawn	2–2 (5)
England in Australia	1974–75	Australia	41 (6)
Australia in England	1975	Australia	1-0 (4)
Australia in England	1977	England	30 (5)
England in Australia	1978–79	England	5–1 (6)
Australia in England	1981	England	3–1 (6)
England in Australia	1982-83	Australia	2–1 (5)
Australia in England	1985	England	3-1 (6)
England in Australia	1986-87	England	2–1 (5)
Australia in England	1989	Australia	40 (6)
England in Australia	1990-91	Australia	30 (5)
Australia in England	1993	Australia	4–1 (6)
England in Australia	1994–95	Australia	3–1 (5)
Australia in England	1997	Australia	3-2 (6)
England in Australia	1998-99	Australia	3–1 (5)
Australia in England	2001	Australia	4–1 (5)
England in Australia	2002-03	Australia	4–1 (5)
Australia in England	2005	England	2–1 (5)
England in Australia	2006-07	Australia	50 (5)
Australia in England	2009	England	2–1 (5)
England in Australia	2010-11	England	3–1 (5)
Australia in England	2013	England	30 (5)
England in Australia	2013-14	Australia	50 (5)

Source: http://stats.espncricinfo.com/ci/engine/records/team/series\_results. html?id=1;type=trophy.

# AFL

Round 23, 2014

Collingwood	2.3	4.6	5.8	8.8	56	
lawthorn	1.4	8.8	12.9	18.13	121	
Hawthorn won by	65 points.					-
Saturday 30 Augu	st 2014, 1:45pn	n; Venue	: MCG, A	ttendan	ce: 56,66	3
Carlton	6.3	7.4	11.4	14.6	90	
Essendon	1.3	9.6	11.11	13.12	90	
Match drawn.						
	ust 2014, 1:10pr	n (3:10p	m EST): \	/enue: S	ubiaco, A	ttendance:
	ust 2014, 1:10pr 3.3			/enue: S 16.9	ubiaco, A 105	ttendance:
38,209		7.5				ttendance:
38,209 Fremantle	3.3 3.3	7.5	13.8	16.9	105	ttendance:
38,209 Fremantle Port Adelaide	3.3 3.3 y 8 points.	7.5 7.6	13.8 9.10	16.9 14.13	105 97	
38,209 Fremantle Port Adelaide Fremantle won b	3.3 3.3 y 8 points.	7.5 7.6	13.8 9.10	16.9 14.13	105 97 alia, Atte	ndance: 31,227
38,209 Fremantle Port Adelaide Fremantle won b Saturday 30 Aug	3.3 3.3 y 8 points.	7.5 7.6 m: Venu	13.8 9.10 e: Stadiu	16.9 14.13 m Austr 7.6	105 97 alia, Atte 9.11	ndance: 31,227 65
38,209 Fremantle Port Adelaide Fremantle won b Saturday 30 Aug Sydney Swans	3.3 3.3 y 8 points. ust 2014, 4:40p	7.5 7.6 m: Venu 2.1	13.8 9.10 e: Stadiu 4.3	16.9 14.13 m Austr 7.6	105 97 alia, Atte 9.11	ndance: 31,227 65
38,209 Fremantle Port Adelaide Fremantle won b Saturday 30 Aug Sydney Swans Richmond	3.3 3.3 y 8 points. ust 2014, 4:40p y 3 points.	7.5 7.6 m: Venu 2.1 5.3	13.8 9.10 e: Stadiu 4.3 6.4	16.9 14.13 m Austra 7.6 8.5	105 97 alia, Atte 9.11 10.8	ndance: 31,227 65 68
38,209 Fremantle Port Adelaide Fremantle won b Saturday 30 Aug Sydney Swans Richmond Richmond won b	3.3 3.3 y 8 points. ust 2014, 4:40p y 3 points.	7.5 7.6 m: Venu 2.1 5.3	13.8 9.10 e: Stadiu 4.3 6.4 ne: Kardir	16.9 14.13 m Austr 7.6 8.5	105 97 alia, Atte 9.11 10.8 Attendan	ndance: 31,227 65 68

Saturday 30 August 201	4, 7:40pn	n: Venue	: Docklar	nds, Atter	ndance: 17,17	4
North Melbourne	4.3	8.5	1 <b>3.9</b>	19.9	123	
Melbourne	4.3	8.5	9.7	14.9	93	
North Melbourne won t	oy 30 poin	ts.				
Sunday 31 August 2014	, 1:10pm:	Venue:	Carrara,	Attendan	ce: 11,840	
Gold Coast	6.3	9.6	11.8	15. <b>9</b>	99	
West Coast Eagles	6.2	9.8	20.10	23.13	151	
West Coast won by 52	points.					
Sunday 31 August 2014 44,969	l, 2:50pm	(3:20pm	i EST): Ve	enue: Ade	laide Oval, At	ttendance:
Adelaide	4.2	11.5	15.5	22.9	141	
St Kilda	2.2	3.3	8.7	9.8	62	
Adelaide won by 79 po	ints.					
Sunday 31 August 2014	1, 4:40pm	: Venue:	Docklan	ds, Attend	dance: 14,725	i
Western Bulldogs	2.4	5. <b>8</b>	11.14	15.19	109	
GWS Giants	4.0	10. <b>4</b>	12.6	18.7	115	
Greater Western Sydne	ey won by	6 point:	S.			

# Narrative illustration

Rather than always using mind maps, try and draw some pictures freehand to visually narrate the following article.

# Skilled incompetence

#### Chris Argyris

'Managers who are skilled communicators may also be good at covering up real problems.'

The ability to get along with others is always an asset, right? Wrong. By adeptly avoiding conflict with co-workers, some executives eventually wreak organisational havoc. And it's their very adeptness that's the problem. The explanation for this lies in what I call skilled incompetence, whereby managers use practised routine behaviour (skill) to produce what they do not intend (incompetence). We can see this happen when managers talk to each other in ways that are seemingly candid and straightforward. What we don't see so clearly is how managers' skills can become institutionalised and generate disastrous results for their organisations. Consider this familiar situation:

The entrepreneur-CEO of a fast-growing medium-sized company brought together his bright, dedicated, hardworking top managers to devise a new strategic plan. The company had grown at about 45 per cent per year, but fearing that it was heading into deep administrative trouble, the CEO had started to rethink his strategy. He wanted to restructure his organisation along more rational, less ad hoc, lines. As he saw it, the company was split between the sales-oriented people who sell off-the-shelf products and the people producing custom services, who are focused towards professionals. And each group was suspicious of the other. He wanted both groups to decide what kind of company it was going to run.

His immediate subordinates agreed that they must develop a vision and make some strategic decisions. They held several long meetings to do this. Although the meetings were pleasant enough and no one seemed to be making life difficult for anyone else, they concluded with no agreements or decisions. 'We end up compiling lists of issues but not deciding,' said one vice president. Another added, 'And it gets pretty discouraging when this happens every time we meet.'

A third worried aloud, 'If you think we are discouraged, how do you think the people below us feel who watch us repeatedly fail?' This is a group of executives who are at the top, who respect each other, who are highly committed, and who agree that developing a vision and strategy is critical. Yet whenever they meet they fail to create the vision and the strategy they desire. What is going on here? Are the managers really so incompetent? If so, why?

#### 392 words

# Guitar scales tablature

Practise some scales on the guitar.

### A major scale

e	
B	
G	467
D 46	7
A 457	
B 57	

e 54	!
B 64	
G 7	64
ם  ם	764]
A  A	
E	75

#### A blues scale pattern

e	58)
в	58
G	
מ	57
	-67
E 58	
e 85	
в 8-	-5
	875
A	765

A major pentatonic scale pattern 2
e 57
B 57{
G
D
A 47
E 57

e '	75			
B	7	5		
G		64		
ם			74	
A			74	
E				75

#### A minor pentatonic scale pattern

e 5-	8
B 5-8	
G 57	
ם 57ום	
A 57	
E 58	

e 85	·/
B 85	
G 75-	
ם	75
A	
E	

#### A harmonic minor scale

e	
B	
G	
D	
A	878
	578875

## HOW TO LEARN (ALMOST) ANYTHING IN 48 HOURS

## Learn to play a song on guitar using tablature

This is the introduction to Metallica's song 'Nothing Else Matters'.

Tuning: Eb Ab Db Gb Bb Eb

#### Intro

6/8 time

또b
Bb00 0 0 0
Gb00- 0- 0- 0- 0- 0- 0-
Db
Ab
Kp-0 -0 -0 -0 -0
Eb-77^0 787^8\57-5-/0
Bb0000000-
GbQ
Db
Ab
Bb-0 -0
Eb00
Bb-555
Gb55
Db
Ab-002 -002
٤٥
호b-0
Bb-57^0-5^0-
@-555
Db
Ab-33 -5
Rb

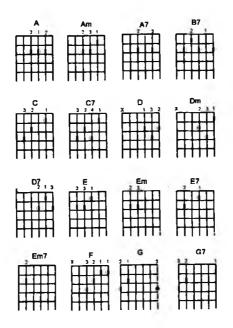
#### PUT YOUR MEMORY TO WORK

۳۵12 0 0
Bb120 0 0
Gb120-¦0- 0- 0- 0- 0- 0-
Db
Ab
ED-0 -0 -0 -0
Eb
Bb88 5- 8
Gb5- 9 5- 9
Db99 75 99
Ab7
Eb-0 -0 -0
۳۵     ۲   5 3
Bb75- 58 75
Gb75- 5 75
Db75
Ab-53 7 -53
۳۵۱-۲۰۰۰۱
Eb3
Bb35-4 0(-0) 0{
Gb0-(0) 0-(0) 0-(0)
Db
Ab2 (2)
Eb-30-) +0+

.

### Memorise guitar chords

Although we didn't learn chords earlier, try and memorise the placement of fingers on the strings here to ramp things up a bit.



#### PUT YOUR MEMORY TO WORK

#### Passwords and numbers

Memorise these passwords:

9KSYz6sT	cGVFfMru	cDQw84j8
ZB9FJreC	eGWEGxDu	TLeQUhcw
HNNfRrx9	daLqTrvx	eKxpfWDS
n8c4MSSP	fHNpZqg8	fPp2dZVr
agODxace	uwjapjuK	2PdTVMtB
dMLxyPvq	WtKP8umQ	ectRn8YY
JtbKBjkY	vdXEsTNG	DdLPeuh2
WVGuU76A	q9C5ygWm	VHHqUWfz

Memorise these PINs

7	5	0	4	5	1	6	2	
3	0	9	9	0	5	7	8	
4	0	4	3	2	2	7	2	
8	6	0	9	3	4	1	9	
7	3	9	3	5	5	5	8	
0	7	4	7	2	8	0	2	

Memorise these credit card details:

06871698916988	6319340759660136
Expiry date: 7/20	Expiry date: 1/17
Code: 117	Code: 973
PIN: 0442	PIN: 6412

4913732066730948 Expiry date: 12/19 Code: 481 PIN: 9814 6519494067666435 Expiry date: 4/16 Code: 860 PIN: 8876

#### HOW TO LEARN (ALMOST) ANYTHING IN 48 HOURS

 9916793426815443
 0988320270915367

 Expiry date: 1/11
 Expiry date: 4/23

 Code: 211
 Code: 105

 PIN: 4287
 PIN: 6297

 1705946746384619
 4555885617170456

 Expiry date: 9/16
 Expiry date: 11/14

 Expiry date: 9/16
 Expiry date: 1/7

 Code: 307
 Code: 200

 PIN: 5455
 PIN: 3987

Memorise these telephone numbers:

Ph: 0488 910 238

1

Shane Charles	Sandy Beach
Ph: 0421 766 760	Ph: (07) 8662 5627
Plumbing Corporation	Bobby Becker
Ph: (02) 9878 1123	Ph: 0444 980 016
ACE Window cleaners	Hairdresser
Ph: (03) 7781 1936	Ph: (03) 9891 1652
Vijay Varma	Liu Xiu Lang

186

Ph: 0467 877 563

#### Challenges

Now that your memory toolbox of techniques is in good shape, here are a list of challenges for you to consider:

- Mind map a recent issue of a magazine such as Australian Women's Weekly, Zoo, Men's Health or Frankie.
- Memorise twenty decks of playing cards.
- Meet twenty people and remember their names.
- Read a 300-page book in three hours.
- Memorise fifty telephone numbers from your contact list.
- Memorise and present a twenty-minute speech without any notes.
- Planning a trip? Learn 1500 phrases from a language of your choice.
- Memorise the winners of the Melbourne Cup.
- Teach yourself to learn another instrument—ukulele or a wind instrument?—in less than forty-eight hours using memory and learning principles from this book.
- Join me as a mental athlete in the World Memory Championships.

# KEY POINTS

- Make sure you understand the key memory concepts and techniques *before* attempting the exercises.
- Complete these exercises with a friend to make it more fun.
- Try thinking of other applications for memory now that you're familiar with the techniques.
- Have a go and don't give up too easily. What may seem difficult may in fact not be once you get started.



## SOURCES

### General brain training

This is such a growing area with new websites popping up all the time. To start, though, take a look at these sites for memory training:

For memory lessons, community forums and brain training software try: artofmemory.com.

For those of you who really want to ramp things up, this website was designed by another memory athlete: memorise.org.

### Learning tools

With a particular focus on career try: www.mindtools.com.

Two other well-known sites in this space are: www.memrise. com and www.khanacademy.org.

### World Memory Championships

See record-breaking memory champion Simon Reinhard in action: www.youtube.com/watch?v=sbinQ6GdOVk.

For more information on the World Memory Championships go to: www.worldmemorychampionships.com; for World Memory Championship statistics go to: www.world-memorystatistics.com.

## Mind mapping

For more information on mind mapping, go to the founder's website: thinkbuzan.com, or xMind offers its own mind mapping software: xmind.net.

### Speaking to an audience

Take a look at some of these videos online to see what's possible using narrative illustration:

Illustrator Gavin Blake visually represents Rachel Botsman's book *The Rise of Collaborative Consumption*: www.youtube.com/ watch?v=NrA1QjYKGLY.

For those of you really keen to learn more, Gavin Blake's website is: feverpicture.com.au.

Shape Your Thinking: Brandy Agerbeck at TEDxWindy City, www.youtube.com/watch?v=6bCHq1OvGR4.

www.slideshare.net/DanielaMolnar/narrative-image-thehow-and-why-of-visual-storytelling.

## Specific sources as used in the book

Study techniques Shapes: tutorial.math.lamar.edu/cheat\_table.aspx, www.mathsisfun.com/area.html; www.mathsisfun.com/ triangle.html.

Trigonometry: tutorial.math.lamar.edu/pdf/Trig\_Cheat\_ Sheet.pdf.

#### SOURCES

Essay writing: Language and Learning Online: monash.edu/ lls/llonline/; essay writing example: www.monash.edu.au/ lls/llonline/writing/general/essay/sample-essay/index.xml.

#### Learning languages

A great resource for phrases can be found at wikitravel. org/en/Main\_Page. Just type in the language and then 'phrasebook': for example, 'Hungarian phrasebook'.

Aboriginal languages website: users.elite.net/runner/ jennifers/AustralianAboriginalGreetings.htm.

The Mandarin phrases on page 104 come from Dig Mandarin. For a more comprehensive list, go to: www.digmandarin.com/120-daily-used-short-sentences.html.

#### Learning music

Los Angeles Times article: articles.latimes.com/2010/ mar/01/health/la-he-0301-brain-music-20100301; also mentioned in: www.hoffmanacademy.com/blog/ best-age-to-begin-piano-lessons/.

There are so many sites online with a focus on music, including instructional videos, and some will be better or more useful to you than others. Do search to find what suits you best, but these may be a good place to start:

- Virtual Piano: virtualpiano.net.
- GuitarMasterClass: www.guitarmasterclass.net.
- Guitar tablature: www.ultimate-guitar.com; www.guitaretab.com; www.guitartabs.cc.

#### General knowledge

There are so many online sites with their own brain teasers and quiz questions. One that's worth checking out is www. knowquiz.com/doc/10000\_questions.pdf.

## ACKNOWLEDGEMENTS

I NEVER THOUGHT I'd write a book, let alone two! My hope is that this one also helps people and makes their lives that bit easier. Thank you to my amazing parents and family who have supported me and given me strength ever since I was a child. They have been my greatest inspiration. I thank my dear friends and colleagues that have supported me along my journey. Thank you to Nolan Bushnell for helping me send my message of learning to thousands of people around the world. To my awesome contributors, you guys are amazing individuals doing extraordinary things. Keep at it! To my readers, I appreciate you taking your valuable time to acquire knowledge and better yourself. You're also an inspiration for me to keep doing what I do. And finally thanks to my wife and our three beautiful kids. Love you all. Peace.

\*

## **ABOUT THE CONTRIBUTORS**

**Daniel Kilov** is a memory athlete. He was the silver medallist at the 2011 and 2012 Australian Memory Championships. He also broke the Australian record for the abstract images event, having memorised 115 abstract shapes in sequence. Since then, Daniel has become a sought-after speaker and educator, described by the media as one of 'the nation's finest thinkers and communicators'. He was a speaker at the 2011 Australian Mensa Conference and at two TED conferences in 2012. In 2014 he gave another TED talk and spoke at the Mind and Its Potential conference. Daniel believes that we are all mental athletes and that in today's competitive world we all need to remember more, and be more creative, innovative and focused.

Julien Leyre is a French-Australian writer, educator and social entrepreneur. In 2011, he founded the Marco Polo Project, a non-profit organisation that explores new models to help people understand China and develop cross-cultural empathy by celebrating literature and language. He's currently completing a PhD at Monash University, mapping the digital ecosystem of Chinese language learning and his website is: marcopoloproject.org.

## JAICO PUBLISHING HOUSE

Elevate Your Life. Transform Your World.

ESTABLISHED IN 1946, Jaico Publishing House is home to world-transforming authors such as Sri Sri Paramahansa Yogananda, Osho, The Dalai Lama, Sri Sri Ravi Shankar, Sadhguru, Robin Sharma, Deepak Chopra, Jack Canfield, Eknath Easwaran, Devdutt Pattanaik, Khushwant Singh, John Maxwell, Brian Tracy and Stephen Hawking.

Our late founder Mr. Jaman Shah first established Jaico as a book distribution company. Sensing that independence was around the corner, he aptly named his company Jaico ('Jai' means victory in Hindi). In order to service the significant demand for affordable books in a developing nation, Mr. Shah initiated Jaico's own publications. Jaico was India's first publisher of paperback books in the English language.

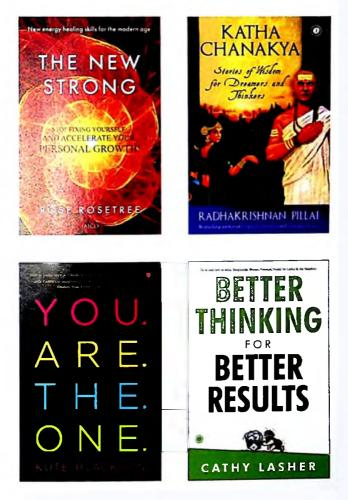
While self-help, religion and philosophy, mind/body/spirit, and business titles form the cornerstone of our non-fiction list, we publish an exciting range of travel, current affairs, biography, and popular science books as well. Our renewed focus on popular fiction is evident in our new titles by a host of fresh young talent from India and abroad. Jaico's recently established Translations Division translates selected English content into nine regional languages.

Jaico's Higher Education Division (HED) is recognized for its student-friendly textbooks in Business Management and Engineering which are in use countrywide.

In addition to being a publisher and distributor of its own titles, Jaico is a major national distributor of books of leading international and Indian publishers. With its headquarters in Mumbai, Jaico has branches and sales offices in Ahmedabad, Bangalore, Bhopal, Bhubaneswar, Chennai, Delhi, Hyderabad, Kolkata and Lucknow.



**SINCE 1946** 



For more information visit www.jaicobooks.com

Time is one of the most precious things we possess. We only have it once, it is not renewable and we could all use it better.

How to Learn Almost Anything in 48 Hours reveals the secret to learning new skills with the help of quick and easy memory strategies, including mind mapping, visualization techniques and mnemonic devices.

From studying efficiently for exams to picking up a new language, from memorizing a speech to mastering a musical instrument, author Tansel Ali shows you how to rapidly become proficient in everything you would like to.

Packed with practical exercises for honing your memory and training your brain to learn well and learn fast, this is your one-stop guide to a sharp mind and vast knowledge.

Tansel Ali is a three-time Australian Memory Champion. He shot to worldwide fame for memorizing two Yellow Pages phonebooks, which included more than 2,300 business names and 20,000 digits, in only 24 days. He was the celebrity memory coach for television personality and former CEO of Leo Burnett, Todd Sampson, in the award-winning TV documentary, Redesign My Brain. Tansel lives in Melbourne, Australia.



